

# **Contents**

265	Overview
266	Liquor Distribution and Licensing and Compliance
267	State Comparison
269	Legislative History
271	Sales of Distilled Spirits
272	Overview of Alcoholic Beverage Licenses
276	Alcoholic Beverage License Types
285	Alcoholic Beverage Taxes



# **Overview**

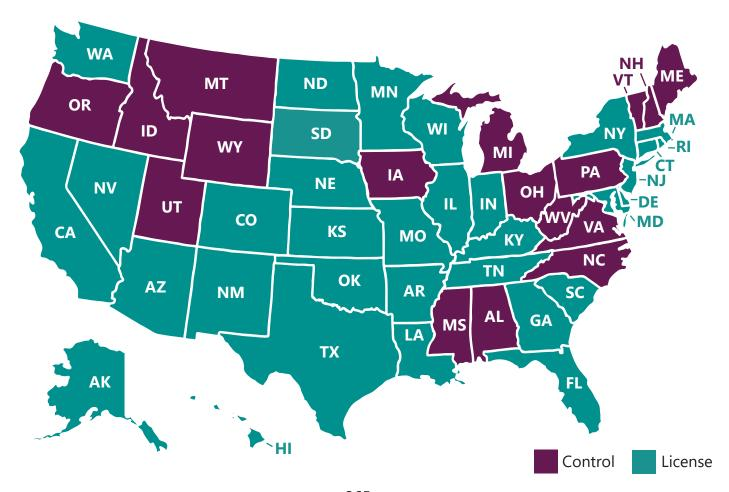
The Department of Revenue's Alcoholic Beverage Control Division administers Montana's Alcoholic Beverage Code (Title 16, Chapters 1 through 4 and 6, MCA). This division licenses and regulates all alcoholic beverage operations in the state. In addition, the Alcoholic Beverage Control Division serves as the only wholesaler of distilled spirits in the state.

At the end of Prohibition in 1933, each state chose how to regulate the sale of alcoholic beverages. Two general administrative systems arose from these choices: license states and control states. A license state regulates private businesses that are licensed to sell alcoholic beverages. In control states, a state agency acts as the sole wholesaler, and in some states, as the sole retailer for some or all alcoholic beverages. Control states also license and regulate many parts of the supply chain that are operated privately. Montana is a control state.

Control states serve as wholesalers to try to constrain the consumption of alcoholic beverages rather than encourage or promote it. The details vary from state to state. In some control states, the state also acts as the wholesaler for beer and wine. In other control states, the state also operates retail stores.

For Montana, the state is the only wholesaler for distilled spirits and fortified wine, but private companies are the wholesalers for beer and table wine.

There are 16 other control states: Alabama, Idaho, Iowa, Maine, Michigan, Mississippi, New Hampshire, North Carolina, Ohio, Oregon, Pennsylvania, Utah, Vermont, Virginia, West Virginia, and Wyoming. Several counties in Alaska, Maryland, and Minnesota also operate as control jurisdictions.



# Liquor Distribution and Licensing and Compliance

Because the Alcoholic Beverage Control Division has two very different responsibilities, it is split into two bureaus: Liquor Distribution and Licensing and Compliance.

The Liquor Distribution Bureau is responsible for managing the entire wholesale process for distilled spirits and fortified wine. This includes:

- operating the state liquor warehouse by ordering, maintaining, and managing liquor warehouse inventories
- establishing and posting statutorily defined prices for all approved liquor products distributed through the warehouse
- establishing and maintaining agency contracts, and supplying products to the 95 agency liquor stores

The Licensing and Compliance Bureau is responsible for administering alcoholic beverage licensing laws to protect the welfare and safety of the public. This division oversees and enforces compliance with the state's alcoholic beverage laws. This includes:

- licensing all individuals and entities manufacturing, importing, distributing, or retailing alcoholic beverages in Montana
- verifying the suitability of alcoholic beverage license applicants and premises to ensure they meet the relevant qualifications
- monitoring licensee premises activities to ensure compliance with state laws
- managing violations, revocations, and other regulatory proceedings

Because Montana alcoholic beverage laws are complex, this section of the Biennial Report provides a general overview of alcoholic beverage laws in Montana as well as information on revenue collections. Additional information can be found in the annual report on the liquor enterprise fund and in publications explaining each of the types of types of alcoholic beverage licenses. These are available on the department's website, MTRevenue.gov.

# **State Comparison**

The table below and on the next page compares taxes on wine and beer in the 50 states and the District of Columbia. The first two columns show per-gallon taxes on wine. Many states apply a higher tax rate to wines with added alcohol or that have alcohol content over a threshold, so table wine and fortified wine are shown separately. The third column shows per-gallon taxes on beer.

Most states apply state and local sales taxes to wine and beer, and some have special sales taxes on alcoholic beverages. The fourth and fifth columns show the average sales tax rates applied to wine and beer.

In some states, there are local taxes that only apply in certain parts of the state. Some states have additional taxes that apply in specific circumstances, such as an additional sales tax for on-premises consumption or wholesale. The sixth column of the state comparison table indicates states where one or more additional taxes may apply. In general, because Montana does not levy a sales tax, we tend to have relatively lower tax rates on beer and wine compared to other states. These states are identified with an asterisk (\*).

In the control states, state revenue from sales of distilled spirits comes from a combination of taxes and markups included in the wholesale price charged by the state. These control states are also the sole wholesalers for table wine in three states and for fortified wine in eight states. For these reasons, it has not been possible to make a comparison between states. These states are identified with a double asterisk (\*\*).

#### State and Local Taxes on Beer and Wine

	Per-gallon taxes			Sales Tax Rate		Other Possible Additions
State	table wine	fortified wine	beer	wine	beer	
Alabama	\$1.96	\$9.16	\$1.05	9.24%	9.24%	
Alaska	\$2.50	\$2.50	\$1.07	1.76%	1.76%	
Arizona	\$0.84	\$4.00	\$0.16	8.37%	8.37%	
Arkansas	\$0.75	\$0.75	\$0.23	12.47%	12.47%	*
California	\$0.20	\$0.20	\$0.20	8.82%	8.82%	*
Colorado	\$0.28	\$0.28	\$0.08	7.77%	7.77%	
Connecticut	\$0.79	\$1.98	\$0.24	6.35%	6.35%	
Delaware	\$1.63	\$1.63	\$0.26	0.00%	0.00%	
Florida	\$2.25	\$3.00	\$0.48	7.01%	7.01%	*
Georgia	\$2.34	\$3.37	\$0.85	7.37%	7.37%	
Hawaii	\$1.38	\$1.38	\$0.93	4.44%	4.44%	*
Idaho	\$0.45	\$0.45	\$0.15	6.02%	6.02%	*
Illinois	\$1.39	\$8.55	\$0.23	8.73%	8.73%	*
Indiana	\$0.47	\$2.68	\$0.12	7.00%	7.00%	
Iowa	\$1.75	\$1.75	\$0.19	6.94%	6.94%	

	Per-Gallon Taxes		Taxes Sales Tax Rate		Other Possible Additions	
State	table wine	fortified wine	beer	wine	beer	
Kansas	\$0.30	\$0.75	\$0.18	8.00%	8.00%	*
Kentucky	\$0.50	\$0.50	\$0.08	6.00%	6.00%	*
Louisiana	\$0.76	\$1.32	\$0.45	9.55%	9.55%	*
Maine	\$0.60	**	\$0.35	5.50%	5.50%	*
Maryland	\$0.40	\$0.40	\$0.09	9.00%	9.00%	
Massachusetts	\$0.55	\$0.55	\$0.11	6.25%	6.25%	*
Michigan	\$0.51	\$0.76	\$0.20	6.00%	6.00%	
Minnesota	\$0.30	\$0.95	\$0.15	9.00%	9.00%	*
Mississippi	\$0.35	\$0.35	\$0.43	7.07%	7.07%	*
Missouri	\$0.42	\$0.42	\$0.06	8.30%	8.30%	
Montana	\$1.02	**	\$0.14	0.00%	0.00%	*
Nebraska	\$0.95	\$1.35	\$0.31	6.94%	6.94%	
Nevada	\$0.70	\$1.30	\$0.16	8.23%	8.23%	*
New Hampshire	\$0.30	\$0.30	\$0.30	0.00%	0.00%	
New Jersey	\$0.88	\$0.88	\$0.12	6.60%	6.60%	
New Mexico	\$1.70	\$5.68	\$0.41	7.72%	7.72%	
New York	\$0.30	\$0.30	\$0.26	8.52%	8.52%	*
North Carolina	\$1.00	\$1.11	\$0.62	6.98%	6.98%	
North Dakota	\$0.50	\$0.60	\$0.16	7.00%	7.00%	*
Ohio	\$0.30	\$0.98	\$0.18	7.24%	7.24%	*
Oklahoma	\$0.72	\$0.72	\$0.40	8.99%	8.99%	*
Oregon	\$0.67	\$0.77	\$0.08	0.00%	0.00%	
Pennsylvania	**	**	\$0.08	6.34%	6.34%	
Rhode Island	\$1.40	\$1.4	\$0.11	7.00%	7.00%	*
South Carolina	\$1.08	\$1.08	\$0.77	7.44%	7.44%	
South Dakota	\$0.93	\$1.45	\$0.27	6.40%	6.40%	*
Tennessee	\$1.21	\$1.21	\$1.29	9.55%	9.55%	*
Texas	\$0.20	\$0.41	\$0.19	8.20%	8.20%	*
Utah	**	**	\$0.42	7.19%	7.19%	
Vermont	\$0.55	**	\$0.27	6.24%	6.24%	*
Virginia	\$1.51	**	\$0.26	5.75%	5.75%	
Washington	\$0.87	\$1.75	\$0.26	9.29%	9.29%	
West Virginia	\$1.00	\$1.00	\$0.18	6.55%	6.55%	
Wisconsin	\$0.25	\$0.45	\$0.06	5.43%	5.43%	
Wyoming	**	**	\$0.02	5.36%	5.36%	
Dist. of Columbia	\$0.30	\$0.4	\$0.09	15.00%	15.00%	

# **Legislative History**

The responsibilities of the Alcoholic Beverage Control Division have grown with the evolution of the alcoholic beverage industry. Many legislative changes have affected alcoholic beverage licensing and tax rates over the past 20 years. The following is a brief history of the major legislation that occurred during the past three Montana legislative sessions. Additional legislative history is available in previous Biennial Reports, which can be found at MTRevenue.gov.

#### 2017

- Transferred legislative oversight of administration of alcoholic beverage laws from the Revenue and Transportation Interim Committee to the Economic Affairs Interim Committee.
- Required the department to hold a lottery to choose a new licensee when a quota area is eligible for one or more additional retail beer licenses and there are more applicants than new licenses. The fee for a new license is \$25,000.
- Created an academic brewer license that would allow Flathead Valley Community College and Montana State University–Billings to brew beer as part of academic training in brewing.
- Eliminated the special tax rate for brewers producing between 10,001 and 20,000 barrels per year and increased the size of small brewers allowed to operate a sample room to 60,000 barrels per year. Limited the total amount of samples a brewer may sell or give away to 2,000 barrels per year.
- SB 344 Modified conditions for use of a liquor license as security for a commercial loan.

## 2017 Special Session

SB 5 Eliminated overlapping quota areas and temporarily instated a competitive bidding process to replace the lottery system for awarding certain alcoholic beverage licenses.

#### 2019

- Permanently replaced the lottery system for certain alcoholic beverage licenses with a competitive bidding system. Cleaned up special cases of overlapping quota areas.
- Directed wineries selling less than 1,000 liters per year directly to consumers to file annually, as opposed to monthly. Mandated that all wine tax returns be filed electronically.
- Created a special limited all-beverage license type available to assisted living communities that do not need to conform to quota limits.
- Allowed the Department of Revenue to approve an alcoholic beverage license without the premises being approved at the same time. Also codified that licensed entities may enter into concession agreements with non-licensed entities.

- Allowed casino owners to install an access control system. Licensees must notify local law enforcement and the Department of Revenue that they are installing such a system and may not unreasonably deny entry to representatives from law enforcement or the Department of Justice.
- Changed the definition of a "microdistillery" to a distillery located in Montana that produces 200,000 proof gallons or less of liquor annually.
- Amended several areas of code related to resort area alcohol licenses, including resort qualifications, number of licenses, cost of application, and allowing for limited alcohol delivery.

#### 2021

- Removed a superfluous reference to conditional license approval that is no longer necessary since HB 727 of the 2019 Legislature.
- Broadened the definition of beer to include other fermented beverages. Hard seltzers are an example of this.
- Allowed on-premises consumption retailers to be located adjacent to a brewery or winery, so long there is adequate physical separation of the licensed locations.
- Allowed for curbside pickup of alcohol from restaurants.
- Expanded criteria necessary for alcoholic beverage licensees to engage in concession agreements and capped the number of concession agreements per license at three. Set forth application and renewal fees and a grandfathering clause for existing concession agreements.
- Allowed for storage facilities in resort areas and for licensed retailers. Allowed select retail or resort licensees to apply to the department for the ability to deliver to guests and prestock accommodation units. Also changed several other areas of law dealing with licensee privileges and department responsibilities.
- Restricted the department from issuing violations to alcoholic beverage licensees if the violation is from a contrived event (i.e., "a sting"). These contrived events may only result in a violation if the licensee fails three or more events in a 3-year period, beginning from the first failure.
- Allowed the Montana University System to contract with alcoholic beverage licensees to serve alcohol at sporting events held at the institution and share in the profits.
- Allowed on-premises consumption beer licensees, all-beverage licensees, and restaurant beer and wine licensees to get a beer and wine delivery endorsement from the department. The price of beer and wine purchased may not exceed the food price.

# **Sales of Distilled Spirits**

Out-of-state distilleries and Montana distilleries are required to ship all distilled spirits to be sold in Montana to the state liquor warehouse. From the liquor warehouse, liquor is distributed to the 95 privately operated agency liquor stores. The agency liquor stores may then sell to the public for off-premise consumption and to Montana's all-beverage license holders.

Montana microdistilleries, that produce 200,000 proof gallons per year or less, may provide samples, make limited sales at the distillery, and deliver their products directly to agency liquor stores.

The Department of Revenue sets a posted price for each product. By law, this is the price that agency liquor stores charge for sales of less than a case to all-beverage licensees. Full-case sales are made at a discount of 8 percent off the posted price. Agency liquor stores must charge at least the posted price for sales to the public, but may charge more.

Agency liquor stores buy liquor from the state warehouse at a discount off the posted price. This discount serves as the agency stores' commission on sales and is the only compensation that they receive from the state. The commission rate is set in law (16-2-101(4), MCA) and is based on the previous year's purchases. Smaller stores have a higher commission rate, up to 16 percent, while the largest stores have a commission rate of 12.15 percent.

The posted price is calculated as follows:

#### Posted Price = base price + markup + liquor license tax + liquor excise tax + freight rate.

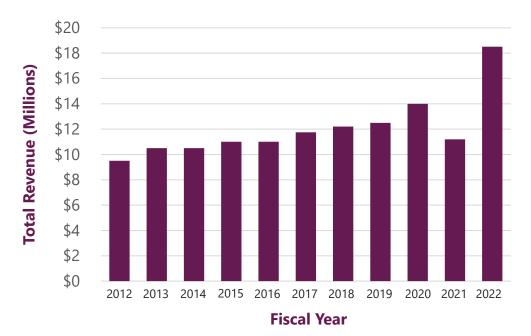
The base price is the price at which the department purchases liquor. Markups are set in law to cover the department's costs and provide profit for the general fund. Current markups are 40.5 percent for liquor, 51 percent for fortified wine, and 20 percent for sacramental wine (16-1-404, MCA). The law requires a lower markup for liquor produced by Montana microdistilleries (16-2-211, MCA). The department contracts with a shipping company to deliver spirits to the 95 agency stores. As of August 1, 2020, the freight rate is \$2.00 per case.

Proceeds from sales by the state liquor warehouse are deposited in the department's Liquor Enterprise Fund. The costs of operating the warehouse and buying products are paid out of this fund. The department maintains a balance in this fund for working capital at the end of each fiscal year and transfers the remaining liquor profits to the general fund. Transfer amounts of liquor profits to the general fund have generally increased over time.

The wholesale distribution of beer and table wine (wine containing 16 percent alcohol by volume or less) is managed by private businesses.

## **Liquor Profits**

Fiscal Year	Total Revenue
2012	\$9,500,000
2013	\$10,500,000
2014	\$10,500,000
2015	\$11,000,000
2016	\$11,000,000
2017	\$11,750,000
2018	\$12,200,000
2019	\$12,500,000
2020	\$14,000,000
2021	\$11,189,041*
2022	\$18,500,000



\*FY 2021 revenue would have been \$16.9 million, but the amount was reduced due to a liquor judgment.

# Overview of Alcoholic Beverage Licenses

All individuals and businesses engaged in manufacturing, importing, distributing, or retailing alcoholic beverages in Montana must be licensed. In general, there are four categories of licensees: manufacturers, wholesalers and distributors, on-premises retailers, and off-premises retailers.

The law places restrictions on ownership of multiple licenses. Retailers, manufacturers, importers, and wholesalers may not have an ownership interest in an agency liquor store. Retailers may not have any affiliation with a manufacturer, importer, or distributor of alcoholic beverages. Wholesalers and distributors may not be a manufacturer of any alcoholic beverage (16-4-401, MCA).

License holders are subject to an annual renewal fee. The fee, set by law, is described in the table below. Annual renewal fees and any initial license fees are deposited in the Liquor Enterprise Fund. Administrative and compliance expenses (associated with enforcing the alcoholic beverage laws by the Department of Revenue and Department of Justice) are paid from this fund.

The remaining fund balance at the end of the fiscal year is deposited in the state general fund (16-2-108, MCA). Total collections increased substantially in Fiscal Year 2019 and the following years. The increase was due to changes to the alcoholic beverage license award process. The changes were enacted during the 2017 Legislature special session, with those changes made permanent during the 2019 Legislature session. New licenses are now awarded by a competitive bid process, rather than the previously used lottery system.

# Annual License Fees (16-4-501, MCA)

On-Premises	Annual Fee
All-Beverage	\$400-800
Beer	\$200
Beer and Wine	\$400
Restaurant Beer and Wine	\$400

Off-Premises	Annual Fee
Agency Stores	No fee
Beer	\$200
Wine	\$200
Beer and Wine	\$400
Sacramental Wine	\$50

Manufacturers	Annual Fee
Brewer or Beer Importer	\$200-500 + \$400 per storage depot
Winery	\$200
Distillery	\$600

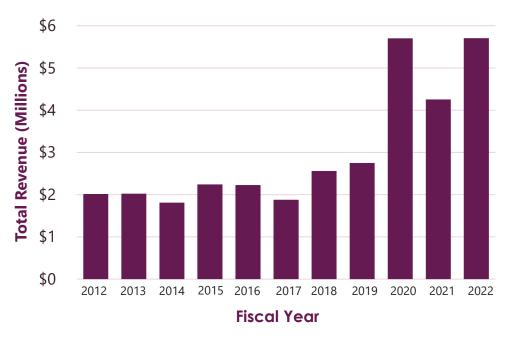
Wholesalers	Annual Fee
Beer	\$400
Wine	\$400
Beer and Wine	\$800
Subwarehouse	\$400

The following table shows the number of licenses by type.

Fiscal Year 2020		Fiscal Year 2021		
On-Premise	Licenses	On-Premise	Licenses	
All Beverage	1,576	All Beverage	1,646	
Beer	46	Beer	46	
Beer and Wine	494	Beer and Wine	516	
Restaurant Beer and Wine	249	Restaurant Beer and Wine	244	
Total On-Premise	2,365	Total On-Premise	2,452	
Off-Premise	Licenses	Off-Premise	Licenses	
Agency Liquor Stores	95	Agency Liquor Stores	95	
Beer	70	Beer	59	
Wine	5	Wine	7	
Beer and Wine	831	Beer and Wine	833	
Sacremental Wine	3	Sacremental Wine	2	
Total Off-Premise	1,004	Total Off-Premise	996	
Manufacturers	Licenses	Manufacturers	Licenses	
Domestic Brewery	105	Domestic Brewery	103	
Domestic Brewery Storage Depot	5	Domestic Brewery Storage Depot	9	
Domestic Winery	29	Domestic Winery	28	
Domestic Distiller	30	Domestic Distiller	27	
Foreign Brewer or Importer	103	Foreign Brewer or Importer	118	
Foreign Winery or Importer	1,358	Foreign Winery or Importer	1,467	
Total Manufacturers	1,630	Total Manufacturers	1,752	
Wholesalers and Distributors	Licenses	Wholesalers and Distributors	Licenses	
Beer	1	Beer	2	
Beer Subwarehouse	2	Beer Subwarehouse	2	
Wine	9	Wine	7	
Beer and Wine	19	Beer and Wine	34	
Beer and Wine Subwarehouse	14	Beer and Wine Subwarehouse	16	
Total Wholesaler/Distributor	45	Total Wholesaler/Distributor	61	

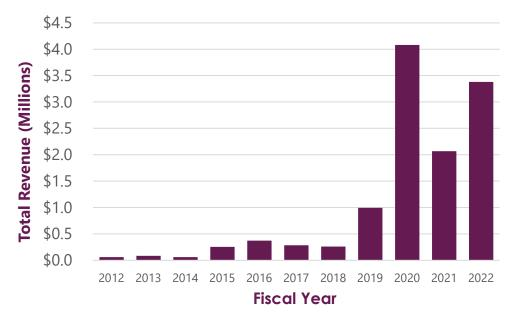
# **Non-Tax Liquor Collections**

Fiscal Year	Total Revenue
2012	\$2,012,757
2013	\$2,022,400
2014	\$1,808,126
2015	\$2,241,942
2016	\$2,225,631
2017	\$1,877,800
2018	\$2,561,178
2019	\$2,749,589
2020	\$5,701,496
2021	\$4,251,967
2022	\$5,703,585



# **Non-Tax Liquor General Fund Transfers**

Fiscal Year	<b>Total Revenue</b>
2012	\$59,078
2013	\$84,631
2014	\$60,209
2015	\$253,438
2016	\$373,175
2017	\$284,865
2018	\$259,988
2019	\$992,341
2020	\$4,079,825
2021	\$2,066,763
2022	\$3,379,100



# **Alcoholic Beverage License Types**

#### **Manufacturers**

The manufacturer's license applies to breweries, distilleries, and wineries. These licenses differ based on in-state versus out-of-state, production levels, and the products being produced.

### **Manufacturers: Distilled Spirits**

Distilleries may not sell their products directly in the state. They must sell their products to the department. Distilleries located in Montana that have an annual production of 200,000 proof gallons or less may make limited sales directly to consumers for off-premises consumption (16-4-311, MCA and 16-4-312, MCA). The table below summarizes the differences between the two types of distilleries.

## **Distillery License Conditions**

Туре	Located in Montana, Annual production of 200,000 proof gallons or less	Located outside of Montana or annual production greater than 200,000 proof gallons
On-Premises Consumption Allowed?	Samples of up to 2 oz. per customer per day, with or without charge, between 10 a.m. and 8 p.m.	No
Retail Sales for Off- Premises Consumption Allowed?	Up to 1.75 liters per customer per day, between 8 a.m. and 2 a.m., at department's posted price	No
Wholesale Sales	To department	To department
Delivery of Product	To state liquor warehouse using a common carrier. To agency liquor stores using own equipment, trucks, and employees	To state liquor warehouse using common carrier
May obtain special permit to sell at an event?	No	No

# **Manufacturers: Beer**

Like distilleries, breweries follow different laws based on their annual nationwide production level (16-3-213, MCA and 16-3-214, MCA). These are summarized in the table below:

# **Brewery License Conditions**

Production Level	Less than 100 Barrels	100 to 60,000 Barrels	More than 60,000 Barrels	
On-Premises Consumption Allowed?	Free samples between 8 a.m. and 2 a.m.	Up to 48 oz. per customer per day, with or without charge, between 10 a.m. and 8 p.m. Annual total limited to 2,000 barrels or less	No	
Retail Sales for Off-Premises Consumption Allowed?	Yes	Yes	No	
Sales and Delivery	To wholesalers, retailers and the public using own trucks, equipment and employees	To wholesalers, retailers and the public using own trucks, equipment and employees. Annual total sales to retailers limited to 10,000 barrels or less	Only to licensed wholesalers	

## Manufacturers: Wine

Wineries fall into one of three categories: in-state wineries, licensed out-of-state wineries, and registered out-of-state wineries (16-4-107, MCA and 16-3-411, MCA). Unlike breweries and distilleries, overall production level does not determine what a winery can and cannot do. Instead, limitations for wineries are determined by whether the winery is licensed or registered.

Like breweries and distilleries, domestic wineries have the option to provide, with or without charge, wine that was produced at the winery for consumption on the premises. Unlike breweries and distilleries, there are no restrictions on sample amounts, and domestic wineries may be open from 8 a.m. to 2 a.m. (16-3-411, MCA)

## **Winery License and Registration Conditions**

	Licensed, In-State	Licensed, Out-of-State	Out-of-State, Importer's Registration
On-Premises Consumption Allowed?	May provide free samples and sell wine between 8 a.m. and 2 a.m.	N/A	No
Retail Sales for Off-Premises Consumption Allowed?	May sell wine between 8 a.m. and 2 a.m.	No	No
Direct Shipment to Individual Customers?	With direct shipment endorsement, may ship up to 18 cases of 9 liters per year to an individual customer.	With direct shipment endorsement, may ship up to 18 cases of 9 liters per year to an individual customer.	No
Direct Sales to Licensed Retailers Allowed?	May deliver up to 4,500 cases per year using own equipment and employees and may ship up to 4,500 cases per year using common carriers or licensed wine distributors.	May deliver up to 4,500 cases per year using own equipment and employees and may ship up to 4,500 cases per year using common carriers or licensed wine distributors.	No
Sell to Licensed Table Wine Distributors?	Yes	Yes	Yes

# Wholesalers, Distributors, and Importers

The department is responsible for the wholesale distribution of distilled spirits and wine over 16 percent alcohol by volume. The private sector is responsible for the wholesale distribution of beer and table wine.

For a business to distribute at the wholesale level, it must be licensed by the department. It may be licensed as a beer wholesaler, table wine distributor, or both. A business licensed only as a table wine distributor is limited to two warehouse locations, while a business licensed as a beer wholesaler may have more than two warehouse locations. One location must be designated at the main warehouse, and additional locations must be separately licensed as subwarehouses.

Beer importers are businesses outside of Montana that wish to import beer into Montana to a licensed beer wholesaler for sale to a licensed retailer.

Wine importers are businesses outside of Montana that wish to import wine into Montana to a licensed table wine distributor for sale to a licensed retailer.

#### Wholesale/Distributor Licenses

	Beer Wholesaler	Table Wine Distributor
Purchases Product From	Licensed breweries or beer importers	Licensed or registered wineries or wine importers
Sells Product to	Other wholesalers or licensed retailers	Other distributors or licensed retailers
Warehouse Locations Allowed	No limit	One or Two
Statute	16-4-103, MCA	16-4-108, MCA

## **Retail: Off-Premises**

Three types of businesses may be licensed to sell beer and table wine for off-premises consumption. They are standalone specialty stores, grocery stores, and drugstores with a pharmacy license. The quota system does not apply to this license type. Off-premises licensees cannot apply for a gambling license.

A church supply business in the state or out of state may be licensed to sell sacramental wine to representatives of religious organizations. A business with a sacramental wine license may sell sacramental wine on-site, may deliver it, or may have it delivered by a licensed table wine distributor or common carrier.

#### **Off-Premises Retail License**

	Convenience Store or Grocery Store	Pharmacy	Stand-Alone	Sacramental Wine
General Requirements	The licensee must maintain at least \$3,000 worth of grocery inventory.	Must be located at a drugstore licensed as a pharmacy.	95% of the business' annual gross income comes from the sale of beer, table wine, or both. This is typically a specialty beer or wine shop.	Used at an establishment located in or outside Montana that sells church supplies at retail to officials of churches or other established religious organizations and used exclusively for religious purposes.
Statute	16-4-115, MCA	16-4-115, MCA	16-4-115, MCA	16-4-313, MCA

## **Retail: On-Premises**

Licenses that can be used in bars, taverns, and restaurants are called on-premises licenses. The three most common types of on-premises licenses are the all-beverage license, the beer license (with the option to add a wine amendment), and the restaurant beer and wine license. Major differences between these licenses include: the types of alcohol that can be sold; the right to apply for a gambling license; whether alcohol can be served for off-premise consumption; allowable store hours; quota limitations; and various other regulations.

On-premises licenses are further categorized as city licenses (within the boundaries of an incorporated city or town or within a five-mile radius of an incorporated city or town) and county licenses (anywhere in the county outside of a five-mile radius of an incorporated city or town). Restaurant beer and wine licenses only exist within incorporated cities and towns and within a five-mile radius of that city or town.

The five licenses listed above are the most common on-premises licenses issued. Other on-premises licenses include veterans or fraternal club licenses; golf course beer and wine licenses; resort all-beverage licenses; airport all-beverage licenses; passenger carrier licenses; nonprofit arts organization beer and wine licenses; and continuing care retirement community all-beverage licenses.

#### **On-Premises Retail License**

	County All-Beverage	City All-Beverage	County Beer (option to add wine ammendment)	City Beer (option to add wine ammendment)	Restaurant Beer and Wine (RBW)	
Alcohol	Distilled spirits, beer, wine		Beer and wine			
Gambling		*Yes		No		
Off-Premises Sales	Yes					
Sale Hours	8 a.m 2 a.m.				11 a.m 11 p.m.	
Quota Limitations	Ye	es	No	Y€	es	
Additional Requirements	in a maxii	ership interest mum of 3 ge licenses	Must have food available to add a wine amendment		Must be used in conjunction with a restaurant	
Statute	16-4-20	1, MCA	16-4-105, MCA		16-4-420, MCA	

<sup>\*</sup>All-beverage on-premise licenses that float, or licenses issued through the competitive bidding process, do not allow gambling.

# **Quota System**

Most of the on-premises licenses are subject to the quota system. The quota system refers to the limited number of licenses that may be issued in incorporated cities and towns and countywide. This limit is set in law and varies by license type. Once the quota is met, no new licenses may be issued until the incorporated city/town or county population grows by an amount specific to that license type (16-4-502, MCA). Since the 2018 legislative decision, newly available licenses have been allocated by a competitive bidding process, with a minimum bid of 75 percent of the market value of an existing license in the quota area.

The following table lists the quota limitations by license type, excluding countywide beer license:

#### **Quota Limitations**

	Population	Quota	
County All-Beverage	-	1 license per 750 inhabitants not in a city or town	
	500 or less	2 licenses	
City All-Beverage	501-3,000	3 licenses for the first 1,000 inhabitants plus 1 license for each additional 1,000	
	greater than 3,000	5 licenses for the first 3,000 inhabitants and 1 license for each additional 1,500	
	500 or less	1 license	
	501-2,000	1 license per 500 inhabitants	
City Beer (with or without wine amendment)	greater than 2,000	4 licenses for the first 2,000 inhabitants, 2 for the next 2,000 inhabitants, and 1 license for each additional 2,000	
	5,000 or less	80% of the beer license quota	
Restaurant Beer and Wine	5,001-20,000	160% of the beer license quota	
(RBW)	20,000-60,000	100% of the beer license quota	
	greater than 60,000	80% of the beer license quota	

Some all-beverage licenses can "float," which means an all-beverage license purchased in one quota area may move to another quota area. An all-beverage license may float out of a quota area if the number of licenses issued in the original quota area exceeds the quota by at least 25 percent. An all-beverage license may float into a quota area if the number of licenses issued in the new quota area does not exceed that area's quota by more than 33 percent (43 percent for incorporated cities of more than 10,000 inhabitants) (16-4-204, MCA).

# **Number of Licenses by Type and County 2022**

County	All-	Beer/	Restaurant	Off-	Manufacturer	Wholesale	Total
Beaverhead	Beverages 23	Wine 13	1	Premise 14	1	0	52
	7	6	0	7	0	0	20
Big Horn	9	2					19
Blaine	9	3	0	8	0	0	
Broadwater			0	7	3	0	22
Carbon	34	5	1	14	1	1	56
Carter	3	0	0	2	0	0	5
Cascade	109	36	12	55	4	3	219
Chouteau	14	1	1	6	1	0	23
Custer	22	8	1	10	3	3	47
Daniels	8	1	0	2	1	0	12
Dawson	16	6	2	11	1	0	36
Deer Lodge	28	6	0	9	1	0	44
Fallon	8	3	0	2	0	0	13
Fergus	26	9	1	13	1	2	52
Flathead	148	41	37	78	23	4	331
Gallatin	137	48	40	86	29	7	347
Garfield	2	1	0	4	0	0	7
Glacier	23	9	0	15	1	0	48
Golden Valley	3	0	0	2	0	0	5
Granite	8	3	3	3	2	0	19
Hill	29	11	3	13	3	2	61
Jefferson	14	5	0	7	0	1	27
Judith Basin	8	0	0	3	0	0	11
Lake	44	9	5	28	6	0	92
Lewis And Clark	83	30	18	52	8	5	196
Liberty	3	1	0	4	0	0	8
Lincoln	36	11	8	27	4	0	86
Madison	39	15	9	12	3	1	79
Mccone	5	1	0	3	0	0	9
Meagher	10	3	1	3	2	0	19
Mineral	12	5	0	9	0	0	26
Missoula	111	50	33	78	21	5	298
Musselshell	7	2	0	6	0	0	15
Park	40	26	4	25	3	0	98
Petroleum	1	0	0	2	0	0	3
Phillips	12	3	0	7	1	0	23
Pondera	9	4	0	6	0	0	19
Powder River	4	2	0	3	0	0	9
Powell	15	6	0	9	0	0	30

# **Number of Licenses by Type and County 2022**

County	All- Beverages	Beer/ Wine	Restaurant	Off- Premise	Manufacturer	Wholesale	Total
Prairie	3	0	0	2	0	0	5
Ravalli	41	14	15	28	14	1	113
Richland	19	8	3	11	2	1	44
Roosevelt	22	4	0	12	2	0	40
Rosebud	14	5	0	7	0	0	26
Sanders	23	7	3	15	2	0	50
Sheridan	13	4	0	7	0	0	24
Silver Bow	80	27	4	30	4	4	149
Stillwater	11	4	1	12	1	0	29
Sweet Grass	7	4	2	5	1	0	19
Teton	17	2	1	5	0	0	25
Toole	15	3	0	5	0	1	24
Treasure	1	0	0	1	0	0	2
Valley	23	8	0	9	1	3	44
Wheatland	9	2	0	4	1	0	16
Wibaux	3	1	0	2	1	0	7
Yellowstone	149	73	47	95	17	2	383
Total	1,569	551	256	895	169	46	3,486

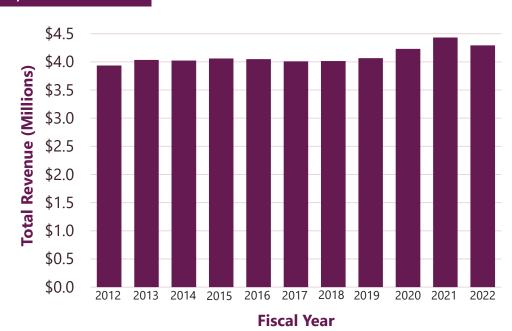
# **Alcoholic Beverage Taxes**

Excise taxes are levied on all sales of liquor in Montana. Each type of alcoholic beverage has separate tax rates and distributions. Like some license types, production level determines the tax rate on beer and distilled spirits.

#### **Beer Tax**

#### Statute: 16-1-406, MCA

<b>Total Revenue</b>
\$3,934,761
\$4,033,630
\$4,021,345
\$4,058,579
\$4,048,840
\$4,008,804
\$4,015,134
\$4,065,308
\$4,229,574
\$4,431,990
\$4,293,422



#### **Tax Rate**

The state levies a tax on each 31-gallon barrel of beer sold. The tax rate depends on the size of the brewer and ranges from \$1.30 per barrel to \$4.30 per barrel.

Barrels Produced per Year	Tax per Barrel
1 to 5,000	\$1.30
5,001 to 10,000	\$2.30
Over 10,000	\$4.30

## **Filing Requirements**

The beer tax is collected monthly from distributors and breweries. Taxpayers must submit returns to the department on or before the 15th day of the month.

#### **Distribution of Beer Tax**

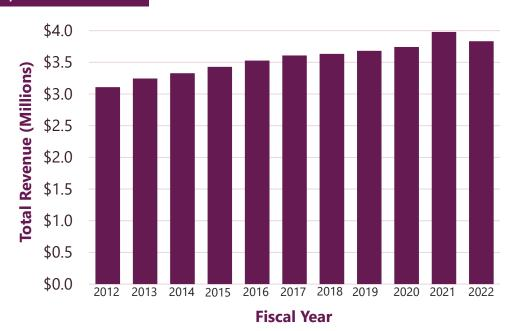
The Department of Public Health and Human Services receives 23.26 percent of the revenue collected from the beer tax for treatment, rehabilitation, and prevention of alcoholism and chemical dependency. Tribes with a revenue sharing agreement with the state receive a portion of the beer tax revenue. Currently, the state has revenue sharing agreements with the Blackfeet, Fort Peck, Fort Belknap, Chippewa Cree, and Confederated Salish and Kootenai tribes. The remainder of the revenue is deposited in the general fund.

Fund	FY 2018	FY 2019	FY 2020	FY 2021	FY 2022
DPHHS (23.26%)	\$933,920	\$945,591	\$983,799	\$1,030,881	\$998,650
Tribal	\$78,814	\$78,826	\$78,470	\$86,071	\$92,413
General Fund (remainder)	\$3,002,400	\$3,040,892	\$3,167,305	\$3,315,038	\$3,202,359

# **Table Wine and Hard Cider Tax**

#### Statute: 16-1-411, MCA

<b>Total Revenue</b>
\$3,109,027
\$3,243,900
\$3,327,025
\$3,429,781
\$3,527,293
\$3,609,728
\$3,634,503
\$3,681,132
\$3,743,377
\$3,981,118
\$3,833,859



#### **Tax Rate**

A tax of \$0.27 per liter is levied on table wine and a tax of \$0.037 per liter is levied on hard cider sold. There is an additional \$0.01 per liter tax applied if the wine is sold to an agency liquor store.

Product	Tax per Liter
Table Wine	\$0.27
Table Wine Sold to Agency Liquor Stores	\$0.28
Hard Cider	\$0.037

## **Filing Requirements**

Wineries that sell 1,000 liters or fewer per year within the state file and pay tax annually, on October 15. The wine and hard cider tax is collected monthly for wineries selling more than 1,000 liters per year and distributors. Taxpayers must submit returns to the department on or before the 15th day of the month.

#### **Distribution of Table Wine and Hard Cider Taxes**

Tribes with a revenue sharing agreement with the state receive a portion of the wine tax revenue. Currently, the state has revenue sharing agreements with the Blackfeet, Fort Peck, Fort Belknap, Chippewa Cree, and Confederated Salish and Kootenai tribes.

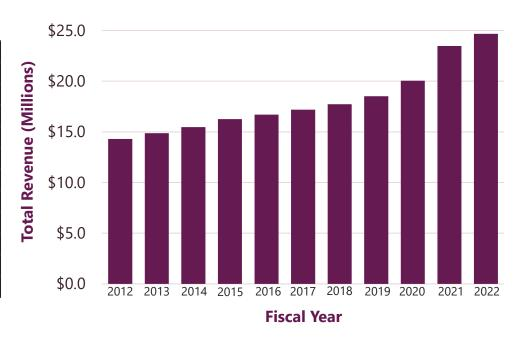
The \$0.01 per liter tax from agency liquor stores is deposited in the general fund. Of the remaining revenue, 69 percent is directed to the state general fund and 31 percent to the Department of Public Health and Human Services for treatment, rehabilitation, and prevention of alcoholism and chemical dependency.

Fund	FY 2018	FY 2019	FY 2020	FY 2021	FY 2022
<b>Table Wine and Hard Cider</b>	\$3,632,089	\$3,678,837	\$3,740,830	\$3,978,068	\$3,831,037
Tribal Revenue	\$62,850	\$62,953	\$61,941	\$68,616	\$73,176
General Fund (69% Less Tribal Amounts)	\$2,443,292	\$2,475,445	\$2,519,231	\$2,676,251	\$2,570,240
DPHHS (31%)	\$1,125,947	\$1,140,439	\$1,159,657	\$1,233,201	\$1,187,622
<b>Agency Liquor Stores</b>	\$2,414	\$2,295	\$2,547	\$3,049	\$2,822
General Fund (100%)	\$2,414	\$2,295	\$2,547	\$3,049	\$2,822

# **Liquor Excise Tax**

#### **Statute: 16-1-401, MCA**

<b>Total Revenue</b>
\$14,290,765
\$14,869,520
\$15,460,398
\$16,256,144
\$16,690,740
\$17,186,597
\$17,725,391
\$18,511,544
\$20,046,569
\$23,469,375
\$24,662,621



#### **Tax Rate**

The department collects an excise tax on the retail sales price of all liquor sold by the state liquor warehouse. The tax rate ranges from 3 to 16 percent of the retail sales price and is based on the number of proof gallons produced by the manufacturer nationwide.

Annual Production Level	Tax Rate
20,000 or less Proof Gallons	3.0%
20,001 - 50,000 Proof Gallons	8.0%
50,001 - 200,000 Proof Gallons	13.8%
Over 200,000 Proof Gallons	16.0%

## **Filing Requirements**

The agency liquor stores must pay the tax within 60 days of shipment.

## **Distribution of Liquor Excise Tax**

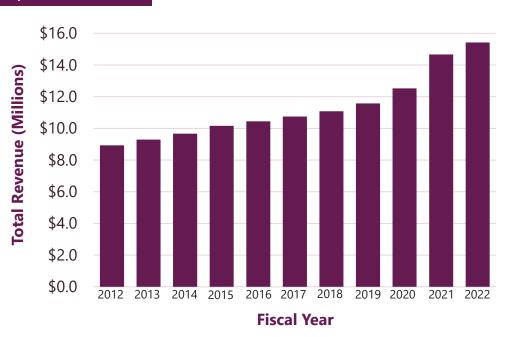
The revenue collected from the tax is deposited in the state general fund. Tribes with a revenue sharing agreement with the state receive a portion of the liquor excise tax revenue. Currently, the state has revenue sharing agreements with the Blackfeet, Fort Peck, Fort Belknap, Chippewa Cree, and Confederated Salish and Kootenai tribes.

Fund	FY 2018	FY 2019	FY 2020	FY 2021	FY 2022
General Fund	\$17,183,753	\$17,952,292	\$19,463,212	\$22,761,703	\$23,845,213
Tribal	\$541,637	\$559,252	\$583,358	\$707,672	\$817,408

# **Liquor License Tax**

#### Statute: 16-1-404, MCA

	=
Fiscal Year	Total Revenue
2012	\$8,931,554
2013	\$9,291,920
2014	\$9,662,452
2015	\$10,163,874
2016	\$10,439,266
2017	\$10,744,966
2018	\$11,080,745
2019	\$11,576,077
2020	\$12,528,662
2021	\$14,670,759
2022	\$15,421,962



#### **Tax Rate**

The department collects a license tax on the retail selling price of all liquor sold by the state liquor warehouse. The tax rate ranges from 2 to 10 percent of the retail price depending on the number of proof gallons produced by the manufacturer nationwide.

Annual Production Level	Tax Rate
50,000 or less Proof Gallons	2.0%
50,001 - 200,000 Proof Gallons	8.6%
Over 200,000 Proof Gallons	10.0%

# **Filing Requirements**

The agency liquor stores must pay the tax within 60 days of shipment.

## **Distribution of Liquor License Tax**

The revenue collected from the tax are deposited 34.5 percent to the state general fund and 65.5 percent to the Department of Public Health and Human Services for treatment, rehabilitation, and prevention of alcoholism and chemical dependency. (16-1-404, MCA)

Fund	FY 2018	FY 2019	FY 2020	FY 2021	FY 2022
General Fund (34.5%)	\$3,822,857	\$3,993,747	\$4,322,389	\$5,061,412	\$5,320,577
DPHHS (65.5%)	\$7,582,330	\$7,582,330	\$8,206,274	\$9,609,347	\$10,101,385