2017 Montana Form 2 Individual Income Tax Forms and Instructions (Includes Form 2EC)

MONTANA DEPARTMENT OF REVENUE





Get your refund faster!

File online and choose direct deposit. Check out Online Services at *revenue.mt.gov*.

Filing deadline is April 17, 2018. Call us at (406) 444-6900. Dear Montana Taxpayer,

Thank you for filing your Montana income tax return. In the charts below, you can see where our Montana tax revenues come from and how they are used to support important services and infrastructure.

We also thank taxpayers who file their returns electronically. Last year over 87 percent of taxpayers filed electronically. Taxpayers find that e-filing is easy, convenient and helps to ensure correct filing. Also, remember to file early to avoid the rush at the April deadline. This year, individual income tax returns are due Tuesday, April 17, 2018. The extended filing date is due to the federally recognized holiday, Emancipation Day.



Tax fraud and identity theft is a growing problem worldwide. The department is committed to do all that we can to help Montanans protect their identity and tax refunds. We accomplish this by building measures into our tax systems to identify fraudulently filed returns. Our fraud safeguards extend the time it takes for you to receive your refund and, in some cases, it could take 90 days. We appreciate your understanding that we are doing all we can to prevent tax fraud and protect your money.

If you need more information about anything regarding your taxes, please visit our website at *revenue.mt.gov* or call our help line at (406) 444-6900.

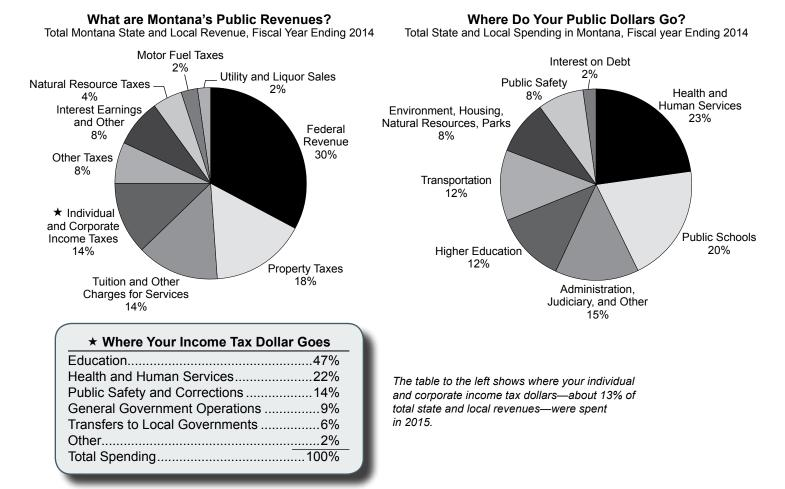
Please remember to e-file!

Best regards,

Mike Kadas, Director Montana Department of Revenue

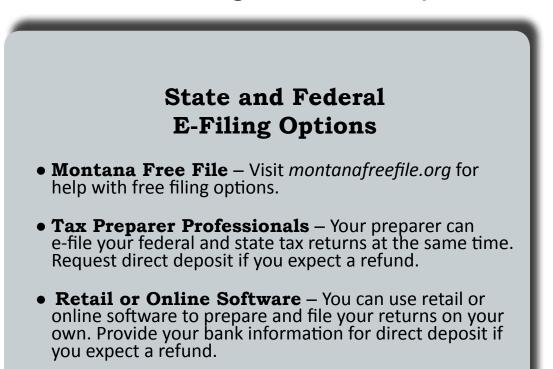
Your Tax Dollars at Work

The first chart shows the sources of revenue for both state and local governments in Montana for 2014, the most recent year for which totals are compiled. The second chart shows state and local spending.



File Montana Individual Income Tax Electronically!

Visit revenue.mt.gov for available options.



Getting Started

These simple steps will help you complete and file your Montana tax return.

- 1. Complete your federal tax return.
- 2. Determine if you are a Montana resident, nonresident or part-year resident. See FAQ ³ on page 39.
- 3. If you are a nonresident, complete the tax return for your state of residency, if required.
- 4. Determine which Montana tax return form is right for you. See FAQ **0** on page 39.
- 5. Before you begin, take the time to familiarize yourself with the forms, schedules, worksheets and other documents you'll need to complete your tax return.
- 6. Decide if you will file electronically or use a paper tax return. This booklet is designed to help you file by either method.
- 7. If you file a paper return, remember to sign it and include any federal forms or schedules we requested on the return. If you are a resident, you are not required to include your entire federal return when you file your Montana return but you should keep it in your tax records and be able to provide it to us upon request. If you are a nonresident or a part-year resident, you are required to include your entire federal return with your Montana return.
- 8. File your Montana tax return (include your payment, if taxes are due) by April 17, 2018. See FAQ (1) on page 40 for information about receiving an extension.
- 9. When finished, please accept our thanks for a job well done!

Steps to Completing Your Return

Step 1	Personal Information1		
Step 2	Exemptions 3		
Step 3	Federal Income and Federal Adjusted Gross Income4		
Step 4	4 Montana Adjusted Gross Income and Taxable Income6		
Step 5	Tax, Nonrefundable Credits and Recapture7		
Step 6	Payments and Refundable Credits9		
Step 7	Penalties, Interest and Contributions10		
Step 8	Amount You Owe or Your Refund12		
Step 9	Sign, Assemble and File Your Return13		
FAQs	Frequently Asked Questions		
1			

What's Ne	w?	1
Instruction	ns for Schedules	14
I	Montana Additions to Federal Adjusted Gross Income	14
Ш	Montana Subtractions from Federal Adjusted Gross Income	16
III	Montana Itemized Deductions	23
IV	Nonresident/Part-Year Resident Tax	27
V	Montana Tax Credits	
VI	Credit for an Income Tax Liability Paid to Another State or Country	
VIII	Reporting of Special Transactions	
Workshee	ts	
II	Tax Benefit Rule for Federal Income Tax Refund	
Ш	Qualified Capital Gain Exclusion	45
IV	Partial Pension and Annuity Income Exemption	45
V	Standard Deduction	46
VI-QMIP	Qualified Mortgage Insurance Premiums Deduction	
VI-IDL	Itemized Deduction Limitation	
VII	Calculation of Interest on Underpayment of Estimated Taxes – Short Method	
VIII	Taxable Social Security Benefits for Form 2	
Form 2EC	- Elderly Homeowner/Renter Credit Instructions (back of booklet)	2EC1-3

Page 1

This booklet is designed to address the laws for the majority of tax filing situations. If you have a unique situation that is not addressed in the booklet, please refer to Title 15 of Montana law found at mt.gov or call us with your questions.

WHAT'S NEW?

Due Date Extended

The due date for filing a Montana income tax return is extended to April 17, 2018 because of the District of Columbia's observation of Emancipation Day. This is also the due date for any applicable payments normally owed April 15.

Penalties and Interest

New Calculation for Late File Penalty – Beginning with tax year 2017, the late file penalty is the greater of \$50, or 5% per month on the unpaid amount. The penalty is calculated from the extended due date until the return is filed or the tax paid and cannot exceed 25% of the net amount of tax due on the extended due date. There is a minimum penalty of \$50.

The late file penalty will not be assessed if the return is filed by the due date (including extensions) and all tax, penalty and interest is paid on or before the date you file the return.

New Calculation for Late Payment Penalty – Beginning with tax year 2017, the rate for calculating the late payment penalty is reduced from 1.2% per month to 0.5% per month on taxes past due. The maximum amount of late payment penalty that may be assessed remains 12% of the tax past due.

Interest Rate – As of January 1, 2018, the interest rate assessed on outstanding balances is 4%.

Each year, the interest rate is based on the interest rate established by the Internal Revenue Service for the third quarter of the preceding year and is subject to change at the beginning of each calendar year.

New Rules for Filing on Extension – In previous years, a valid extension required a payment of 100% of the taxes owed in the previous year or 90% of the taxes due for the current year by the original due date of the return, usually April 15. Beginning with tax year 2017, individual taxpayers are granted an automatic extension of time to file of up to six months.

An extension to file the return is still not an extension to pay. Although it is not required to receive an extension, individuals may still pay any additional tax due (after accounting for estimated payments and withholding) by the original due date of the return to avoid applicable late payment penalty and interest.

Legislative Update

Montana Medical Care Savings Account (MSA) -

The 2017 Montana Legislature has enacted important modifications that will take effect in 2018. These changes pertain to the amount you can contribute to your account every year, the inheritance of MSA accounts, eligible

expenses, and reporting requirements. For more information, see the instructions included with the 2017 Form MSA.

Form 2 Update

Amended Returns – When amending a tax return, you need to check the box on the top left corner of Form 2 to indicate this is an amended return. In addition, beginning with the 2017 tax year, you must complete Schedule VIII, part III to provide information about the reasons for amending your return. See instructions for Schedule VIII, part III on page 37. Worksheet AMD has been discontinued.

NOL – **Carryback Election** – Beginning with the 2017 tax year, the election to forgo the carryback of a net operating loss must be made on Form 2, Schedule VIII, part II of the year that created the NOL. See page 37 for instructions.

Form DS-1 Discontinued – Form DS-1, which was used to calculate the partial retirement disability income exclusion for taxpayers under the age of 65, is no longer available beginning with tax year 2017. To calculate the exemption reportable on Schedule II, line 13, a worksheet is provided on page 19 of the instructions.

Toll Free Number Removed

The Department of Revenue no longer offers a toll free number. If you need assistance, please call us at (406) 444-6900.

STEP 1. PERSONAL INFORMATION

► Are you ready?

- Gather any updated personal information.
- Determine which filing status is best for you.

This form is Montana's "long form," which has to be used by taxpayers who cannot file Montana Form 2EZ. Part-year residents and nonresidents of Montana must file Montana Form 2.

Part-Year Resident and Nonresident

If you are a part-year resident or a nonresident, complete lines 7 through 48 as if you were a resident using the instructions for Montana Form 2. After you have completed your return through line 48, determine your "part-year resident or nonresident tax after capital gains tax credit" by completing Form 2, Schedule IV.

When you file your part-year resident or nonresident Form 2, you have to include with your Montana tax return the following items:

- Forms W-2 issued for all wages reported on Form 2, line 7. This includes your Forms W-2 for wages earned in Montana and for wages earned outside of Montana.
- Montana Form 2, Schedule IV.
- Other Montana schedules, as applicable.
- A copy of your federal tax return including all federal forms and schedules.

Heading

Print your name, mailing address and social security number in the spaces provided. If you are married filing a joint return or married filing separately on the same form, enter your spouse's name and social security number. If your filing status is married filing separately on separate forms or married filing separately and your spouse is not filing a return, do not include your spouse's information in the heading. You need to include your spouse's social security number when you select your filing status.

If either the primary taxpayer or the spouse died prior to filing this return, enter the date of death in the field next to his or her name. Include a copy of the federal Form 1310 unless you use filing status 2 (married filing jointly) or 3a (married filing separately on the same form) on this return.

Filing Status - (Mark only one box)

Montana law does not require you to claim the same filing status that you claimed on your federal tax return. For example, if you are married and you filed your federal income tax return jointly, you and your spouse have the option to file your Montana tax return either jointly or separately. See the following explanation about the filing statuses available to you on your Montana tax return.

Box 1 – Single

You can claim this filing status if on December 31, 2017, you:

- were single,
- were legally separated according to your state law under a decree of divorce or separate maintenance, or
- were widowed before January 1, 2017, and you did not remarry in 2017.

If your filing status is single, report your income and deductions in column A only.

Box 2 – Married Filing Jointly

You can claim this filing status if:

- you were married as of December 31, 2017, even if you did not live with your spouse at the end of 2017; or
- your spouse died in 2017 and you did not remarry in 2017; or
- you were married as of December 31, 2017, and your spouse died in 2018 before filing a 2017 return.

You and your spouse can file a joint return even though one of you has no income or deductions, but note that both spouses have to sign the return. If you filed your federal tax return jointly with your spouse, you are not required to file your Montana tax return jointly with your spouse. Generally, if you both have taxable income, you can benefit by filing your return separately using filing status 3a or 3b.

If your filing status is married filing jointly, report your combined income and deductions in column A.

Box 3a – Married Filing Separately on the Same Form

If both you and your spouse have income, you can file your Montana tax returns separately, even if you filed your federal income tax return jointly. But, if you and your spouse are filing separately, you will each need to report your own adjusted gross income. You cannot arbitrarily assign income between the two of you.

Your income from salaries, wages, bonuses, commissions and other income from providing personal services either as an employee or as an independent contractor should be reported by the spouse who earned it. Any other income that you earned from rents, royalties, dividends, etc., from property that is owned by only one spouse has to be reported by that spouse. If any income is earned from property that is jointly owned by both spouses, that income should be split equally, unless you and your spouse can show a different proportional ownership. When you file separately, both spouses must either claim the standard deduction or itemize their deductions. You cannot file separately on the same form when one spouse is a resident and the other spouse is a nonresident. In this case, use either filing status 3b or 3c.

When you file separately on the same form, report your income and deductions for one spouse in column A and the other spouse in column B.

Important

Although submitted on the same form, married taxpayers electing to file using this status are submitting two tax returns. If both taxpayers are entitled to refunds, we issue two separate checks or direct deposits. In the event both spouses owe additional tax, penalties or interest, we mail separate Notices of Assessment. However, if you are entitled to a refund and your spouse owes and you file separate returns on the same form, we treat your election to file separately on the same form as your direction to us to apply your refund to the amount owed by your spouse. If you do not want your refund to be used to pay any tax due from your spouse, you and your spouse must file on separate forms. If we discover a math or other computational error when processing the form, we adjust it to correct the error and this may result in our applying one spouse's refund to the other spouse's increased tax. If you do not want this to happen, you need to file your own separate return.

REMINDER! Montana law permits department employees to discuss all information on the form with either spouse when the couple elects to file with this status. The department may also discuss any subsequent adjustments with either spouse. If you do not want to allow this, you and your spouse should file on separate forms. However, the new law does not allow you to make decisions for your spouse or to receive information about an amount your spouse may owe.

Box 3b – Married Filing Separately on Separate Forms

You and your spouse should use filing status 3b if both of you have Montana source income and one spouse is a resident of Montana and the other spouse is a nonresident. You should also use this filing status if you do not want your refund to be used to pay any tax due from your spouse. When you select this filing status, you have to include your spouse's social security number in the space provided on this form. The rules for the assignment of income and expenses (as explained in Box 3a) also apply when you use filing status 3b.

When you file separately on separate forms, report your income and deductions in column A.

Box 3c – Married Filing Separately and Spouse Not Filing

You can use filing status 3c when:

- both you and your spouse are nonresidents and one spouse has no Montana source income,
- you are a resident and your spouse is a nonresident who has no Montana source income, or
- another taxpayer claims your spouse as a dependent.

When you select this filing status, you have to include your spouse's social security number in the space provided on this form. Note that when you use this filing status, you cannot claim your spouse as an exemption on your return.

When you file separate returns and your spouse does not file, report your income and deductions in column A.

Box 4 – Head of Household

You qualify to file as head of household on your Montana tax return if you qualify for filing head of household for federal income tax purposes. When you use this filing status, include your federal Form 1040 or 1040A, pages 1 and 2, with your Montana tax return.

When you file as head of household, report your income and deductions in column A.

Boxes 5a through 5c - Residency Status

Mark the appropriate box that describes your residency status. To determine your residency status, refer to FAQ ③ on page 39. If you are married and one of you is a resident of Montana and the other is a nonresident of Montana, you cannot claim two residency statuses on the same return. You have to file separate Montana tax returns and use filing status 3b or 3c described above.

North Dakota Reciprocity

Montana has an income tax reciprocity agreement with the state of North Dakota which provides that any compensation received for work performed in a state by an individual resident of the other state is not taxed in the first state.

If you are a resident of North Dakota, wages you received in 2017 for work performed in Montana are not taxable in Montana. If, while a resident of North Dakota, your employer withheld Montana income tax from your wages, you must complete Form 2 as follows:

- 1. Complete the applicable items at the top of page 1 (through line 5c), as instructed.
- 2. Mark the box for "North Dakota Reciprocity" at the top of page 1.
- 3. File this form as a nonresident, but do not include any wages earned in Montana on Schedule IV. (If you do not have any other gross income from Montana sources, leave the Dependents section and lines 6a through 38, and 39 through 54, blank. Enter the federal adjusted gross income shown on your federal Form 1040, 1040A or 1040EZ on line 38a.)
- 4. Fill in the amount of the Montana income tax withheld from your wages on line 55, and complete the rest of the return as instructed.
- 5. File this form with a copy of your federal return and Form(s) W-2 showing Montana income tax withholding.

If your wages are covered by reciprocity and you do not want your employer to withhold Montana income tax from them anymore, you must complete Form MT-R and give it to your employer. Ask your employer for this form or you can get it at *revenue.mt.gov*.

Did you...?

- Use blue or black ink if you are filing on paper.
- Make sure that you entered the correct social security number and it matches the number on your Form(s) W-2.
- List your mailing address.
- Mark a filing status box.
- Mark the correct residency status.
- If filing electronically, save the tax information that you have entered.

STEP 2. EXEMPTIONS (LINES 6A-6D)

► Are you ready?

• Gather the social security number(s) of your dependent(s).

Line 6a – Yourself

Since you are allowed one exemption for yourself, we placed an "X" in the first box on line 6a for you. Even if you are claimed as a dependent on another person's tax return, you are still entitled to your one personal exemption. You are also entitled to an additional exemption if you are age 65 or older at the end of the tax year, and an additional exemption if you are blind.

Line 6b – Spouse

If you are married and filing jointly with your spouse, or if you file separately on the same form, your spouse is entitled to one exemption. Your spouse is also entitled to an additional exemption if he or she is age 65 or older at the end of the tax year, and an additional exemption if he or she is blind. You are not entitled to your spouse's exemption if you file separately on separate forms or if you file separately and your spouse does not file a Montana tax return.

Line 6c – Dependents

You can claim a dependent exemption for each person who qualifies as your dependent. Complete the table for dependents located above line 6a. List each dependent's first name, last name, social security number and his or her relationship to you. If you have more than four dependents, you need to include a separate list of these additional dependents and then include these additional dependents in the total on line 6c, columns A or B.

A person who meets the following requirements is considered your dependent for Montana income tax purposes. Since some of Montana's dependency requirements are different from the federal dependency requirements, you need to meet all of the following requirements in order to claim a dependent on your Montana tax return.

Your dependent is an individual:

- for whom you have provided more than half his or her support during the tax year; and
- who does not have gross income of more than \$2,400,
 - unless the dependent is a "qualifying child" according to the federal rules; and
- who is not filing a joint tax return with his or her spouse during the same tax year.

In addition to the requirements mentioned previously, your dependent has to be:

• a relative to you (or your spouse if you are filing a joint return) in one of the following ways:

Child	Mother	Aunt
Stepchild	Grandparent	Son-in-law
Grandchild	Stepfather	Daughter-in-law
Brother	Stepmother	Father-in-law
Sister	Nephew	Mother-in-law
Stepbrother	Niece	Brother-in-law
Stepsister	Uncle	Sister-in-law
Father		

or

- an individual who for the tax year has shared your home as his or her principal home, and has been considered a member of your household; or
- a cousin (or other descendant of your uncle or aunt) who is receiving institutional care as a result of a physical or mental disability, and was a member of your household before receiving the institutional care.

Note: When the terms nephew, niece, uncle or aunt are used, they mean a direct relative of yours. You can claim your uncle, but you cannot claim your uncle's spouse as a dependent. Similarly, you cannot claim your spouse's uncle as a dependent, only your spouse can.

A child who is under age 19 at the end of the year (or age 24 and a full-time student) and lived with you for more than half the year can be considered a dependent even if they have more income than is otherwise allowed.

Disabled Dependent Child Exemption

In addition to the dependent exemption, you are entitled to another exemption for a child who is disabled. If your child is disabled and you qualify for this additional exemption, place an "X" in the "Mark if Disabled" column in the same row you listed your disabled child, and add an additional exemption to your total on line 6c, columns A or B.

You are allowed this disabled child exemption if you meet all of the following requirements:

- You provide more than half the disabled child's support.
- Your home is the disabled child's principal home.
- The disabled child has a permanent disability constituting a disability to 50% or more of the body as a whole. Deafness and blindness do not meet this requirement.
- A licensed physician has certified the child's disability.

If this is the first year that you are claiming the additional exemption for this child, you need to include a physician's certification of this qualifying disability with your tax return.

This physician's certification filed with us during the first year of eligibility remains in effect in subsequent years, and we do not require you to file it again until the circumstances of your disabled child change.

Line 6d

Add lines 6a through 6c and enter the total on this line. If you are married filing separately on the same form, use columns A and B. If you are claiming dependent exemptions, you can allocate these exemptions to either spouse. If your child is disabled and you are claiming an additional exemption for this disabled child, the spouse claiming that dependent also has to claim the additional exemption.

STEP 3. FEDERAL INCOME AND FEDERAL ADJUSTED GROSS INCOME (LINES 7-38)

► Are you ready?

• Fill out your 2017 federal tax return.

Lines 7 through 38a

Your income on your Montana tax return begins with your federal adjusted gross income. On lines 7 through 38, enter the amount corresponding to your federal tax return Form 1040, 1040A, or 1040EZ. If you are married and filed your federal tax return jointly with your spouse but are now filing a separate Montana tax return, apply the following rules as

Page 4

you allocate the income and deductions between you and your spouse:

- If you are married and filing separately with your spouse on the same form or on separate forms, you must each report your own adjusted gross income. You cannot arbitrarily assign income from one spouse to another.
- Income from wages, salaries, bonuses, commissions and other income that is earned from providing personal services as an employee or as an independent contractor should be reported by the spouse who earned it.
- Income such as rents, royalties, dividends and interest should be reported by the spouse who owns the property from which the income was earned. If you and your spouse jointly hold the property, you split the income equally between both spouses unless you and your spouse can show a different proportional ownership.
- Income from your or your spouse's ownership in a sole proprietorship (federal Schedules C or F), partnership, S corporation or trust should be reported by the spouse who is the owner.

If you were required to complete and include a federal schedule for any of the items on these lines, also include those schedules when you submit your Montana tax return.

Detailed instructions for lines 7 through 38a are not provided for all lines. You need to refer to your federal income tax instructions for detailed information about how to complete these lines. Selected lines have been identified in these instructions to provide additional information about specific Montana tax details.

Line 9 – Ordinary Dividends

Enter the total ordinary dividends that you reported on your federal Form 1040, line 9a or Form 1040A, line 9a. Montana taxes all dividends as ordinary dividends and does not have a specific qualified dividend tax rate.

Line 10 – Taxable Refunds, Credits or Offsets of State and Local Income Taxes

Enter the same amount that you reported on your federal tax return. You need to include your state tax refund here and then report it as a subtraction from income on Form 2, Schedule II, line 6, to calculate your Montana adjusted gross income.

Line 12 – Business Income or (Loss)

Enter in the box labeled "NAICS" your North American Industry Classification System principal business or professional activity code. This code is located in Box B on your federal Schedule C or C-EZ. If you are reporting your income or loss from more than one Schedule C or C-EZ on line 12, enter the NAICS code for the business that recorded the greatest amount of gross income from sales. For further information, visit *https://www.census.gov/eos/ www/naics/*.

Line 13 – Capital Gain or (Loss)

Enter the same amount of your capital gain or loss that you reported on your federal income tax return. For married taxpayers filing separate Montana tax returns, allocate the amount of gain or loss shown on the joint return between the spouses. The amount of capital gain or loss is reported by the spouse who owned the property that resulted in the gain or loss. If the property is jointly owned by both spouses, split that gain or loss equally, unless you and your spouse have a different proportional ownership.

Lines 15a and 15b – IRA Distribution

Enter the same amount of your IRA distribution that you reported on your federal tax return. If your Montana basis for your IRA is different from your federal basis, adjust your taxable amount on Form 2, Schedule I, line 15 or Schedule II, line 35. A portion may be exempt from Montana tax. Complete Form 2, Worksheet IV, on page 45, to determine if you are entitled to a partial exemption.

Lines 16a and 16b – Pensions and Annuities

Enter the same amount of your pension and annuity income that you reported on your federal tax return. However, a portion may be exempt from Montana tax. Complete Worksheet IV, on page 45, to determine if you are entitled to a partial exemption.

Line 17 – Rental Real Estate, Royalties, Partnerships, S Corporations, Trusts

Enter the same amount of your income or loss that you reported on your federal Schedule E. For married taxpayers filing separate Montana returns, the amount of gain or loss is reported by the spouse to whom it is attributable. If the gain or loss is not clearly attributable to one spouse, split the amount equally.

Line 19 – Unemployment Compensation

Enter the same amount of the unemployment compensation that you reported on your federal tax return. Unemployment compensation is exempt from Montana tax. Exclude this same amount by reporting it on Form 2, Schedule II, line 3.

Line 20b – Taxable Social Security Benefits

Enter the amount of the taxable social security benefits that you reported on your federal tax return.

Your Montana taxable amount may be different than your federal taxable amount because of Montana adjustments. First, Montana grants a partial exemption for pension and annuity income to some taxpayers. Second, the state uses the adjusted gross income after Montana additions and subtractions, including the exemption amount, to determine the taxable and excludable portion of your benefits. These adjustments to your taxable amount of benefit must be reported on Schedule I and II.

If you qualify for the partial exemption amount, use Worksheet IV on page 45 and report it on Schedule II, line 11. You have to complete all the lines of Schedule I and II when applicable, except Line 5 of schedule I and Line 23 of Schedule II, to find out if you have Montana additions or subtractions reportable on Schedule I and II (including any partial exemption amount). If you do, complete Worksheet VIII on page 48 to determine this difference and report it on Schedule I, line 5 if your taxable amount is higher, or on Schedule II, line 23 if your taxable amount is lower.

Line 24 – Educator Expenses

Report on the Montana return the same amount reported on federal Form 1040, line 23 or Form 1040A, line 16.

Line 26 – Health Savings Account Deduction

Enter the same amount of federal health savings account contributions that you reported on your federal tax return. Be careful not to confuse this deduction with the Montana Medical Care Savings Account exemption that you might report on Form 2, Schedule II, line 18.

Line 33 – IRA Deduction

Enter the same IRA deduction that you reported on your federal tax return. You do not have to recompute the allowable deduction if you filed a joint federal tax return but are filing separate Montana tax returns.

Line 34 – Student Loan Interest Deduction

Enter the same amount of the student loan interest deduction that you reported on your federal tax return. You are allowed this deduction even if you filed a joint federal return but are filing separate Montana tax returns.

Line 35 – Tuition and Fees

Report on the Montana return the same amounts reported on federal Form 1040, line 34 or Form 1040A, line 19.

Line 37

Add lines 24 through 36 and enter the result on this line. Include in your total any write-in adjustments that you made on your federal income tax return. Refer to your federal instructions for a description of the allowable federal writein adjustments.

Federal Write-Ins Checkbox

Mark this box if either spouse included federal write-in adjustments in the total on line 37.

Line 38a – Federal Adjusted Gross Income

If you are filing single (filing status 1), married filing jointly (filing status 2), or head of household (filing status 4), enter the amount from line 38 in line 38a. If you are using the same filing status on your federal tax return, this amount should correspond to the amount of the federal adjusted gross income that you reported on your federal tax return Form 1040, 1040A, or 1040EZ.

If you are filing married filing separately on separate forms (filing status 3b), or married filing separately and spouse is not filing (filing status 3c), enter the amount from line 38, column A on line 38a. Depending on what filing status you chose on your federal tax return, this amount may correspond to the amount of federal adjusted gross income that you reported on your federal tax return. In any circumstance, your federal adjusted gross income reported on your Montana tax return plus your spouse's federal adjusted gross income reported on a separate Montana tax return, or that is not reported, should correspond to the amount of your combined federal adjusted gross income that you reported for federal income tax purposes.

If you are filing married filing separately on the same form (filing status 3a), combine the amounts on line 38, columns A and B, and enter the result on line 38a. This combined amount should correspond to the amount of federal adjusted gross income that you reported on your federal tax return Form 1040, 1040A, or 1040EZ.

V Did you...?

- Fill in lines 15a, 16a, and 20a if they apply.
- Include all of your federal income, even if you are a nonresident or part-year resident.
- Report your 1099 information in the correct column if your filing status is married filing separately on the same form.
- If filing electronically, save the tax information that you entered.

STEP 4. MONTANA ADJUSTED GROSS INCOME AND TAXABLE INCOME (LINES 39-45)

► Are you ready?

- Fill out Schedule I if you have Montana additions.
- Fill out Schedule II if you have Montana subtractions.
- Fill out Schedule III if you will be itemizing your deductions.

Line 39 – Montana Additions to Federal Adjusted Gross Income

You may need to add additional items of income to your federal adjusted gross income in order to arrive at your Montana adjusted gross income. Complete Form 2, Schedule I, to determine the amount of additions to enter on this line. Refer to page 14 for a detailed explanation of these additions.

Line 40 – Montana Subtractions from Federal Adjusted Gross Income

You may be eligible to subtract items of income from your federal adjusted gross income in order to arrive at your Montana adjusted gross income. Complete Form 2, Schedule II to determine the amount of your subtractions that you need to enter on this line. Refer to page 16 for a detailed explanation of these subtractions.

Line 41 – Montana Adjusted Gross Income

Add lines 38 and 39, then subtract line 40; enter the result on this line. This is your Montana adjusted gross income.

Caution: Do not include in your calculation the amount that you reported on line 38a.

Line 42 – Standard or Itemized Deductions

In most cases, your state income tax will be less if you take the larger of either your itemized deductions or the standard deduction.

When you claim your standard deduction or itemized deductions, remember to mark the box on line 42 that identifies which method you are using. If you do not mark the appropriate box, it will delay the processing of your return.

When you and your spouse file separately on the same form or on separate forms, you both have to use the standard deduction or itemize your deductions. You cannot use two different methods. If one spouse itemizes, the other one will be deemed to be itemizing as well.

• Standard Deduction

To calculate your standard deduction, complete Worksheet V on page 46.

• Itemized Deductions

To figure your itemized deductions, complete Form 2, Schedule III. You can find the instructions on page 23.

Line 44 – Exemption

You are entitled to at least one exemption (your own). Multiply \$2,400 times the number of exemptions that you claimed on line 6d and enter the result on this line.

Line 45 – Taxable Income

To compute your taxable income, subtract line 44 from line 43 and enter the result on this line.

🗸 Did you...?

- Mark the correct box on line 42 to claim either the "standard deduction" or "itemized deductions."
- If filing electronically, save the tax information that you entered.

STEP 5. TAX, NONREFUNDABLE CREDITS AND RECAPTURE (LINES 46-54)

► Are you ready?

- Fill out Schedule IV if you are a nonresident or part-year resident.
- Fill out Schedule V if you are entitled to any nonrefundable credits.

Line 46

Compute your tax using the following tax table. The table is also on Form 2, page 4.

2017 Montana Individual Income Tax Table				
If Your Taxable Income Is More Than	But Not More Than	Multiply Your Taxable Income By	And Subtract	This Is Your Tax
\$0	\$2,900	1% (0.010)	\$0	
\$2,900	\$5,200	2% (0.020)	\$29	
\$5,200	\$7,900	3% (0.030)	\$81	
\$7,900	\$10,600	4% (0.040)	\$160	
\$10,600	\$13,600	5% (0.050)	\$266	
\$13,600	\$17,600	6% (0.060)	\$402	
More Tha	n \$17,600	6.9% (0.069)	\$560	

Line 47 – Capital Gains Tax Credit

You can claim a capital gains tax credit against your Montana income tax of up to 2% of your net capital gains. Your net capital gains is the amount you reported on line 13 less any amounts reported on Schedule II, line 26, line 29 or any capital gains included in the amount on line 35. This credit is nonrefundable--it is applied directly against your income tax liability and it cannot reduce this liability below zero. This credit is applied before any other credits and cannot be carried back or carried forward.

If you are a nonresident or a part-year resident, you must apply this credit to your Montana income tax that you computed on line 46 as though you were a resident.

If you are married and you and your spouse are filing separately on the same form or on separate forms, you each need to calculate your capital gains tax credit.

Line 48 – Resident Tax After Capital Gains Tax Credit

Complete line 48 if you are a resident, nonresident or a part-year resident.

If you are a resident, this is your resident tax after the capital gains tax credit. Skip line 48a and go to line 49.

If you are a nonresident or a part-year resident, go to line 48a.

Line 48a – Nonresident, Part-Year Resident Tax After Capital Gains Tax Credit

If you are a nonresident or a part-year resident, go to Form 2, Schedule IV, to calculate your nonresident, part-year resident tax after the capital gains credit. Enter the result of this calculation on this line. See the instructions for Schedule IV on page 27.

Line 49 – Tax on Lump-Sum Distributions

If you qualify on your federal return for special averaging of your lump-sum distribution and have not included it as ordinary pension income in federal adjusted gross income, you must pay Montana income tax on this distribution. Your Montana tax liability on the lump-sum distribution is 10% of the federal tax calculated on federal Form 4972. Part-year residents must calculate the tax on all lump sum distributions received while residing in Montana. Include a copy of federal Form 4972.

Line 50 – Total Tax

If you are a resident, add lines 48 and 49; enter the result on this line. If you are a nonresident or part-year resident, add lines 48a and 49; enter the result here.

Line 51 – Total Nonrefundable Credits

Enter the amount from Schedule V, line 23, but do not enter an amount larger than the amount on line 50. This is your total nonrefundable credits.

Line 52 – Recapture Taxes

Some statutes that allow deductions and tax credits have provisions requiring a recapture of the tax benefit you received in an earlier tax year (if you do not meet certain requirements in subsequent tax years). If you must report a recapture, report the appropriate two-letter code and amount on this line. The four possible recapture taxes are:

• BD – Biodiesel/Biolubricant Production Facility, Biodiesel Blending and Storage, and Oilseed Crushing Credit Recapture Tax

If you previously claimed any of the tax credits for biodiesel or biolubricant production, biodiesel blending and storage, or oilseed crushing, and have ceased operations for a period of 12 consecutive months within five years of claiming the credit, the credit is subject to recapture. On this line, enter the amount of your biodiesel/biolubricant production facility, biodiesel blending and storage, or oilseed crushing credit recapture tax and enter the code 'BD' in the space indicated.

• EC – Endowment Credit Recapture Tax

If you previously claimed an endowment credit for a gift that you contributed to a qualified endowment and you now have received the gift back, you must recapture that previous credit to the extent it reduced your income tax liability in a previous year and to include in your income any amounts that you previously deducted as an itemized deduction. On this line, enter the amount of your endowment credit recapture tax and enter the code 'EC' in the space indicated. If, in addition to your recapture tax, part of the amount that is recaptured was claimed as a charitable contribution in a prior year, include in your income on Form 2, Schedule I, line 4 any recoveries of this prior year deduction that reduced your tax liability in the year of that deduction. Complete Worksheet IX to determine if you have to recapture any amount of your prior year deduction. You can get Worksheet IX at *revenue.mt.gov* or call us at (406) 444-6900.

• FE – Family Education Savings Account Recapture Tax

If you have a recapturable withdrawal from your family education savings account, you have to pay a 6.9% recapture tax on this withdrawal instead of including this withdrawal in your Montana adjusted gross income.

A recapturable withdrawal is a withdrawal that is not used to pay for qualified higher education expenses or for a withdrawal from your family education savings account within three years from the date you opened the account.

Multiply your recapturable withdrawal by 6.9%, enter the result on this line, and enter the code 'FE' in the space indicated. This is your family education savings account recapture tax.

• AB – Montana Achieving a Better Life Experience Recapture Tax

If you have a recapturable withdrawal from your Montana ABLE account, you have to pay a 6.9% recapture tax on this withdrawal instead of including this withdrawal in your Montana adjusted gross income.

A recapturable withdrawal is a withdrawal that is not used to pay for qualified disability expenses of the beneficiary of the account.

Multiply your recapturable withdrawal by 6.9%, enter the result on this line and enter the code 'AB' in the space indicated. This is your Montana ABLE account recapture tax.

If you are married filing separately on the same form and each spouse has a recapture, enter the amount and code in the appropriate column. If you are reporting more than one recapture in one column, enter the total recapture amount for both and the code for the higher recapture.

Main Form - Lines 55-62

STEP 6. PAYMENTS AND REFUNDABLE CREDITS (LINES 55-65)

Are you ready? You need:

- Information about payments you made for this tax year.
- To gather any Forms W-2, 1099 and/or Montana Schedules K-1 you received that show any tax withheld.
- To have Schedule V filled out if you are entitled to any refundable credits.

Line 55 – Montana Income Tax Withheld

Enter the amount of the Montana income tax withheld from your compensation and reported in Box 17 of your federal Form W-2, or in Box 12 of your federal Form 1099-R. When you claim Montana income tax withheld, you are required to include a copy of your withholding statements (federal Forms W-2 or 1099-R) with your return.

Income tax withheld as a result of an ownership interest in a pass-through entity or mineral royalty payments received cannot be reported on this line.

Line 56 – Montana Mineral Royalty Tax Withheld

Enter the amount of the Montana mineral royalty tax withheld from royalty payments received during the year. This is generally reported on federal Form 1099-MISC. Royalty payments made to owners of Montana mineral rights are subject to state tax withholding if certain thresholds are met. This amount is no more than 6% of your Montana royalty payments and should not be confused with the production taxes that are also subtracted from your royalty payments. If the mineral rights are held by a partnership, S corporation, estate or trust in which you have an ownership interest or from which you receive a distribution, enter the amount reported to you as your share of the withholding. Include a schedule detailing the calculation of your portion of the withholding and any supporting documents such as the Montana Schedule K-1 (issued to you by the entity) or a copy of the Form 1099 issued to the partnership, S corporation, estate or trust. For more information, visit revenue.mt.gov/home/businesses and select the General Tax Information/Special Programs tab.

Line 57 – Montana Pass-Through Entity Withholding

If you had an ownership interest in an S corporation, partnership or disregarded entity that had Montana source income and withheld Montana income tax, enter the amount here. This amount is reported to you on line 2c of the Montana Schedule K-1 issued by the entity and should not be confused with any Montana mineral royalty tax withheld passed through to you by the S corporation, partnership or disregarded entity.

Line 58 – Estimated Tax Payments

If you made estimated income tax payments for tax year 2017, enter the amount of these estimated tax payments. Include in this amount the 2016 refund that you requested us to apply to your 2017 estimated income tax payments. Do not include in this total any income taxes paid for a previous year since these are not estimated taxes paid for tax year 2017. You can view your payment history on TransAction Portal (TAP), at *revenue.mt.gov*.

Important

If you are married filing separately on the same form and made estimated payments, you might consider allocating the payments claimed by each spouse so that one spouse does not owe tax and the other is due a refund. You may wish to contact the department before filing your return to verify that estimated payments are applied to the intended spouse. Only estimated payments can be allocated. Withholding must be reported by the spouse whose name appears on the federal Forms W-2 or 1099.

Line 59 – Extension Payment

If you paid an extension payment on or before April 17, 2018, enter that amount on this line.

Line 60 – Refundable Credits

Your refundable credits are applied against your income tax liability with any unused credit refunded to you.

You may be eligible for one or more of the four refundable credits that are available on Montana tax forms. Complete Form 2, Schedule V, lines 24 through 26 to determine the amount of the refundable credits to enter on this line. Refer to the instructions on Montana tax credits on page 31 for a detailed explanation of these refundable credits.

Amended Return

Use lines 61 and 62 only when filing an amended tax return. If you are filing an original tax return, go to line 63.

Important: Do not forget to reenter your check-off contributions on line 69 if you still wish to contribute.

Line 61 – Payments with Original Return

Enter any payments made when you filed your original return and any subsequent payments that were applied to your 2017 tax liability. You can view your payment history on TransAction Portal (TAP), at *revenue.mt.gov*.

Line 62 – Previous Overpayment

Enter the overpayment you reported on line 72 of your previous return for the period. This includes refunds that may have been applied to another debt such as a prior tax year or child support debt and the overpayment amount you requested to be applied to your 2017 estimated tax payments.

The deduction of previous overpayment reported on line 72 from the total payments prevents the modification of overpayment that was carried over to the following period. If your amended return results in an additional overpayment, you will receive a refund. If your amended return results in additional tax due, you need to make an additional payment. If you would rather use any available carryover amount to offset additional tax, contact us or include a statement with your amended return. The use of any carryover amount may necessitate amending the return(s) of subsequent periods already filed.

Line 63 – Total Payments and Refundable Credits

Add lines 55 through 61, and then subtract line 62. Enter the result here. This is your total payments and refundable credits.

Line 64 – Tax Due

If line 54 is greater than line 63, subtract line 63 from line 54. This is your tax due.

Line 65 – Tax Overpaid

If line 63 is greater than line 54, subtract line 54 from line 63. This is your tax overpaid.



For married taxpayers filing separately, when both taxpayers have an overpayment, the amount of each overpayment will be reported to the Internal Revenue Service. When one spouse owes and the other has an overpayment, the amount reported to the Internal Revenue Service will be the gross overpayment amount for the spouse with the overpayment before netting the two columns. For example, if spouse A has an overpayment of \$600 and spouse B owes \$200, the amount reported for spouse A on federal Form 1099-G will be \$600 even though the net refund check issued is \$400.

Many taxpayers will not find this result acceptable because it may affect their federal taxable income for the following year. See the instructions for line 58 for suggestions about reallocating estimated payments.

🗸 Did you...?

- Include any mineral royalty tax withheld on line 56; not line 55.
- If filing electronically, save the tax information that you entered.

STEP 7. PENALTIES, INTEREST AND CONTRIBUTIONS (LINES 66-70)

- ► Are you ready? You need:
- Information about payments you made for this tax year.

Line 66 – Interest on Underpayment of Estimated Taxes

You must pay your income tax liability throughout the year. You can make your payments through employer withholding, installment payments of estimated taxes, or a combination of both.

If you did not pay in advance at least 90% of your 2017 income tax liability (after applying your credits) or 100% of your 2016 income tax liability (after applying your credits), you may have to pay interest on the underpayment of your estimated tax.

You do not have to make estimated tax payments if at least 2/3 of your gross income is derived from farming or ranching operations. Mark the "2/3 farming gross income" box if this applies to you.

Mark the "estimated payments were made using the annualization method" box if you used the annualization method to make your estimated tax payments for 2017.

To calculate your interest, complete either Worksheet VII on page 47 or Form EST-I, 2017 Underpayment of Estimated Tax by Individuals, Estates and Trusts. This form is available at *revenue.mt.gov* or call us at (406) 444-6900.

Line 67 – Late File Penalty, Late Payment Penalty and Interest

Important

If you and your spouse are filing on separate returns, penalties and interest are based on the amount that each spouse owes. In order to simplify calculations for Form 2, married taxpayers filing separately on the same form will compute penalties and interest on the combined tax due. If both spouses owe additional tax, penalties or interest, they will receive individual Notices of Assessment for the amount they owe. When one spouse owes tax but the other is overpaid, penalties and interest are based on the unpaid tax after applying the overpayment from the other spouse.

• Late File Penalty

If you file before October 15, 2018, you do not owe late file penalty. This is also true if you are claiming a refund on your return.

If you file your return after October 15, you need to pay a late file penalty. The penalty is equal to 5% per month on the unpaid amount, up to 25% of your tax liability on line 64. The penalty is calculated from the extended due date until the tax is paid or the return is filed. The minimum penalty is \$50. If you and your spouse elect the filing status "married filing separately on the same form" and both of you owe tax, the late file penalty will be assessed to both of you.

• Late Payment Penalty

The late payment penalty is equal to 0.5% per month, calculated daily, on the unpaid amount from April 17, 2018, until it is paid. The daily rate is 0.0164%. Your late payment penalty will never exceed 12% (24 months x 0.5%) of the unpaid tax. Late pay penalty is automatically waived if you pay all the tax and interest with your return, or within 30 days of the first notice from the department.

• Interest

If you have not paid 100% of your income tax liability by April 17, 2018, you have to pay 4% annual interest, computed daily, on the amount you still owe. To calculate your interest, multiply the amount on line 64 by 0.01096% (0.0001096) times the number of days after April 17, 2018, that your tax is paid. Interest accrues from the original due date of your return.

If you owe more than one of the items listed above, enter each amount you owe onto the following worksheet:

Туре	Amount
Late file penalty	
Late payment penalty	
Interest	
Total	

Enter the total on line 67. (You may wish to keep this information as part of your records for future reference.)

Line 68 – Other Penalties

Include on this line any of the following other penalties if they apply to your situation. You can get a copy of any of these forms at *revenue.mt.gov* or call us at (406) 444-6900.

• First-Time Home Buyer Savings Account 10% Penalty

If you withdrew funds from your first-time home buyer savings account for purposes other than to pay for eligible costs for the purchase of a singlefamily residence, you must pay a 10% penalty on this withdrawal unless the withdrawal is on the last business day in December. Complete the penalty calculation on Montana Form FTB, 2017 First-Time Home Buyers Savings Account. Enter the amount of the penalty on this line and include a copy of Form FTB with your tax return.

Medical Care Savings Account 10% Penalty

If you withdrew funds from your medical care savings account for purposes other than to pay for eligible medical costs, you must pay a 10% penalty on this withdrawal unless you made this withdrawal on the last business day in December. Complete the penalty calculation on Montana Form MSA, 2017 Medical Care Savings Account. Enter the amount of the penalty on this line and include a copy of Form MSA with your tax return.

• Farm and Ranch Risk Management Account 10% Penalty

If you have not distributed your deposits and income from your farm and ranch risk management account within five years, they are considered distributed. You must pay a 10% penalty on the amount of tax due on this amount that is considered distributed. On this line, enter the amount of your farm and ranch risk management account 10% penalty.

If you need to pay more than one of the penalties listed above, enter on line 68 the sum of your other penalties.

Line 69 – Montana Voluntary Check-Off Contribution Programs

Per Montana law, you can use your tax return to donate any amount to the following programs. Your contribution will increase the amount you owe or reduce the amount of your refund. If you are amending your return, your original donations to check-off programs no longer apply. You can confirm or modify your contributions by checking the boxes or entering the dollar amount you wish to donate.



Line 69a – Nongame Wildlife Program

Your contributions to this program are used to ensure the well-being of Montana's watchable wildlife species, such as eagles, herons, bluebirds, great horned owls, loons, chipmunks, pikas, flying squirrels and painted turtles.



Line 69b – Child Abuse Prevention Program

Your contributions to this program fund services and activities related to the prevention of child abuse and neglect. In addition, if you enclose a separate check with your timely filed return, you are allowed to take an itemized deduction for the amount of the contribution on the tax return you are filing with this contribution.



Line 69c – Agriculture Literacy in Montana Schools Program

Your contributions to this program fund the development and presentation of educational programs. This program ensures Montana's young people have a better understanding of agriculture in our state and how it relates to the rest of the world.



Line 69d – Montana Military Family Relief Fund

Your contributions to this program help provide funding for grants that aid Montana families in defraying the costs of food, housing, utilities, medical services, and other expenses when a wage earner has been called to active military duty.

Line 70 – Total Penalties, Interest and Contributions

Add lines 66 through 69 and enter the result on this line. This is your total penalties, interest and check-off program contributions.

- 🖌 Did you...?
 - Check that you confirmed or modified your contributions to check-off programs if you are filing an amended return?
 - If filing electronically, save the tax information that you entered.

STEP 8. AMOUNT YOU OWE OR YOUR REFUND (LINES 71-74)

- ► Are you ready?
- Gather the routing and account number for your checking or savings account if you will be receiving a refund and would like the money to be direct deposited.

Line 71 – Amount You Owe

If you have tax due (amount on line 64), add lines 64 and 70 OR, if you have a tax overpayment (amount on line 65) and it is less than line 70, subtract line 65 from line 70. Enter the result here.

Married taxpayers filing separately on the same form should determine the amount to report on this line as follows:

- If both taxpayers have tax due (line 64)
 - Add both spouses' tax due amounts to the total on line 70, and enter the result on this line.
- If one taxpayer has tax due (line 64) and the other has a tax overpayment (line 65)
 - Compare the two amounts and:
 - If the tax due is greater than the tax overpaid, subtract line 65 from line 64, add the result to the amount on line 70, and enter the total on this line.
 - If the tax overpaid is greater than the tax due, subtract line 64 from line 65 and compare the result to the amount on line 70. If the remaining overpayment is less than the amount on line 70, subtract the overpayment from line 70 and enter the result on this line. Otherwise, go to line 72.
- If both taxpayers have a tax overpayment (line 65)
 - Add both spouses' tax overpayment amounts and compare the total to line 70.
 - If the combined overpayment of tax is less than the amount on line 70, subtract the overpayment from line 70 and enter the result on this line.
 - If the combined tax overpayment is greater than the amount on line 70, proceed to line 72.

You can pay the amount you owe by:

- Electronic funds withdrawal when e-filing your joint federal/state tax return. You can schedule your withdrawal for a later date.
- E-check or credit/debit card—visit revenue.mt.gov and click on TransAction Portal (TAP) or Income Tax Express (ITE) e-payment services.
- Personal check, money order or cashier's check be sure to include the payment voucher available at *revenue.mt.gov*, or call us at (406) 444-6900 to request a voucher. Make your check payable to the Montana Department of Revenue, sign your check, and write your social security number and "Tax Year 2017" on the memo line.

Note: We may need to adjust your payment if it is not in U.S. funds.

Interest and late payment penalties will be assessed on any amount not paid when due.

If you cannot pay the entire amount that you owe with your tax return, we encourage you to file your return on time and pay as much as possible. By filing and paying as much as you can by April 17, 2018, you may not have to pay a late file penalty and you can reduce the amount of your late payment penalty and interest. If you need to establish a payment plan, call us at (406) 444-6900 as soon as possible to discuss your payment options and make arrangements.

Line 72 – Your Overpayment

If you have a tax overpayment (amount on line 65) and it is greater than line 70, subtract line 70 from line 65 and enter the result on this line.

Married couples filing separately may have a combined overpayment. This results when either both spouses report a tax overpayment (line 65), or one spouse reports a tax overpayment (line 65) that is greater than the other spouse's tax due (line 64). If this is true for you, and the combined overpayment is greater than the amount on line 70, subtract line 70 from the combined overpayment and enter the result on this line.

Line 73

Enter the amount of your overpayment from line 72 that you want to be applied to your 2018 estimated taxes.

Line 74 – Your Refund

Subtract line 73 from line 72 and enter the result on this line. This is the amount of your refund.

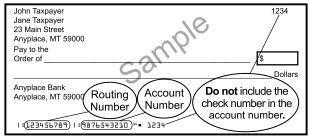
If you would like to use direct deposit, enter your financial institution's routing number (RTN#) and your account number (ACCT#) in the space provided. Your routing number is nine digits and your account number can be up to 17 characters, including numbers and letters. Mark whether your account is a checking or savings account and if your refund will go to a bank outside of the United States and its territories (Midway Islands, Puerto Rico, American

Samoa, U.S. Virgin Islands, Federated States of Micronesia and Guam).

If you and your spouse are due a refund, each of you will get a direct deposit.

If your financial institution does not accept the direct deposit, we will mail you a refund check. If both you and your spouse are due a refund, you will each receive a refund check.

A sample of a personal check is provided for your reference.



Did you...?

- Check your return to ensure you have no mathematical errors.
- Make sure that your refund or amount due is reported on the correct line.
- If filing electronically, save the tax information that you entered.

STEP 9. SIGN, ASSEMBLE AND FILE YOUR RETURN

Sign Your Return

Your tax return is not complete unless you sign it. If your filing status is married filing jointly or married filing separately on the same form, your spouse must also sign. Incomplete returns cannot be processed and require us to contact you for additional information. If you have someone prepare your return, you are still responsible for the correctness of the return. If you are filing a joint return as a surviving spouse, see FAQ ⁽¹⁾ on page 41.

Electronic Return Signatures

If you are filing your return electronically, you do not have to actually sign your return. The act of filing your return electronically signifies your declaration, under the penalty of false swearing, that:

- You are the taxpayer identified in the return; and
- The information in the return is true, correct and complete.

Your filing electronically, with this declaration, is your signature.

Daytime Phone Number

Providing your daytime phone number may help speed the processing of your return. We may have questions about items on your return and if you are able to answer our questions over the phone, we may be able to continue processing your return without mailing you a letter. If you are filing a joint return, you can enter either your or your spouse's daytime phone number.

Paid Preparer

Anyone you pay to prepare your return must sign it and include his or her Preparer Tax Identification Number (PTIN) in the space provided. Preparers should have a PTIN, but the preparer's Social Security Number (SSN) may be used when the paid preparer does not have a PTIN. The paid preparer must also include his or her firm's Federal Employer Identification Number (FEIN), if applicable. The preparer must give you a copy of the return for your records. Someone who prepares your return but does not charge you should not sign your return or include their PTIN or SSN.

Third Party Designee

If you want to allow your preparer, friend, family member, or any other person you choose to discuss your 2017 tax return with the department, mark the "Yes" box in the bottom of the signature block. You also need to enter your designee's printed name and phone number. If you are married filing separately on the same form or filing a joint return, review the following instructions carefully.

- If you and your spouse are filing separately on the same form, and the "Yes" box is marked, each of you is authorizing us to discuss the return with the third party designee to answer any questions that arise while we are processing your 2017 tax return.
- If you are filing a joint return, you are automatically authorizing us to discuss the joint return with either spouse, but you still need to complete the third party designee section if you wish to allow another person, such as a tax preparer, to discuss your return with us.

If you do not complete the third party designee section according to these instructions, we cannot discuss your return with another person. By completing this section, you are authorizing the designee to:

- Give us any information that is missing from your return;
- Call us for information about the processing of your return or the status of your refund or payment(s); and
- Respond to notices from us about math errors, offsets and return preparation.

You are not authorizing the designee to discuss any other tax year, receive any refund check, bind you to anything or otherwise represent you before us. If you want to expand the designee's authorization, view information about granting someone power of attorney at *revenue.mt.gov*.

The authorization automatically ends no later than the due date (without regard to extensions) for filing your 2018 return. This is April 15, 2019, for most people.

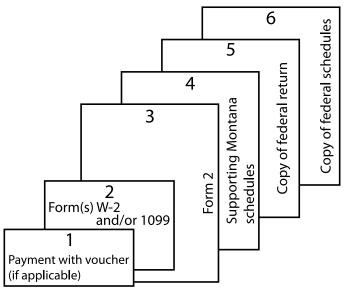
For additional information, see FAQ **5** on page 39.

Assemble Your Return

If you are filing your return on paper, include all Forms W-2 and 1099 reporting Montana withholding you were issued.

If you forget to send your Forms W-2 or other withholding forms with your return, do not send them separately or with another copy of your tax return. Wait until we request them from you.

If you are filing your return on paper, you must include any applicable federal forms and schedules we requested on the return. You do not need to provide us with your entire federal return when you file your Montana return unless you are a nonresident or part-year resident. However, you should retain your federal return in your tax records and be able to provide it to us upon request. Assemble your return, without using staples, in the following order:



Please Do Not Use Staples

File Your Return

We encourage you to e-file your tax return. To see your e-filing options, see FAQ **1** on page 40 or visit *revenue. mt.gov.* If you choose to file your return on paper, you need to mail your return to us.

If your tax return does not include a payment or shows you are due a refund, mail your tax return to the following address:



Montana Department of Revenue PO Box 6577 Helena. MT 59604-6577

If your tax return includes a payment, mail your tax return and check to the following address:



Montana Department of Revenue PO Box 6308 Helena, MT 59604-6308

Did you...?

- Get a confirmation that your Montana return was accepted, if you are filing electronically.
- Sign your tax return if you are filing on paper. Have your spouse sign the return if you are married filing a joint return or filing separately on the same form.

- Fill out the third party designee section if you want to allow someone else to discuss your return with us.
- Include all schedules that support information on your tax return. You do not need to include blank schedules or any worksheets.
- If filing electronically, save the tax information that you entered.

SCHEDULE I – MONTANA ADDITIONS TO FEDERAL ADJUSTED GROSS INCOME

- ► Are you ready? You need:
- Supporting documents for items on Schedule I that apply to you, such as:
 - Worksheet II if you received a federal tax refund in 2017 and you itemized deductions on your 2016 Montana tax return.
 - Worksheet VIII showing the amount of your social security benefits taxable to Montana.

Line 1 – Interest and Mutual Fund Dividends from Other States' State, County, or Municipal Bonds

Enter the interest and mutual fund dividend income that you received from bonds and obligations of another state, territory, or political subdivision of another state (county, municipality, district, etc.).

Line 2 – Dividends Not Included in Federal Adjusted Gross Income

Enter the amount of any dividends that you received that are not already included in your federal adjusted gross income.

Line 3 – Recovery of Federal Income Tax Paid in 2016

If you received a 2016 federal income tax refund in 2017 and you claimed federal income taxes paid as an itemized deduction on your 2016 Montana tax return, you may need to report a portion or all of your federal refund as income on your 2017 Montana tax return.

To the extent that the federal tax deduction that you claimed on your 2016 Montana tax return reduced the amount of your 2016 Montana income tax liability, any subsequent refunds from this deduction are considered income in the year that you received them.

You need to complete Worksheet II, Tax Benefit Rule for Federal Income Tax Refund, on page 44 to determine whether your federal income tax refund is taxable in 2017, unless one of the following scenarios applies to you:

• If you claimed the Montana standard deduction when you filed your 2016 Montana return (instead of itemized deductions) in 2017, none of your federal income tax

- Your deduction for federal taxes paid in 2016 may have been limited on your Montana tax return to \$5,000 (\$10,000 if filing a joint return). Because of this limitation, your refund may or may not be taxable. A simple way to check this is to subtract the refund that you received in 2017 from the total federal income taxes paid in 2016 (Form 2, Schedule III, lines 7a through 7d).
 - If the result is more than \$5,000 (\$10,000 if you filed a joint return), none of the refund is taxable and you do not need to complete Worksheet II.
 - If the result is less than \$5,000 (\$10,000 if you filed a joint return), complete Worksheet II to determine whether your federal income tax refund is taxable.

If you and your spouse filed your federal tax return jointly and are now filing your Montana tax return separately, you each need to complete a separate tax benefit rule worksheet. Prorate your federal income tax refund between you and your spouse by applying the ratio of your 2016 federal income tax deduction to the total federal tax deducted.

Line 4 – Other Recoveries of Amounts Deducted in Earlier Years that Reduced Montana Taxable Income

If in 2017, you received a reimbursement of an amount that you previously deducted on your Montana tax return and this deduction originally reduced the amount of your Montana income tax liability in the year of the deduction, you may need to report as income a portion or all of the reimbursement that you received on your 2017 Montana tax return. For example, you may have recovered amounts from more than one year, such as a federal income tax refund from 2015 and a casualty loss reimbursement for a loss claimed as a deduction in 2016. To the extent that these deductions reduced your income tax liability in 2015 and 2016, you must include these reimbursements as income in 2017.

If you have a reimbursement from a prior year deduction other than your 2016 federal income tax refund, call us at (406) 444-6900 or visit *revenue.mt.gov* to get Worksheet IX, Tax Benefit Rule for Recoveries of Itemized Deductions.

Line 5 – Addition to Federal Taxable Social Security

Your social security benefits taxable to Montana may be different from the amount of taxable benefits that you reported on Form 2, line 20b. Determine your Montana taxable social security benefits by completing Worksheet VIII, Taxable Social Security Benefits, on page 48. Before you can complete your social security worksheet, you need to complete your partial pension and annuity income exemption worksheet, Worksheet IV, on page 45.

If, after you complete your social security worksheet, you find that your social security benefits taxable to Montana

are greater than those that you reported on Form 2, line 20b, enter that difference on this line. If your social security benefits taxable to Montana are less than those that you reported on line 20b, report that difference as a subtraction from federal adjusted gross income on your Schedule II, line 23.

Line 6 – Sole Proprietor's Allocation of Compensation to Spouse

If you are a sole proprietor reporting net income on your federal Schedules C or F, you have to report the full amount of your income in column A or B to determine your federal adjusted gross income on Form 2. However, if your spouse regularly and systematically provides substantial personal services in the operations of your business and is not paid a salary or wage, you can allocate a reasonable amount of compensation to your spouse. You need to base this allocation on an amount that is equivalent to the services that your spouse provides. It is considered taxable income to your spouse. This allocation will further reduce your taxable income as the sole proprietor of the business.

Services that your spouse provided for operating your household or services that are incidental to your operations cannot be used as a basis for allocation of income to your spouse. When you claim this addition to income, be prepared to provide us with verification of those services performed and the substantial contribution made by your spouse.

Report on this line the amount of income allocated to your spouse and report the offsetting subtraction on Schedule II, line 27 in your column.

Line 7 – Medical Care Savings Account Nonqualified Withdrawals

Your nonqualified withdrawal from a Montana medical care savings account is a withdrawal that you made during the tax year for any purpose other than to pay for eligible medical expenses or long-term care. Refer to Montana Form MSA for detailed instructions. Report any nonqualified withdrawals from your Montana medical care savings account as an addition to federal adjusted gross income on this line.

Please note that you may also be charged a penalty for making any nonqualified withdrawal. See the instructions for Form 2, line 68 and Montana Form MSA for more information on the Montana medical care savings account 10% penalty.

Line 8 – First-Time Home Buyer Savings Account Nonqualified Withdrawals

Your nonqualified withdrawal from a Montana first-time home buyer savings account is a withdrawal that you made during the tax year for any purpose other than to pay for the eligible cost of purchasing your single family residence. Refer to Montana Form FTB for detailed instructions. Report any nonqualified withdrawals from your Montana first-time home buyer savings account as an addition to federal adjusted gross income on this line. Please note that you may also be charged a penalty for making any nonqualified withdrawal. See the instructions for line 68 and Montana Form FTB for more information on the Montana first-time home buyer savings account 10% penalty.

Line 9 – Farm and Ranch Risk Management Account Taxable Distributions

A distribution from your Montana farm and ranch risk management account is taxable in either of the following situations:

- The distribution is from a fund that was previously excluded from Montana adjusted gross income as a farm and ranch risk management account deposit; or
- The distribution was not distributed within five years from the date the original deposit was made.

Refer to Montana Form FRM for detailed instructions. Report your Montana farm and ranch risk management account taxable distributions as an addition to federal adjusted gross income on this line.

You may also be subject to a penalty on your farm and ranch management account distribution if it is not distributed within five years from the date of the original deposit. See the instructions for line 68 for more information on the farm and ranch risk management account 10% penalty.

Line 10 – Addition for Dependent Care Assistance Credit Adjustment

If you claimed business expenses for providing dependent care assistance on your federal Schedules C, E or F and now are claiming the Montana dependent care assistance credits on Schedule V, line 16, you have to add the amount of the dependent care assistance expenses used to calculate your Montana dependent care assistance credits on Montana Form DCAC as an addition to federal adjusted gross income on this line.

Line 11 – Addition for Smaller Federal Estate and Trust Taxable Distributions

Differences between Montana's laws and the federal laws may mean that the Montana taxable distribution that you received from an estate or trust is greater than your federal taxable distribution from the same estate or trust. If so, the difference is an addition to federal adjusted gross income and you report it on this line.

Line 12 – Federal Net Operating Loss Carryover

The federal net operating loss carryover that you reported on your Form 2, line 21 may be different from the amount of your Montana net operating loss carryover. On this line, enter the amount of your federal net operating loss carryover from line 21 and then compute your Montana net operating loss carryover using Montana Form NOL. The Montana net operating loss carryover is reported on Schedule II, line 28.

Line 13 – Share of Federal Income Taxes Paid by Your S Corporation

If you are a shareholder in an S corporation that is required to pay a federal income tax on its income, add to your federal adjusted gross income that portion of your income that has been reduced by the federal income taxes paid by your S corporation. Refer to your federal Schedule K-1 to determine the amount of income that you must include as an addition to your federal adjusted gross income.

Line 14 – Title Plant Depreciation and Amortization

If you are taking a federal deduction for depreciation and amortization on a title plant, you have to add back to your federal adjusted gross income the amount of this depreciation and amortization when you determine your Montana adjusted gross income.

Line 15 – Other Additions

Enter any other additions to federal adjusted gross income not described in lines 1 through 14. Some examples of other additions include:

- You may have a passive or rental loss carryover that is larger for federal purposes than for Montana purposes because of differences in state and federal filings in prior years. If this results in a larger passive or rental income reportable on your Montana tax return, enter the additional amount here.
- You may have a larger capital loss carryover for federal purposes than for Montana purposes for a similar reason. If this results in larger reportable capital gains, enter the additional amount. Note that when computing your Montana adjusted gross income, you are allowed to carryover capital losses incurred prior to becoming a Montana resident or losses from activity in another state.

SCHEDULE II – MONTANA SUBTRACTIONS FROM FEDERAL ADJUSTED GROSS INCOME

- Are you ready? You need:
- Supporting documents for items on Schedule II that apply to you, such as:
 - Information about any federal interest or dividends from bonds, notes or obligations.
 - Worksheet IV if you have taxable income from a pension or annuity on line 15b or 16b.
 - $\circ\;$ Information about income from tips.
 - Information about your Montana medical savings account if you used the account this year.
 - Worksheet VIII showing the amount of your social security benefits taxable to Montana.

Schedule II, Lines 1-8

Line 1 – Exempt Interest and Dividends from Federal Bonds, Notes, and Obligations

If you received interest on United States government obligations and mutual fund dividends attributable to that interest, you can subtract these amounts from your federal adjusted gross income as long as they are included in your federal adjusted gross income on Form 2. In addition, if you received interest on obligations from U.S. territory or government agency obligations that are specifically exempt by federal law or any mutual fund dividends attributable to this interest, you can subtract these amounts from your federal adjusted gross income as long as they are included in your federal adjusted gross income on Form 2.

Interest on obligations that are only guaranteed by the United States government is not tax exempt. If you received interest or mutual fund dividends attributable to Government National Mortgage Association (Ginnie Mae) bonds, Federal National Mortgage Association (Fannie Mae) bonds, or Federal Home Loan Mortgage Corporation (FHLMAC) securities, you cannot subtract this interest or mutual fund dividends.

United States obligations that are exempt include:

- Series E, EE, F, G and H savings bonds
- U.S. treasury bills
- U.S. government notes
- U.S. government certificates

Refer to your federal Form 1099-DIV to determine what percentage of your dividends qualifies for this exemption.

Line 2 – Exempt Tribal Income

If you are an enrolled member who lives and works on the reservation governed by your tribe, you can subtract from your federal adjusted gross income all reservation source wages and income that you earned. If your wages or other income was earned from both reservation sources and nonreservation sources, you can exclude from your federal adjusted gross income only those wages or other income that you received while you lived and worked within the exterior boundaries of the reservation governed by your tribe. If you did not reside on your own reservation for the entire year, you can subtract only those wages or other income that you earned while you lived and worked on your own reservation.

If you reside outside the boundaries of the reservation governed by your tribe, or if you live on another reservation that is not governed by your tribe, there is no special exemption for income that you earn unless that income is derived directly from allotted or restricted lands that are held in trust by the United States.

Since the 2013 tax year, if **all** your income is exempt from Montana income tax as a tribal member, you no longer have to file a Montana income tax return, Form 2. In this case, you need to file Form ETM instead. If only **part** of your income is exempt from Montana income tax, you may need to file Form 2 with Form ETM, to report income that is not exempt. You are required to file Form 2 if your nonexempt income exceeds the filing thresholds mentioned in FAQ **1**.

Line 3 – Exempt Unemployment Compensation

If you received unemployment benefits from Montana or from another state, these benefits are exempt from Montana tax. If you reported taxable unemployment benefits on your Form 2, line 19, enter the same amount of these benefits on this line.

Line 4 – Exempt Workers' Compensation Benefits

Benefits received under the workers' compensation laws are not taxed by Montana. If you reported taxable workers' compensation benefits in your federal adjusted gross income, enter the amount of these benefits on this line.

Line 5 – Exempt Capital Gains and Dividends from Small Business Investment Companies

If you have capital gains or dividend income from an investment in a small business investment company (SBIC) included in your federal adjusted gross income, you are allowed to exempt these capital gains or dividends in arriving at your Montana adjusted gross income. In order for you to exempt this income, the SBIC has to meet the following conditions:

- The SBIC has to be organized for the purpose of diversifying and strengthening employment opportunities of companies in Montana.
- Within one year of being licensed by the federal Small Business Administration, 75% of the SBIC's investments have to be in manufacturing or timber companies located in Montana.
- The SBIC's manufacturing and timber companies have at least 50% of their employees working in Montana.

Line 6 – State Income Tax Refunds

If you are required to include your state income tax refund in your federal adjusted gross income on Form 2, line 10, you can exclude that amount on this line. Montana income tax refunds and income tax refunds received from another state are not taxable to Montana.

Line 7 – Recoveries of Amounts Deducted in Earlier Years That Did Not Reduce Montana Income

If you are required to include in your federal adjusted gross income any amounts that you recovered from a previous federal income tax deduction and if this previous deduction did not reduce your Montana income tax liability in the year of that deduction, you can subtract the amount of this recovery from your Montana adjusted gross income.

Line 8 – Exempt Military Salary of Residents on Active Duty

If you are a Montana resident receiving military compensation that is included in your federal adjusted gross income, you can use this line to subtract your basic, special and incentive pay from your federal adjusted gross income that you receive from serving on active duty as a member of the regular armed forces, or as a member of the National Guard under Title 10 USC orders.

If you receive wages under the combat zone exclusion that are not included in your Form W-2, Box 1, it will not be included in your federal adjusted gross income, so do not subtract that pay again. Do not include this amount on this line. However, if you are a commissioned officer who could not exclude all of your wages received under the combat zone exclusion because it exceeded the highest rate of enlisted pay for each part of the month you served in a combat zone or were hospitalized as a result of your service there, you may include the additional combat pay that was included in your federal adjusted gross income on this line.

If you are a Reserve member, include on this line the salaries you received when on active duty in the regular armed forces. Compensation received when completing your annual training and inactive duty trainings is not deductible and must not be included on this line.

If you are a member of the National Guard, you can add to this line your compensation received under Title 10 orders, or as part of a homeland defense activity as defined in 32 USC 901, or as part of a contingency operation as defined in 10 USC 101. Compensation received for completing your annual training, inactive duty trainings or when you engaged in "active Guard and Reserve duty" as defined in 10 USC 101, is not deductible and must not be included on this line.

Do not add any retirement, retainer, equivalent pay or allowances on this line.

If you claim this exemption, include verification of your military status (such as your military orders) with your income tax return. Contact the department or visit *revenue*. *mt.gov* for more information.

Line 9 – Exempt Income of Nonresident Military Servicepersons

If you are a nonresident of Montana, living in Montana solely to comply with your military orders, you are not a Montana resident and your military compensation is not considered Montana source income and is not taxable to Montana. On this line, subtract the military compensation that you included in your federal adjusted gross income on Form 2, line 7.

If you received any other income that is considered Montana source income (such as wages for civilian services performed in Montana or Montana business income), this income is taxable. Complete a Montana tax return and report both your Montana source and non-Montana source income and then prorate your Montana tax liability on Form 2, Schedule IV.

If you are the nonresident spouse of a nonresident military serviceperson and are in Montana solely to be with your military spouse who is serving in compliance with military orders, you may be covered under the Military Spouse Residency Relief Act and your compensation for personal services in Montana may be taxable only by your home state. Contact us or visit *revenue.mt.gov* for more information.

Line 10 – Exempt Life Insurance Premiums Reimbursement for National Guard and Reservist

If you are a Montana National Guard member or Reservist who is serving on active duty in a contingency operation and you were reimbursed by the U.S. Department of Defense for the life insurance premiums that you paid for benefits under the service members' group life insurance program, you do not have to add the Department of Defense reimbursement when you figure your Montana tax. To the extent this federal reimbursement is taxable to you for federal and Montana income tax purposes, it has already been included in your federal adjusted gross income.

An adjustment to your federal adjusted gross income is needed if you also received a premium reimbursement from the Montana Department of Military Affairs for additional life insurance premiums you paid (up to \$17.50 a month). The Montana reimbursement is taxable income for federal income tax purposes but it is exempt for Montana income tax purposes, so you can deduct these reimbursements from your federal adjusted gross income in arriving at your Montana adjusted gross income.

Line 11 – Partial Pension and Annuity Income Exemption

If you have reported taxable retirement income on your Form 2, lines 15b and/or 16b, you may be entitled to a partial exemption of this income. Before you determine if any of this retirement income is excluded, first determine if any of this income is from Tier II Railroad Retirement benefits. If so, your Tier II benefits are 100% exempt from Montana taxation. Exclude your entire taxable Tier II Railroad Retirement benefits on Schedule II, line 24. Any remaining amount of pension and annuity income is then used to determine the partial pension and annuity income exemption.

Distributions of your retirement income that are considered early or premature according to federal regulations do not qualify for the retirement income exemption, regardless of whether or not payment of the federal 5% or 10% additional tax was required.

If you received a disability pension, which is identified as a distribution code 3 on your federal Form 1099-R, do not include this disability pension in the total amount of pension when determining your partial pension exclusion. Go to line 13 and use the instructions to determine your partial retirement disability exclusion.

If you received retirement income other than Tier II Railroad Retirement benefits or premature distributions and early withdrawals, complete Worksheet IV on page 45 to determine the amount of your exemption. Your retirement exemption is limited to the lesser of your taxable retirement income that you have received or \$4,110, as long as your federal adjusted gross income is \$34,260 or less and you are filing as a single taxpayer, filing jointly with your spouse and only one of you has taxable retirement income, or filing as head of household. If you are filing jointly with your spouse, both of you have retirement income, and your federal adjusted gross income is \$34,260 or less, you both can exclude the lesser of your taxable retirement income that you receive personally, or \$4,110 each for a maximum of \$8,220.

If both you and your spouse received retirement income and you are filing your income tax return separately on the same form or on separate forms, the lesser of your retirement income or \$4,110 applies separately to both spouses as long as your separately stated federal adjusted gross income is \$34.260 or less.

When your federal adjusted gross income exceeds 34.260, your retirement exemption is reduced \$2 for every \$1 that your federal adjusted gross income is over \$34,260. For example, if your federal adjusted gross income is \$35,260, your retirement exemption is \$2,110 (\$4,110 - (\$1,000 x \$2) = \$2,110). You are not entitled to this retirement income exemption if your federal adjusted gross income is greater than 36,315 ($4,110 - (2,055 \times 2) = 0$) if you are filing single, married filing separately, or head of household. If you are married and filing jointly and both spouses have retirement income, then your retirement exemption is completely phased out when your federal adjusted gross income is greater than \$38,370, because your maximum retirement exemption is \$8,220 (\$4,110 – (\$2,055 x \$2)) + (\$4,110 – (\$2,055 x \$2) = \$0). Complete Worksheet IV on page 45 to determine your partial pension and annuity income exemption.

Line 12 – Partial Interest Exemption for Taxpayers 65 and Older

If you are single and age 65 or older at the end of 2017, you can exempt up to \$800 of the interest income that you reported in your Montana adjusted gross income.

If you are married and are filing a joint return with your spouse and at least one of you is age 65 or older at the end of 2017, you can exempt up to \$1,600 of the interest income that you reported in your Montana adjusted gross income.

If you are married and filing your return separately and are age 65 or older at the end of 2017, you can exempt up to \$800 of the interest income that you reported in your Montana adjusted gross income. Note, however, that you are not allowed to exclude interest income earned by and reported by your spouse.

For the purpose of this exemption, when you determine the amount of your interest income, consider distributions commonly called dividends on deposits or share accounts as interest. Under no circumstances can you exempt more interest income than what you have reported in your Montana adjusted gross income.

Line 13 – Partial Retirement Disability Income Exclusion for Taxpayers Under Age 65

You can qualify for a partial retirement disability income exclusion of up to \$5,200 if you are:

- under the age of 65
- retired as permanent and totally disabled, and
- not treating your disability income as a pension and annuity.

You are permanently and totally disabled if you are unable to engage in any substantial gainful activity, if you have been medically determined to be physically or mentally impaired, and if your condition is expected to last at least 12 months.

Your disability income is generally reported with a distribution code 3 on your federal Form 1099-R. It can also be reported on your W2.

Complete this worksheet to figure your exemption to report on line 13.

		Column A	Column B
1	Retirement disability benefits received.		
2	Multiply \$100 by the number of weeks you received benefits.		
3	Enter the smaller of line 1 or line 2.		
4	Add column A and B.		
5	Enter the total of Schedule II, line 36 without this exemption.		
6	Deduct line 5 from Form 2, line 38.		
7	Add Form 2, line 39 to line 6.		
8	Combine column A and B of line 7.		
9	Your income limitation.	\$15,000	
10	Subtract line 9 from line 8 and enter the result, but not less than zero.		
11	Subtract line 10 from line 4 and enter the result, but not less than zero. This is your partial retirement disability income exclusion.		

Line 14 – Exemption for Certain Taxed Tips and Gratuities

You can subtract from your federal adjusted gross income any tips and gratuities that you have received from customers while you worked in the food, beverage or lodging industry that you reported as part of your federal adjusted gross income. All other tips and gratuities that you received for providing services in other types of businesses—such as hair stylists, paper carriers and river guides—are not excluded from your federal adjusted gross income in arriving at your Montana adjusted gross income.

Line 15 – Exemption for Certain Income of Your Child Taxed to the Parents

If your federal adjusted gross income included unearned income of a dependent child as determined on federal Form 8814, you may be able to exclude the unearned income from your Montana adjusted gross income. You can exclude the unearned income from your adjusted gross income if your child's gross income does not exceed \$4,510 or they file their own Montana tax return.

Line 16 – Exemption for Certain Health Insurance Premiums Taxed to Employee

If you are a shareholder in an S corporation, subtract the cost of your health insurance premiums to the extent they are included in your federal adjusted gross income. Your premiums cannot be on this line if they were already deducted on line 30, or as a subtraction from federal adjusted gross income on Schedule III, line 5.

Line 17 – Exemption for Student Loan Repayments Taxed to a Health Care Professional

If you are a health care professional licensed in Montana, exclude from your federal adjusted gross income up to \$5,000 of any health-related student educational loan repayments that are paid on your behalf when this repayment is included in your federal adjusted gross income. In order for you to qualify for this exclusion, you have to be a health care professional who:

- is licensed in Montana;
- participates in a federal, state or qualified private loan repayment program (these repayment programs are generally through the U.S. Department of Health and Human Service Corp. and their Nursing Education Loan Repayment Program, the Montana Rural Physician Incentive Program, or a qualified private program with a licensed health care facility in Montana); and
- serves a significant portion of a designated geographic area, a special population, or a facility population in a federally designated health professional shortage area (HPSA), a medically underserved area (MUA), or a medically underserved population (MUP).

You can determine if you are serving in an area listed above by contacting your employer or the Montana Department of Public Health and Human Services Primary Care Office at (406) 444-3934. To learn more about primary and preventative health care and ways to improve the health status of underserved and vulnerable populations, visit the Montana Department of Public Health and Human Services Primary Care Office at *dphhs.mt.gov/publichealth/primarycare*, or the U.S. Department of Health and Human Services Bureau of Health Professions at *bhpr.hrsa.gov*.

Line 18 – Exempt Medical Care Savings Account (MSA) Deposits and Earnings

To determine your Montana adjusted gross income, subtract from your federal adjusted gross income the amounts that you deposited into a Montana medical care savings account, up to \$3,000 of contributions plus interest or other earnings on these funds annually. Please don't confuse this Montana MSA with the federal health savings account (HSA) that is deductible on Form 2, line 26–you are allowed to participate in both programs. See your federal income tax instructions for information on your federal HSA.

If you are married filing jointly with your spouse or married filing separately with your spouse, both of you can qualify

for your own Montana MSA and you each can exclude up to \$3,000 plus interest or other earnings on this account annually. To qualify for this exclusion, establish a separate account that is owned by you alone and is not jointly held with your spouse or any other individuals. In addition, you cannot commingle other funds with this account. Once these funds are excluded from Montana adjusted gross income, they can be withdrawn only for the payment of qualified medical expenses for you, your spouse or your qualified dependent. Any of these funds withdrawn for other purposes are subject to tax in the year that they are withdrawn and they also may be subject to a 10% penalty if they are withdrawn on any day other than the last business day of the year.

Only residents of Montana are eligible to be account holders. If you have a Montana MSA account and move out of state, you may not deduct any contribution to this account after establishing residency outside Montana.

For further instructions on the Montana medical care savings account, see Montana Form MSA. When you claim this exclusion, include a copy of Form MSA with your Montana tax return.

Line 19 – Exempt First-Time Home Buyer Savings Account Deposits and Earnings

To determine your Montana adjusted gross income, subtract from your federal adjusted gross income the amounts you deposited into a Montana first-time home buyer savings account. Your Montana first-time home buyer savings account provides you with the opportunity to exclude from your Montana adjusted gross income up to \$3,000 of contributions plus interest or other earnings on these funds annually.

If you are married filing jointly with your spouse or married filing separately with your spouse, both of you can qualify for your own Montana first-time home buyer savings account and you each can exclude up to \$3,000 plus interest or other earnings on this principal annually. To qualify for this exclusion, establish a separate or joint account with another person, who also gualifies as a first time homebuyer, and contribute to your account(s) prior to purchasing your first-time home. If you file your income tax return separately with your spouse and you established a joint first-time home buyer savings account with your spouse, you cannot take this exclusion. Therefore, we recommend that you and your spouse establish separate first-time home buyer savings accounts instead of a jointly held account. These separate accounts qualify both of you for the \$3,000 annual exclusion whether you file jointly or separately with your spouse.

Once these funds are excluded from Montana adjusted gross income, they can be withdrawn only for the down payment and allowable closing costs for purchasing your single-family residence in Montana. Examples of eligible expenses include down payment, closing costs, realtor's fees, appraisal costs, credit history report, points, pro-rated property taxes and loan origination fees. If you withdraw any of these funds for other purposes, they are subject to tax in the year that they are withdrawn and they may be subject to a 10% penalty if they are withdrawn on any day other than the last business day of the year.

For further instructions on the Montana first-time home buyer savings account, see Montana Form FTB. When you claim this exclusion, include a copy of Form FTB with your Montana tax return.

Line 20 – Exempt Family Education Savings Account Deposits and Earnings

When you determine your Montana adjusted gross income, you can subtract from your federal adjusted gross income the lesser of the contributions that you made during 2017 to one or more Montana family education savings accounts or \$3,000.

Contributions to another state's 529 college savings plan may now qualify for the deduction. The rules for which contributions to the Montana Family Education Savings Program qualify for the deduction apply to these contributions as well. Please note, contributions to a state's prepaid tuition plan do not qualify.

If you are married, both you and your spouse can exclude up to \$3,000 for contributions that you made to one or more education savings accounts. This exclusion is allowed for contributions that you make to an education savings account that is owned by you or jointly with your spouse. As part of your exclusion, you may also be able to include amounts that you use to establish a Montana family education savings account (under the Montana Uniform Transfers to Minors Act or another state's uniform gifts to minors act) for your child or stepchild if your child or stepchild is a Montana resident.

Withdrawals of your contributions and earnings from an education savings account are not taxable to you if you withdraw them to pay for qualified higher educational expenses defined under federal law. If you withdraw these contributions for purposes other than to pay for qualified higher educational expenses, they are subject to a recapture tax of 6.9%, which should be reported on Montana Form 2, line 52.

To establish your Montana family education savings account or for additional information, call the Achieve Montana Program at (877) 486-9271 or visit *https://achievemontana.com/*.

The department may ask for a copy of any statement(s) from the plan administrator after you file your return.

Line 21 – Exempt Montana Achieving a Better Life Experience Act (ABLE) Account Deposits

When you determine your Montana adjusted gross income, you can subtract from your federal adjusted gross income contributions that you made during 2017 to one or more qualifying Achieving a Better Life Experience (ABLE) accounts, not to exceed \$3,000. Generally, qualified ABLE accounts are established for the purpose of supporting another person's qualified disability expenses and meet the requirements of 26 U.S.C. Section 529A. If you are married, both you and your spouse can exclude up to

\$3,000 for contributions that you made to one or more qualifying ABLE accounts. This exclusion is only allowed for contributions that you make to qualifying ABLE accounts that are owned by you or jointly with your spouse or the taxpayer's child or stepchild if the taxpayer's child or stepchild is a Montana resident.

Line 22 – Exempt Farm and Ranch Risk Management Account Deposits

When you determine your Montana adjusted gross income, you can subtract from your federal adjusted gross income any deposits you make into a farm and ranch risk management account equal to the lesser of 20% of the net income that is attributable to your agricultural business or \$20,000. This account is designed to be used as a risk management tool for your individual or family farm corporation's agricultural business. It is established as a Montana trust with your financial institution as the trustee.

Amounts that you contributed to your farm and ranch risk management account that were excluded from your Montana adjusted gross income in prior years are taxable to you and should be included in your Montana adjusted gross income when you distribute your funds. Amounts that you contributed to your farm and ranch risk management account that are not distributed before the last business day on the fifth year from the date that this contribution was deposited are considered distributed and are assessed a 10% penalty on the amount of tax resulting from the farm and ranch risk management account principal. For further instructions about the Montana farm and ranch risk management account, see Montana Form FRM. When you claim this exclusion, include a copy of Form FRM with your Montana tax return.

Line 23 – Subtraction to Federal Taxable Social Security/Tier I Railroad Retirement

Your social security benefits taxable to Montana may be different from the amount of taxable benefits that you reported on Form 2, line 20b. Determine your Montana taxable social security benefits by completing Montana Worksheet VIII, Taxable Social Security Benefits on page 48.

If, after you complete your social security worksheet, you find that your social security benefits taxable to Montana are less than those that you reported on Form 2, line 20b, enter that difference as a subtraction from federal adjusted gross income on this line. If your social security benefits are greater than those that you reported on Form 2, line 20b, report that difference as an addition to federal adjusted gross income on your Form 2, Schedule I, line 5.

Line 24 – Subtraction for Federal Taxable Tier II Railroad Retirement Benefits

When you determine your Montana adjusted gross income, you can subtract your taxable Tier II Railroad Retirement benefits included on Form 2, line 16b from your federal adjusted gross income. Your taxable pension and annuity income may include your taxable portion of Tier II Railroad Retirement benefits that are paid by the Railroad Retirement Board. These benefits are 100% exempt from Montana income tax.

Line 25 – Passive Loss Adjustment

You may have passive losses previously used on your federal return but not on your Montana return. This occurs with married taxpayers who filed a joint federal return but separate Montana returns for tax years before 2007, and who were required to recompute the allowable passive loss resulting in different carryover amounts. Married couples filing separate Montana returns are now allowed the same combined passive loss amount as if they were filing a joint return.

Line 26 – Capital Loss Adjustment

You may have capital losses previously used on your federal return but not on your Montana return. This occurs with married taxpayers who filed a joint federal return but separate Montana returns for tax years before 2007, and who were limited to a net capital loss of \$1,500 resulting in different carryover amounts. Married couples filing separate Montana returns are now allowed combined net capital loss of up to \$3,000.

Line 27 – Subtraction of Sole Proprietor for Allocation of Compensation to Spouse

If you are a sole proprietor reporting net income on your federal Schedules C or F, you have to report the full amount of your income in column A or B when you determine your federal adjusted gross income on Form 2. However, if your spouse regularly and systematically provides substantial personal services in the operations of your business and is not paid a salary or wage, you can allocate a reasonable amount of compensation to your spouse. You need to base this allocation on an amount that is equivalent to the services that your spouse provides. This amount is considered taxable income to your spouse. This allocation reduces your taxable income as the sole proprietor of the business.

You cannot use services that your spouse provides for operating your household, or services that are incidental to your operations, as a basis for allocating income to your spouse. When you claim this reduction to income, be prepared to provide us with verification of those services provided and the substantial contribution made by your spouse.

On this line, subtract from your federal adjusted gross income the amount of income allocated to your spouse that is reported by your spouse as an addition to federal adjusted gross income on Schedule I, line 6 in his or her column.

Line 28 – Montana Net Operating Loss Carryover

The Montana net operating loss (NOL) carryover may be different from the amount of your federal net operating loss carryover. On this line, enter the amount of the Montana net operating loss carryover from Montana Form NOL. For further instructions, and to calculate the net operating loss, see Montana Form NOL.

If you are carrying forward a net operating loss that occurred prior to January 1, 1999, use Montana Form NOL-Pre-99 to determine your carryover amount. This form is available upon request.

Line 29 – 40% Capital Gain Exclusion for Pre-1987 Installment Sales

If you have an installment sale(s) of a capital asset(s) that you entered into before January 1, 1987, you may be allowed to exclude 40% of this capital gain from your federal adjusted gross income when you determine your Montana adjusted gross income. Complete Worksheet III, Qualified Capital Gain Exclusion, on page 45 to determine your capital gain exclusion and then report the amount here.

Line 30 – Subtraction for Business-Related Expenses for Purchasing Recycled Material

You can subtract 10% of the expenses that your business paid for purchasing recycled products from your federal adjusted gross income. This deduction is allowed only to businesses within Montana. It applies to products purchased that contain recycled material at a level consistent with industry standards or consistent with the standards established by the federal Environmental Protection Agency. If this deduction is passed through to you from a partnership, the share of this additional deduction is based on the same percentage used to report the partnership's income or loss for Montana tax purposes; or if an S corporation, the pro rata share of the corporation's cost of investing in equipment.

Line 31 – Subtraction for Sales of Land to Beginning Farmers

You can subtract 100% of your income or capital gain (up to a maximum of \$50,000) that you recognized from the sale of at least 80 acres or more of land to a beginning farmer at 9% or less interest on a long-term contract. To qualify for this deduction, you need to apply to and be approved by the Agricultural Loan Authority of the Montana Department of Agriculture. You need to include a copy of this approval with your individual income tax return. To learn more about the Montana Beginning Farm/Ranch Loan Program, call the agricultural finance program manager of the Montana Department of Agriculture at (406) 444-5420 or visit *agr. mt.gov/agr/Programs/GrantsLoans/beginFarmRanch/*.

Line 32 – Subtraction for Larger Federal Estate and Trust Taxable Distribution

Differences between Montana law and federal law may mean that the Montana taxable distribution that you received from an estate or trust is less than your federal taxable distribution from the same estate or trust. If so, the difference is a subtraction from federal adjusted gross income, and you report it on this line.

Line 33 – Subtraction for Wage Deduction Reduced by the Federal Targeted Jobs Credit

You can subtract all wages and salaries paid by your business that were reduced for federal income tax purposes because of the fact that you applied for the federal targeted jobs credit on your federal income tax return from your federal adjusted gross income. You can claim this additional deduction in the tax year that you paid the wages, using the salaries that you used to calculate your federal targeted jobs credit.

If you are a shareholder in an S corporation, a partner in a partnership, or a member or manager of a limited liability company, this additional deduction is applied at the entity level to determine the entity's Montana income or loss. For Montana tax purposes, your share of this additional deduction applied at the entity level is based on the same proportion that you used to report the income or losses of your ownership in the entity.

Line 34 – Subtraction for Certain Gains Recognized by a Liquidating Corporation

You can subtract that portion of your gain from the liquidation of a reporting corporation to the extent that this gain is included in the gross income of the liquidating corporation's Montana corporate income tax return from your federal adjusted gross income.

Line 35 – Other Subtractions

Enter any other subtractions to federal adjusted gross income not described in lines 1 through 34. For example:

- you were the owner of a mobile home park and you sold the park to a tenants' or mobile home park residents' association, a 501(c)(3) organization or a county or municipal housing authority, you may be able to exclude all or a portion of the gain you recognized. Complete Montana Form MHPE to determine the amount of the exclusion;
- you received a death benefit payment from the Montana Department of Military Affairs because you are the survivor of a member of the National Guard who died while on state active duty orders that is included in your federal adjusted gross income, that amount is exempt from state taxes in Montana;
- you received a Montana Schedule K-1 showing a deduction, or you incurred the expense yourself, for the donation of mineral exploration information to the Montana Tech Foundation within the limitations of 15-32-510, MCA;
- you received a Montana Schedule K-1 showing a deduction, or you incurred the expense yourself, for the purchase of recycling material within the limitations of 15-32-610, MCA.

Enter the amount that you included in your federal adjusted gross income. Do not enter income earned outside of Montana. If you are a full or part-year Montana resident and you have income taxed by another state, complete Schedule VI. If you are a nonresident or a part-year resident, complete Schedule IV.

Also do not report your net operating loss as recomputed for Montana. Instead, report that amount on line 28.

SCHEDULE III – MONTANA ITEMIZED DEDUCTIONS

- Are you ready? You need:
- Receipts and supporting documents for deductible expenses, such as:
 - medical expenses
 - $\circ~$ federal income tax payments
 - property taxes
 - vehicle registration
 - mortgage interest and points
 - charitable contributions

Use Form 2, Schedule III, to calculate your itemized deductions, but remember that your Montana itemized deductions may be different from your federal itemized deductions. There are federal deductions that are not allowed on your Montana tax return and state deductions that are allowed only on the Montana tax return.

If you are married and you file separately on the same form or on separate forms, apply the following rules:

- Both spouses should either claim the standard deduction or itemize their deductions. You are not allowed to claim one method for one spouse and another method for the other spouse.
- Deductions that are attributable to only one spouse have to be claimed by that spouse. This includes, for example, federal income tax withheld from your wages and your employee business expenses reported on federal Form 2106.
- Payments made from accounts owned by both spouses and that pertain to both spouses can be allocated to either spouse in any proportional amount.

Line 1 – Medical and Dental Expenses

Enter your medical expenses paid in 2017 after you have deducted from these expenses any payments that you received from your insurance company or other sources. These expenses are the same medical and dental expenses that are allowed under the Internal Revenue Code with the exception of the following expenses that are not deductible on line 1:

- Medical insurance and long-term care insurance premiums paid in 2017 that are claimed as a deduction on Form 2, Schedule III, lines 5 and 6;
- Health insurance premiums that are paid by your employer and are excluded from federal adjusted gross income in determining Montana adjusted gross income on Form 2, Schedule II, line 16; and

• Medical expenses paid with funds withdrawn from your Montana medical care savings account.

Lines 2 and 3

Multiply the amount on line 2 by 7.5% (0.075). Report the result on line 3.

Line 4 – Deductible Medical and Dental Expenses

Subtract line 3 from line 1 and enter the result on this line, but do not enter an amount less than zero. This is your allowable deduction for medical and dental expenses.

Line 5 – Medical Insurance Premiums

If you pay your own medical insurance premiums for coverage for yourself and your family, you may be eligible to deduct 100% of these medical insurance premiums. In addition, the supplemental part of Medicare insurance (Medicare B) and the premiums you pay for Medicare Part D insurance from your social security benefits are 100% deductible on this line.

To qualify to deduct 100% of your medical insurance premiums, you have to meet the following criteria:

- Your premiums have to be paid for health and medical insurance coverage. Your life insurance premiums are not deductible.
- Your premiums cannot have been paid through a federal or state medical care savings account, such as the federal Health Savings Account or the Montana Medical Care Savings Account.
- Your premiums cannot have been paid through an employer health benefit cafeteria plan in which your premium payments are considered "pretax" payments and therefore not subject to federal or state income tax withholding, federal social security, or federal Medicare payments. If you are unsure whether your medical insurance premiums are covered by a health benefit cafeteria plan, check with your employer's payroll office.
- Your premiums cannot be deducted as a self-employed health insurance deduction on your Form 2, line 30, or as a subtraction from federal adjusted gross income on your Form 2, Schedule II, line 16.
- Medicare taxes that are withheld from your wages or paid as part of your self-employment tax are not deductible on this line.

Line 6 – Long-Term Care Insurance Premiums

You may be eligible to deduct 100% of the long-term care insurance premiums that are deductible on your federal Schedule A (under IRC 213(d)) without regard to the 10% floor limitation. You have to meet the following criteria:

• Your payments have to be for long-term care policies that provide coverage primarily for any qualified long-

term care service that provides for the necessary diagnostic, preventive, therapeutic, curing, treating, mitigating and rehabilitative service and personal care that is required for a chronically ill individual who is under the prescribed care of a licensed health care practitioner.

- The long-term care policies have to be for the benefit of you, your dependents, your parents or your grandparents.
- Your premiums cannot have been deducted elsewhere on your tax return when you determined your Montana adjusted gross income.
- Your premiums cannot have been included as qualified elderly care expenses when you claimed the elderly care credit that you reported on Schedule V, line 7.

Lines 7a through 7e – Federal Income Tax

Montana allows federal income taxes paid during the year as an itemized deduction. This does not include any state income taxes you may have paid to Montana or any other state even if you were able to deduct them on your federal return. Additionally, this does not include any selfemployment taxes you have paid during the year.

The amount you can claim may be limited based on your filing status. See the instructions for line 7e.

Complete lines 7a through 7e if you are claiming a deduction for federal income taxes paid in 2017.

Line 7a – Federal Income Tax Withheld

Enter the total amount of federal income tax withheld that was reported to you on your federal Forms W-2 and 1099. If you are married filing separately with your spouse, the federal income tax withheld should be reported by the spouse who earned the income. Do not include in this total the amount of the self-employment tax that you paid.

Line 7b – Federal Estimated Tax Payment Paid in 2017

Enter the total amount of the federal estimated income tax payments that you made in 2017. When you claim federal estimated tax payments, include a copy of your federal Form 1040 or 1040A, pages 1 and 2.

Line 7c – 2016 Federal Income Taxes Paid in 2017

Enter the balance of the total amount of the 2016 federal income tax that you paid in 2017.

Line 7d – Additional Back Year Federal Income Taxes Paid in 2017

Enter the total amount of additional back year federal income taxes that you paid in 2017. For example, you may have paid additional 2013 federal income taxes in 2017.

Add lines 7a through 7d. If the result is less than \$10,000 and you file your Montana return jointly with your spouse, or the result is less than \$5,000 and you file your return using another filing status, enter the result.

If the result is more, your federal tax deduction is limited as follows:

- If your filing status is single, married filing separately or head of household, deduct the lesser of \$5,000 or the sum of lines 7a through 7d. If you are married filing separately on the same form or on separate forms, you each are limited to the \$5,000 federal tax deduction and you cannot arbitrarily allocate this deduction between spouses.
- If you file your Montana tax return jointly with your spouse, your federal income tax deduction is limited to the lesser of \$10,000 or the sum of lines 7a through 7d.

Line 8 – General State and Local Sales Taxes Paid in 2017

Enter the amount you claimed on your federal Schedule A as a deduction for state and local sales taxes. If you were not required to file a federal return or claimed the standard deduction on your federal return and you saved your receipts throughout the year, you can add up the total amount of sales taxes you actually paid and claim that amount. If you didn't save your receipts, you can fill out the worksheet and use the optional general sales tax tables in the instructions for federal Schedule A (Form 1040) or use the Sales Tax Deduction Calculator available on the Internal Revenue Service's website at apps.irs. gov/app/stdc. If you claimed your state income taxes as an itemized deduction on your federal return, you cannot claim the deduction for sales taxes on your Montana return. Also, none of the resort, accommodations or similar taxes collected in Montana qualify as a general sales tax under the federal definitions, so they cannot be deducted.

Line 9 – Local Income Taxes Paid in 2017

Enter any local income taxes that you paid in 2017. No city in Montana imposes a local income tax, so a Montana resident would be unlikely to take this deduction.

Line 10 - Real Estate Taxes Paid in 2017

Enter any real estate taxes that you paid in 2017 on real estate that you own and did not use for business. If you apply for the elderly homeowner/renter credit, do not confuse this amount with the amount of your property tax billed that is used to determine the amount of your elderly homeowner/renter credit. See Montana Form 2EC for information on the Montana elderly homeowner/ renter credit.

Line 11 – Personal Property Taxes Paid in 2017

Enter any personal property taxes that you paid in 2017. Only personal property taxes that are based on value and charged on a yearly basis are deductible, with one exception. The exception is the Montana light vehicle registration fee which is deductible even though it is based not on the vehicle's value, but on the age of the vehicle. However, any light vehicle registration fee that you pay to another state is not deductible on your Montana tax return. Taxes and fees deductible on this line from your Montana vehicle registration receipt include the light vehicle registration fee (LVREG) and any county option tax (COOPT) assessed by the county where the vehicle is registered. However, because receipts may vary by county, these items may not appear on your receipt exactly as listed here.

Line 12 – Other Deductible Taxes

Enter any other deductible taxes that you paid in 2017 and that you did not report on lines 7a through 11. When you claim these other deductible taxes, list on this line the type and amount of tax that you paid.

Taxes you may be able to deduct include generationskipping transfer taxes imposed on income distributions, environmental taxes imposed under section 59A of the Internal Revenue Code and taxes paid to a foreign country. Note that you can only deduct foreign taxes on your Montana tax return if you claimed them as a deduction on your federal tax return.

You cannot take a deduction on your Montana individual income tax return for the following taxes that you paid in 2017: state income, federal excise, social security, Medicare, gasoline, lodging, alcoholic beverage, cigarette, tobacco, or selective sales taxes. Also, you cannot take a deduction for certain license fees paid in 2017—such as hunting, fishing or driver license fees.

Line 13 – Home Mortgage Interest and Points

Enter your home mortgage interest and points allowed by federal law that were reported to you on your federal Form 1098.

Enter any home mortgage interest that you paid that was not reported on your federal Form 1098. If you bought your home from another person, write that person's name, social security number and address in the space provided.

Enter any points that you paid that were not reported to you on federal Form 1098.

Line 14 – Qualified Mortgage Insurance Premiums

The deduction amount you can claim on your Montana tax return is the same amount you can claim on your federal tax return. If you did not itemize your deductions on your federal return, complete Worksheet VI, Qualified Mortgage Insurance Premiums Deduction, on page 46 to determine the amount you can deduct. Married taxpayers filing separately in Montana may allocate the total allowable amount between both spouses.

Line 15 – Investment Interest

Determine your Montana investment interest deduction by following the computation on federal Form 4952, but include any Montana adjustments to income. You cannot use interest expense related to income that is exempt from Montana tax when computing your investment interest deduction. If you and your spouse are filing separately, compute your investment interest deduction on federal Form 4952 separately.

Charitable Contributions

The charitable contributions allowed as a deduction in computing your net income for Montana income tax purposes are those same contributions allowed as a deduction for federal income tax purposes—with the following exceptions:

- You can include your contributions made in 2017 to the Montana veterans' service special revenue account or the Montana state veterans' cemetery program, or the surcharge you paid for purchasing a Montana patriotic specialty license plate, as itemized deductions on your Montana income tax return even if they are not allowed as itemized deductions on your federal return. For further instructions about this contribution, see Montana Form VT available at *revenue.mt.gov*.
- When you apply the federal 50%, 30% and 20% contribution limitations, use your Montana adjusted gross income instead of your federal adjusted gross income when you determine your contributions that are allowed.
- Any portion of a contribution that you used to calculate your qualified endowment tax credit, your innovative educational program credit or your student scholarship organization credit, cannot also be claimed as a contribution deduction. You can claim a charitable deduction for that portion of the contribution not used to calculate this credit.

You may deduct your 2017 contributions to the child abuse and neglect prevention program on line 16 or 17. If you decide to use the checkoff provided on line 69b, you may deduct this contribution on the 2017 return. Just add it to line 16. Make sure this deduction matches the contribution you are going to report on the checkoff box in 69b.

Line 16 – Contributions Made by Cash or Check

Enter your contributions made by cash or check on this line.

Line 17 – Contributions Made Other Than by Cash or Check

Enter your non-cash contributions on this line. Noncash contributions are subject to the federal substantiation requirements. (See IRS Pub. 526 and 561 for details.)

Line 18 – Contribution Carryover from the Prior Year

Enter any contribution carryover amounts that you were not allowed to deduct in an earlier year because they exceeded your Montana adjusted gross income limitation.

Line 19 – Child and Dependent Care Expenses

If you pay for household or dependent care services for a child under the age of 15, or for a disabled dependent while you are searching for gainful employment, or while you and your spouse both were at work, you can qualify for a child and dependent care expense deduction.

To qualify for this deduction, you have to maintain a household for a child under the age of 15 or for a dependent or spouse who is unable to care for himself or herself. You also have to meet the following income level requirements:

You qualify if you and your spouse's total Montana adjusted gross income is:

Under	And You Have
\$22,800	1 child
\$25,200	2 children
\$27,600	3 or more children

If you are married and filing separately on the same form with your spouse, your deduction has to be divided equally between both spouses. If you are married and filing separately on separate forms, or your spouse is not filing, you cannot qualify for this deduction.

If you are a licensed and registered daycare operator who operates a family daycare home or a group daycare home and if you care for your own child in addition to at least one other unrelated child, you can deduct the employment related expenses considered to have been paid by you for the care of your own child.

For further information on the child and dependent care expense deduction, see the instructions on Montana Form 2441-M. When you claim this deduction, complete Form 2441-M and include a copy with your Montana tax return.

Line 20 – Casualty and Theft Loss

If you have a casualty and/or theft loss, complete federal Form 4684 to figure the amount of the Montana loss that you can enter on this line. To determine your casualty and/ or theft loss, use your Montana adjusted gross income in place of the federal adjusted gross income. And if you and your spouse are filing separately, you each should complete a separate federal Form 4684 to determine the amount of your separate casualty and/or theft loss.

Line 21 – Unreimbursed Employee Business Expenses

When you deduct unreimbursed employee business expenses on your Montana income tax return, use the same expenses that are allowed on your federal tax return. To claim these expenses, complete federal Form 2106 or 2106-EZ. Because you can claim only your own unreimbursed employee business expenses and not those of your spouse, when you and your spouse file your returns separately, report your own employee business expenses in the column that is associated with your income and expenses.

Line 22 – Other Expenses

Enter other expenses that are allowed on your federal tax return. Examples of these expenses include, but are not limited to, your tax preparation fee, certain legal and accounting fees, clerical help, office rent, and custodial fees related to the production of income.

Line 23

Add lines 21 and 22; enter the result on this line.

Lines 24 and 25

Your unreimbursed employee business expenses and other expenses reported on lines 21 and 22 are deductible only to the extent that these expenses exceed 2% of your Montana adjusted gross income. Enter on line 24 the amount that you reported on Form 2, line 41. Multiply the amount on line 24 by 2% (0.02) and enter the result on line 25.

Line 26

Subtract line 25 from line 23 and enter the result on this line, but not less than zero. This is the amount of your unreimbursed employee business expenses and other expenses that are deductible in computing your net income.

Line 27 – Political Contributions

When you compute your net income, you can take a deduction for political contributions that you made during the year. These contributions are limited to a total of \$100 for yourself and, if married, a total of \$100 for your spouse. To qualify for this deduction, your contribution of money has to be made to:

- an individual who is a candidate for nomination or election to any federal, state or local public office in a primary, general or special election;
- a committee, association or organization set up to campaign for the nomination or election to any federal, state or local public office in a primary, general or special election;
- a national committee or a national political party;
- a state committee of a national political party; or
- a local committee of a national political party.

Line 28 – Other Miscellaneous Deductions Not Subject to 2% of Montana Adjusted Gross Income

When you compute your net income, you can take a deduction for other miscellaneous expenses that are not subject to 2% of your Montana adjusted gross income. These deductions are the same deductions that are allowed on your federal tax return. They include a deduction for amounts you paid to purchase organic fertilizer and inorganic fertilizer that is produced as a by-

product of mining or industrial operations in Montana. Other deductions you may be allowed are per capita livestock fees imposed for enforcement of the livestock laws of the state and for the payment of bounties on wild animals.

Line 29 – Gambling Losses

You can take a deduction for gambling losses that you incurred during the year. These losses are allowed only to the extent of the gambling winnings that you have reported on Form 2, line 21. If you are married and you and your spouse are filing your Montana tax return separately, the spouse who claims the gambling winnings on Form 2, line 21 should report the gambling losses on this line.

Line 30 – Total Itemized Deductions

If your adjusted gross income from Form 2, line 41 is more than:

- \$313,800 and you are filing a joint return
- \$287,650 and you are filing as head of household
- \$261,500 and you are filing as single
- \$156,900 and you are married filing separate returns

then mark the box on line 30 and complete Worksheet VI-IDL (Itemized Deduction Limitation) on page 46. Enter the result on line 30 and Form 2, line 42.

Otherwise, add lines 4 through 6, 7e through 20, and 26 through 29 and enter the result on line 30 and Form 2, line 42.

SCHEDULE IV – NONRESIDENT/PART-YEAR RESIDENT TAX

► Are you ready? You need:

- Form 2 filled out through line 48.
- Any source documents that show Montana source income, such as:
 - $\circ~$ Forms W-2 and 1099
 - Montana Schedules K-1

If you are a nonresident or a part-year resident, you are subject to the same filing requirements as a resident unless you are specifically exempt. If you are unsure of your residency status, see FAQ ③ on page 39 of the instructions to determine your legal residence and whether you are a full-year resident, nonresident, or a part-year resident of Montana for individual income tax purposes.

Before You Complete Schedule IV – When you file your Montana income tax return as a nonresident or as a part-year resident, complete your Montana Form 2, lines 1 through 48, and Form 2, Schedules I, II and III as though you were a resident reporting your total Montana and non-Montana source income. After you determine your preliminary resident tax after capital gains tax credit on Form 2, line 48, complete Form 2, Schedule IV to determine your nonresident, part-year resident tax after capital gains tax credit. Page 28

Schedule IV

Part-Year Residents – As a part-year resident you are considered a resident of Montana once you establish your Montana residency or, up until the time you relinquish your Montana residency and establish residency in another state. For the period of time that you are considered a resident, all of your income is taxable to Montana no matter where you earn it. For the period of time that you are considered a nonresident, only your income that is considered Montana source income is taxable to Montana.

For example: Suppose you relocated to Montana and established your residency July 1, 2017. You are filing your 2017 Montana tax return as a part-year resident of Montana reporting wages earned both within and outside of Montana, along with interest and dividends that you earned throughout the year. For the period of January 1 through June 30, your wages, interest and dividends are not considered Montana source income. The wages, interest and dividends that you received on or after July 1, 2017, are Montana source income and are taxable to Montana.

Nonresident Servicemember - If you are a nonresident servicemember of the United States armed forces living in Montana solely by reason of compliance with your military orders, the Servicemembers Civil Relief Act allows you to maintain your original state of residency and protects you from being considered a Montana resident (unless you choose to become a resident). The Military Spouses Residency Relief Act provides similar protection to a nonresident nonmilitary spouse who moves to Montana solely to be with their nonresident military spouse who is serving in Montana in compliance with military orders. Any compensation a nonresident servicemember received for military service or a qualified nonmilitary servicemember's spouse received for performing personal services is not Montana source income and should not be used to determine your nonresident, part-year resident tax after capital gains tax credit. Refer to the instructions for Form 2, Schedule II, line 9 on page 18, for the treatment of your military income. For more information about the Military Spouses Residency Relief Act, go to revenue.mt.gov.

Reporting Your Montana Source Income

Lines 1 through 16

In general, your Montana source income is all the income you received for work that you performed in Montana, income you received from real or personal property that is located in Montana, and income you received from business conducted in Montana. Your Montana source income also includes your distributive share of the Montana source income from an S corporation, partnership, or other pass-through entity. If you were a part-year resident, your Montana source income also includes any interest, dividends, pensions and annuities, and other income you received while you were a resident. For the part of the year that you are a Montana resident, all of your income that you receive—no matter where you earn it—is Montana source income. Only report amounts included in the calculation of adjusted gross income for the current year when you complete Schedule IV. A loss, such as a capital loss, incurred in a prior year affects the amounts reported only if it is included in a carryover amount that reduces income in the current year.

Adjusting for Montana Additions and Subtractions – Amounts reported on lines 1 through 15 should include any related Montana sourced additions you reported on Schedule I and subtractions you reported on Schedule II. If you are a part-year resident, you may need to prorate some types of income after you adjust for any related Montana additions and subtractions before including that income on Schedule IV. Here are some examples to help illustrate this concept.

Example 1: You worked in Montana and earned \$15,000 in wages included in the amount on Form 2, line 7. If those wages include \$2,000 in eligible tips that can be subtracted by reporting them on Schedule II, line 14, the amount to report on Schedule IV, line 1 is \$13,000 (\$15,000 minus \$2,000).

Example 2: You were a resident of Michigan for the entire year and have to file a Montana return due to royalty income from wells in Montana. Additionally, on Schedule I, line 1, you reported \$1,500 in interest income received evenly throughout the year that is exempt from federal tax but is included in income taxable to Montana because the interest is from bonds issued by the State of Ohio. All of the royalty income is reported on Schedule IV, line 11 but the \$1,500 of interest is not included on Schedule IV, line 2 because you were a resident of another state when it was earned so it is not sourced to Montana.

Example 3: Assume the same facts as example 2 except that you became a Montana resident on July 1. The appropriate amount to include on Schedule IV, line 2 is \$750 because one-half of the interest was earned while you were a Montana resident.

Example 4: You received federally taxable pension distributions evenly throughout the year totaling \$28,000 and became a Montana resident on March 31. Because your federal adjusted gross income is low enough, you are eligible for the maximum Partial Pension and Annuity Income Exemption (Schedule II, line 11) of \$4,070. That results in \$23,930 (\$28,000 minus \$4,070) being included in Montana adjusted gross income. The appropriate amount to include on Schedule IV, line 10 is \$17,948 because you were a Montana resident for three-fourths of the year.

Example 5: You were a Montana resident for several years and had been making deposits into a Montana Medical Care Savings Account (MSA) and claiming the subtraction on Schedule II. On July 15, you moved to Arizona and became a resident there. Because your MSA had a balance when you became a resident of another state, you must report an amount on Schedule I, line 7 as a Montana addition to federal income. The same amount is included on Schedule IV, line 15 as Montana source income.

Line 1 – Montana Source Wages, Salaries, Tips, etc.

If you are a nonresident, enter that portion of your wages, salaries, tips and other compensation for services that you performed in Montana and that are included in your total on Form 2, line 7.

If you are a part-year resident, enter all of your wages, salaries, tips and other compensation that you earned during the part of the year that you were a resident. Also include, when applicable, that portion of your wages, salaries, tips and other compensation that you received for services in Montana during the part of the year that you were a nonresident.

Do not include compensation that is exempt from Montana tax. This includes exempt tribal income, unemployment compensation, workers' compensation benefits, military salary of residents on active duty, exempt income of nonresident military servicepersons and their spouses, some federally taxed tips and gratuities, health insurance premiums taxed to the employee, and student loan repayments taxed to a health care professional, or wages covered by the Montana/North Dakota reciprocal agreement.

Line 2 – Montana Source Interest

If you are a nonresident, enter that portion of your interest that you received from an installment sale of real property or tangible commercial or business personal property located in Montana. As a nonresident, you do not have to include as Montana source income any personal interest that you received on an account in a financial institution located in Montana, or from notes (other than for the installment sales or notes for loans made during the usual course of business in Montana).

If you are a part-year resident, enter all of the interest that you received or accrued during the period of time that you were a resident and that is included in the totals on Form 2, line 8a and Form 2, Schedule I, line 1.

You should also report your distributable share of any separately stated Montana source interest income from a pass-through entity that is not reported on line 11 on this line.

Line 3 – Montana Source Ordinary Dividends

If you are a nonresident, generally your dividends are not considered Montana source income and should not be included on this line.

If you are a part-year resident, enter all of the dividends that you received or accrued during the period of time that you were a Montana resident in 2017 and that are included in your total on Form 2, line 9.

Line 4 – Montana Source Refunds or Other Recoveries

If you are a nonresident or a part-year resident and you have a taxable income tax refund or a recovery of an amount deducted in 2016 that is reported on Form 2, line 10 or line 21, enter that portion of your taxable refund and/or recovery that is determined to be Montana source income. Do not include any state income tax refund in this amount.

To determine that portion of your refund and/or recovery that is Montana source income, use the ratio of your Montana source income to total income that you reported on your 2016 Schedule IV, line 19. If you did not have any Montana source income in 2016 and you were not required to file a 2016 Montana tax return, your income tax refund and/or recovery is not Montana source income.

If, in 2017, you received a refund and/or recovery of a prior year deduction from a year other than tax year 2016, use the ratio of your Montana source income to total income that was determined in the year of the deduction.

Line 5 – Montana Source Alimony Received

If you are a nonresident, the alimony that you reported on Form 2, line 11 is not Montana source income and is not taxable to Montana.

If you are a part-year resident, enter that portion of the alimony that you received during the period that you were a Montana resident in 2017 and that is included in your federal adjusted gross income on Form 2, line 11.

Line 6 – Montana Source Business Income or (Loss)

If you are a nonresident, enter the portion of your net income or loss that is reported on Form 2, line 12 that you received from a trade, business, profession, or occupation carried on in Montana.

If you are a part-year resident, enter the net income or loss received from any trade, business, profession or occupation during the period you were a resident that is included in your total on Form 2, line 12. Also include, where applicable, the portion of any net income or loss you received from a trade, business, profession or occupation that is carried on in Montana during the period of time that you were a nonresident.

You should also report your distributable share of any separately stated Montana source business income from a pass-through entity that is not reported on line 11 on this line.

Line 7 – Montana Source Capital Gain or (Loss)

If you are a nonresident, enter the portion of your gains or losses included in your total on Form 2, line 13 that you received on the sale or transfer of your tangible property located in Montana or for your tangible property used or held in connection with your trade, business or occupation that is carried on in Montana. Tangible property includes real property and tangible personal property.

If you are a part-year resident, enter all of your gains or losses included in your total on Form 2, line 13, received during the part of the year that you were a resident. Also, where applicable, include the portion of any gains or losses received during the part of the year in which you were a nonresident for the sale or transfer of your tangible property located in Montana or for the sale or transfer of any tangible property used or held in connection with your trade, business or occupation that is carried on in Montana.

If you are a nonresident who sold an interest in a publicly traded partnership doing business in Montana, some or all of the gain is Montana source income. Multiply your gain by the partnership's apportionment factor for the year you sold your interest. If the apportionment factor was not reported to you by the partnership, you need to contact them.

Disregarded entities are disregarded for all income tax purposes. For example, if you sold an interest in a single member limited liability company, it is reported as your sale of the assets of the company here, not as the sale of an interest in an entity.

You should also report your distributable share of any separately stated Montana source capital gain income from a pass-through entity that is not reported on line 11 on this line.

Line 8 – Montana Source Other Gains or (Losses)

If you are a nonresident, enter the portion of your gains or losses included in your total on Form 2, line 14 related to what you received from the sale or exchange of business property located in Montana and reported on your federal Form 4797.

If you are a part-year resident, enter all of the gains and losses included in your total on Form 2, line 14, received during the part of the year that you were a resident. Also include, where applicable, the portion of any gains or losses from the sale or exchange of business property located in Montana during the period of time that you were a nonresident.

The sale of your interest in a single member limited liability company is treated as if you sold the assets of the company.

You should also report your distributable share of any separately stated Montana source other gains from a passthrough entity that is not reported on line 11 on this line.

Line 9 – Montana Source IRA Distribution

If you are a nonresident, the IRA distribution that you reported on Form 2, line 15b is not Montana source income and is not taxable to Montana.

If you are a part-year resident, enter all the taxable IRA distributions included in your total on Form 2, line 15b received during the part of the year that you were a resident.

Line 10 – Montana Source Pensions and Annuities

If you are a nonresident, the taxable pensions and annuities that you reported on Form 2, line 16b are not Montana source income and are not taxable to Montana.

If you are a part-year resident, enter all of the taxable pensions and annuities included in your total on Form 2, line 16b for the part of the year that you were a resident. Do not include pension and annuity that is exempt from Montana tax.

Line 11 – Montana Source Rental Real Estate, Royalties, Partnerships, S Corporations, Trusts, etc.

If you are a nonresident, enter the portion of the following income or losses that you included in your total on Form 2, line 17:

- Net rental income or loss from real property and tangible personal property located in Montana
- Net royalties from real property and tangible personal property to the extent that this property is used in Montana
- Patent royalties to the extent that the income that you received is for the production, fabrication, manufacturing, or other processing in Montana, or the patented product is produced in Montana
- Net copyright royalties to the extent that the printing and other publication originated in Montana
- Partnership income derived from a trade, business, occupation or profession carried on in Montana
- S corporation income derived from a trade, business, occupation or profession carried on in Montana
- Montana source trust income

If you are a part-year resident, enter all of the income or losses included in your total on Form 2, line 17, received during the part of the year that you were a resident and, where applicable, include the portion of any income or loss attributable to Montana (as described in the preceding paragraph) during the period of time that you were a nonresident.

Line 12 – Montana Source Farm Income or (Loss)

If you are a nonresident, enter the portion of your net income or loss reported on Form 2, line 18, received from the farming activity carried on in Montana.

If you are a part-year resident, enter your net income or loss included in your total on Form 2, line 18, received from any farming activity during the period that you were a resident. Also include, where applicable, the portion of any net income or loss received from the farming activity carried on in Montana during the period of time that you were a nonresident.

You should also report your distributable share of any separately stated Montana source farm income from a pass-through entity that is not reported on line 11 on this line.

Line 13 – Montana Source Taxable Social Security Benefits

If you are a nonresident, the taxable social security benefits that you reported on Form 2, line 20b are not Montana source income and are not taxable to Montana.

If you are a part-year resident, enter only the portion of the taxable social security benefits received during the part of the year that you were a resident. You need to complete the social security Worksheet VIII, Taxable Social Security Benefits for Form 2, on page 48 in order to determine your

Montana source taxable social security benefits. Then you need to calculate your portion of taxable social security benefits by dividing the amount calculated on Worksheet VIII, line 18, by 12 months and then multiply this result by the number of months you were a resident of Montana in 2017.

Line 14 – Montana Source Other Income

If you are a nonresident, enter any other amounts of your income not included above that are derived from Montana sources. This includes, but is not limited to:

- Montana lottery winnings
- Nonemployee compensation

Line 15 – Montana Source Additions to Income Reported on Form 2, Schedule I

If you are a nonresident, enter any amount of income not included above that you reported on Form 2, Schedule I derived from Montana sources. This includes, but is not limited to:

• Federal tax refunds

If you received a federal income tax refund in 2017 and are now required to include this refund as income on Form 2, Schedule I, line 3, a portion of this refund may be considered Montana source income. To determine this portion, multiply the amount of the taxable federal refund that you reported on Form 2, Schedule I, line 3 by the percentage that you reported on Form 2, Schedule IV, line 23 of your 2016 Montana tax return.

• Recapture of a prior year tax benefit

If you received a refund in 2017 of an amount that you claimed as a deduction in a prior year, you must include this amount as income on Form 2, Schedule I, line 4. A portion of this refund may be considered Montana source income. To determine this portion, multiply the amount on your Form 2, Schedule I, line 4 by the percentage of your Montana source income divided by your total income from all sources that you reported on Form 2, Schedule IV, for the year in which you claimed this deduction.

Medical care savings account nonqualified withdrawals

The amount that you deposited into your Montana medical care savings account while you were a resident maintains its character as Montana source income as long as you don't withdraw it to pay for eligible medical expenses prior to the time that you establish your residency elsewhere.

 First-time home buyer savings account nonqualified withdrawals

The amount that you deposited into your Montana first-time home buyer savings account while you were a resident maintains its character as Montana source income. If you have not used these funds to purchase a home in Montana prior to establishing residency elsewhere, these funds are Montana source income and taxable to Montana.

Line 17

Enter your total federal income as shown on Form 2, line 22.

Line 18

Enter your total Montana additions as shown on Form 2, Schedule I, line 16.

Line 19

Enter your total Montana subtractions as shown on Form 2, Schedule II, line 36.

Line 20

Enter your net operating loss(es) as shown on Form 2, Schedule II, line 28.

Line 23

Divide the amount on line 16 by the amount on line 22 and round to 6 decimal places (e.g., 0.123456). Do not enter more than 1.000000.

Line 24

Enter your resident tax after capital gains credit as shown on Form 2, line 48.

Line 25 – Nonresident, Part-Year Resident Tax after Capital Gains Tax Credit

After you finish completing Form 2, Schedule IV and determine the amount of your nonresident, part-year resident tax after capital gains tax credit, enter that amount on Form 2, line 48a and then proceed to line 49. The instructions for lines 49 through 74 begin on page 8.

Did you...?

- Include on Schedule IV all income you received for the portion of 2017 you were a Montana resident.
- Include all income you received from Montana sources while you were not a resident of Montana.
- If filing electronically, save the tax information that you entered.

SCHEDULE V – MONTANA TAX CREDITS

- Are you ready? You need:
- Credit forms and/or other supporting documents for any credits you are claiming.

The list below shows the 25 Montana tax credits in three categories available on your Montana tax return. We have listed the 25 Montana tax credits available to you under these three categories to assist you in managing these credits. With the exception of the capital gains tax credit, which must be applied before any other credit (refer to Form 2, line 47), you are not required to apply any of the other tax credits in a particular order.

• Nonrefundable Single-Year Credits

Your nonrefundable single-year credits can only be used to offset your 2017 resident, nonresident, or part-year resident tax after capital gains tax credit and cannot reduce your tax liability below zero. The unused portion of your nonrefundable single-year credits that exceeded your 2017 income tax liability cannot be carried forward or carried backward to other tax years.

Nonrefundable Carryover Credits

Your nonrefundable carryover credits can be used to offset your 2017 resident, nonresident, or part-year resident tax after capital gains tax credit. These credits cannot reduce your tax liability below zero. Your excess nonrefundable carryover credits that were not applied against your 2017 income tax liability can be carried forward and used to offset future year tax liabilities.

• Refundable Credits

Your refundable credits are applied against your income tax liability with any unused credit refunded to you.

Nonrefundable Single-Year Credits (Lines 1-10)

Line 1 – Credit for Income Tax Paid to Another State or Country

You can use this credit only if you are filing as a full-year or part-year resident, and you paid income tax to another state or country derived from an item of income included in your Montana adjusted gross income. You have to complete a separate Form 2, Schedule VI for each state or country in which you filed an income tax return and paid an income tax on income that is also taxed to Montana. See instructions for Schedule VI, on page 36

Wages for work performed in North Dakota – If you worked in North Dakota while a resident of Montana, the wages you receive for this work are not taxable by North Dakota under the income tax reciprocity agreement between the two states. If this applies to you, but your employer withheld North Dakota income tax from the wages, you should not take this credit. Instead, file a North Dakota individual income tax return to obtain a refund of the North Dakota income tax withheld.

Income other than wages from North Dakota sources – You may be eligible for this credit if you must pay income tax to North Dakota on income other than wages, provided you earn or receive the income while a Montana resident.

Line 2 – College Contribution Credit

You can claim a credit against your income tax liability for contributions that you made in 2017 to a foundation or general endowment fund of the Montana university system, a Montana private college, a community college or a tribal college. Your credit is equal to 10% of the contribution that you made with a maximum credit allowed of \$500.

In order to qualify for this credit, you have to make your contribution to a Montana college or university that offers an associate or baccalaureate degree level education program. In addition to this credit, your contribution may also be claimed as an itemized deduction on Form 2, Schedule III, line 16.

For further instructions on the college contribution credit, and to calculate this credit, see Montana Form CC. When you claim this credit, you have to include a copy of Form CC with your tax return.

Line 3 – Qualified Endowment Credit

You can claim a credit against your income tax liability for contributions made to a qualified Montana endowment held by a Montana corporation or established organization that is tax-exempt under 26 USC 501(c)(3) or is held by a bank or trust company in Montana on behalf of the taxexempt organization.

Your credit is equal to 40% of the present value of a planned gift that you personally made during the year to the qualified Montana endowment. If you are a shareholder in an S corporation, a partner in a partnership, or a member or manager of a limited liability company and your entity made a contribution to a qualified Montana endowment, you are entitled to a credit equal to 20% of your share of the entity's outright gift or 40% of your share of the entity's planned gift. In no case can your credit be larger than \$10,000 for your contribution and, when applicable, \$10,000 for your spouse. When claiming this credit, you cannot claim a charitable contribution deduction on Form 2, Schedule III, for the amount of the contribution that you used to calculate this credit.

For further instructions on the qualified endowment credit, and to calculate this credit, see Montana Form QEC. Visit *mtnonprofit.org/endowMontana/* to learn more about the endowments statewide. When you claim this credit, include a copy of Form QEC with your tax return.

Line 4 – Energy Conservation Installation Credit

If you are a resident of Montana, you can claim a credit against your income tax liability for energy conservation investments that you made to your home or other buildings. Your credit is equal to 25% of your expenses for a maximum credit of up to \$500 for the capital investments you made to your home or another building for energy conservation purposes or for the installation or replacement of a hot water heater or household heating or cooling system. If you are married, your spouse may also qualify for a credit of up to \$500 as long as you both made qualifying capital investments.

You will not qualify for this credit by simply switching to an energy source that is less expensive or free (investments of this nature may qualify for the alternative energy system credit).

For further instructions and a list of investments that qualify for the energy conservation credit, see Montana Form ENRG-C. In addition, refer to *revenue.mt.gov* for more information such as specific examples of what investments may or may not qualify. When you claim this credit, include a copy of Form ENRG-C with your tax return.

Line 5 – Alternative Fuel Credit

You can claim a credit against your income tax liability for the cost of converting your motor vehicle to operate on an alternative fuel. Your credit is equal to 50% of the cost to convert your motor vehicle for a maximum credit of up to \$1,000.

In order to qualify for this credit, your motor vehicle has to be licensed in Montana and the conversion has to be from gasoline to an alternative fuel, such as natural gas, liquefied petroleum gas, liquefied natural gas, hydrogen, electricity, or other combinations.

For further instructions on the alternative fuel credit and to calculate this credit, see Montana Form AFCR. When you claim this credit, include a copy of Form AFCR with your tax return.

Line 6 – Health Insurance for Uninsured Montanans Credit

You can claim a credit against your income tax liability if your business provides health insurance coverage for its employees. Your credit is a percentage of the premium payments that you made throughout the year for a maximum credit of up to \$3,000 per year.

In order to qualify for this credit, as an employer you meet the following criteria:

- You have been in business in Montana for at least 12 months.
- You employ at least 2 but not more than 20 employees who work at least 20 hours a week.
- You pay at least 50% of each of your employees' health insurance premiums.

Your credit is limited to a maximum of 10 employees and should include small employer group health insurance under the Small Employer Health Insurance Availability Act.

Your eligibility for this credit is not affected if you claimed the federal small business health care tax credit.

For further instructions on the health insurance for uninsured Montanans credit, and to calculate this credit, see Montana Form HI. When you claim this credit, include a copy of Form HI with your tax return.

Line 7 – Elderly Care Credit

You can claim a credit against your income tax liability for paying certain expenses in order to provide care to an elderly family member. Your credit cannot exceed \$5,000 for one qualifying family member, or \$10,000 for the care of two or more qualifying family members.

In order to qualify for this credit, you need to care for an elderly family member who is at least 65 or has been determined to be disabled by the Social Security Administration, and who has a family income of \$15,000 or less if not married, or \$30,000 or less if married. In addition, your Montana adjusted gross income must be less than \$55,000 if your filing status is single or married filing jointly, or \$27,500 if your filing status is married filing separately. For further instructions on the elderly care credit and to calculate this credit, see Montana Form ECC. When you claim this credit, include a copy of Form ECC with your tax return.

Line 8 – Recycle Credit

You can claim a credit against your income tax liability for the investment that your business makes in depreciable equipment or machinery that you use to collect, process, or manufacture a product from reclaimed material. Your credit is equal to 25% of the first \$250,000 invested in the property, 15% of the next \$250,000 invested and 5% of the next \$500,000 invested. You are not entitled to any additional credit for property that exceeds \$1 million.

For further instructions on the recycle credit, and to calculate this credit, see Montana Form RCYL. When you claim this credit, include a copy of Form RCYL with your tax return.

Line 9 – Innovative Educational Program Credit

You can claim a credit against your tax liability for donations made to the innovative educational program. Your credit cannot exceed \$150. If you file a joint tax return, each taxpayer can receive up to \$150.

You are not allowed to take this credit if you deducted the same amount as a charitable contribution on Schedule III.

To qualify for the credit, you must preapprove your donation on the Education Donations Portal, *https://svc.mt.gov/dor/ educationdonations/*. Once your donation is preapproved, you will receive a confirmation code that you must keep in your records.

Line 10 – Student Scholarship Educational Credit

You can claim a credit against your tax liability for donations made to a Student Scholarship Organization. Your credit cannot exceed \$150. If you file a joint tax return, each taxpayer can receive up to \$150.

You are not allowed to take this credit if you deducted the same amount as a charitable contribution on Schedule III.

To qualify for the credit, you must preapprove your donation on the Education Donations Portal, *https://svc.mt.gov/dor/ educationdonations/*. Once your donation is preapproved, you will receive a confirmation code that you must keep in your records.

Nonrefundable Carryover Credits (Lines 11-23)

Line 11 – Biodiesel Blending and Storage Credit

You can claim a credit for the cost of investments in depreciable property used for storing or blending biodiesel made from Montana products with petroleum diesel for sale. This credit can be carried over for seven succeeding tax years if the facility is blending or storing biodiesel for blending. If the facility ceases blending biodiesel for sale for a period of 12 consecutive months within five years of claiming the credit, the credit is subject to recapture. If the facility's biodiesel sales are not at least 2% of all diesel sales by the end of the third year after the credit is initially claimed, the credit is subject to recapture. For detailed instructions, see Montana Form BBSC. If you claim this credit, include a copy of Form BBSC with your tax return.

Line 12 – Contractor's Gross Receipts Tax Credit

You can claim a credit against your income tax liability for the public contractor's gross receipts tax that your business has paid, or has been withheld and remitted on your behalf, throughout the year. The amount of credit cannot exceed your tax liability, and any credit balance remaining can be carried forward for up to five subsequent years. If you are carrying forward a credit, the oldest gross receipts tax amounts will be used first to offset credit claims.

When you claim this credit, you must provide your Contractor's Gross Receipts (CGR) Account ID in the space provided. This Account ID was created when your CGR account was registered with the Department of Revenue, and is where your gross receipts tax has been deposited. If you are requesting credit from more than one CGR account, mark the box indicating multiple accounts and include a schedule detailing how much credit should be taken from each CGR account. If you do not know your CGR Account ID, call us at (406) 444-6900 and we will provide it to you.

Line 13 – Geothermal Systems Credit

If you are a resident of Montana, you can claim a credit against your income tax liability for the cost of purchasing and installing a geothermal system in your principal home. The amount of the credit cannot exceed \$1,500 and is applied in the year that you installed your geothermal system. The balance of your credit that is not used can be carried forward and applied against subsequent income tax liabilities for a period of seven years. You cannot claim both the alternative energy systems credit and the geothermal systems credit for the same investment.

For further instructions on the geothermal systems credit, and to calculate this credit, see Montana Form ENRG-A. When you claim this credit, include a copy of Form ENRG-A with your tax return.

Lines 14a and 14b – Alternative Energy Systems Credit

Line 14a – Nonfossil form of energy: If you are a resident of Montana, you can claim a credit against your income tax liability for the cost of purchasing and installing an energy system that uses a recognized nonfossil form of energy such as, but not limited to, solar energy, wind energy, solid waste and organic waste in your principal home. Your total credit cannot exceed \$500 per taxpayer. Any balance of your credit that is not used in 2017 can be carried forward and applied to future income tax liabilities for a period of four succeeding tax years. You cannot claim both the alternative energy systems credit and the geothermal systems credit for the same investment.

Line 14b – Low emission wood or biomass combustion: If you are a resident of Montana, you can claim a credit against your income tax liability for the cost of purchasing and installing an energy system using a low emission wood or biomass combustion device, such as a pellet or wood stove in your principal home. You can also claim the credit for installing certain outdoor hydronic heaters or masonry heaters. Your total credit cannot exceed \$500 per taxpayer. Any balance of your credit that is not used in 2017 can be carried forward and applied to future income tax liabilities for a period of four succeeding tax years.

For further instructions on the alternative energy systems credit, and to calculate this credit, see Montana Form ENRG-B. When you claim this credit, include a copy of Form ENRG-B with your tax return.

Line 15 – Alternative Energy Production Credit

You can claim a credit against your income tax liability for an investment of \$5,000 or more that your business makes in depreciable property for the use of a commercial system or a net metering system that is located in Montana and that generates energy by means of an alternative renewable energy source.

The amount of your credit is limited to 35% of the eligible cost associated with the purchasing, installing and upgrading of the alternative energy system. Your credit is further limited in that it can only be applied against the tax liability due as a consequence of the alternative energy system generating taxable or net income. Your credit cannot exceed that portion of your tax liability that results from taxable or net income generated as a result of the system. Your unused credit can be carried forward and applied to future income tax liabilities for a period of seven years. An exception to the seven-year carryforward period applies when your investment is located within the exterior boundaries of a Montana Indian reservation.

For further instructions on the alternative energy production credit and to calculate this credit, see Montana Form AEPC. When you claim this credit, include a copy of Form AEPC with your tax return.

Line 16 – Dependent Care Assistance Credit

If you are an employer in Montana, you can claim a credit against your income tax liability for the amount that you paid or incurred during the year to provide dependent care assistance to your employees. There are two programs that are available to you that qualify for this credit, including:

- A dependent care assistance credit.
- A dependent care information and referral service credit.

For further instructions about the amount of the credit that is available, the carry forward provisions and how to calculate these credits, see Montana Form DCAC. When you claim these credits, include a copy of Form DCAC with your tax return.

Line 17 – Historic Property Preservation Credit

You can claim a credit against your income tax liability for your own qualified rehabilitation expenditures. The allowable Montana credit is 25% of the federal rehabilitation

Page 35

credit provided for in IRC Section 47(a)(2). The credit may not be allocated between spouses unless the property is used by a small business corporation or a partnership in which they are shareholders or partners. When you claim this credit, include a copy of your federal Form 3468 with your tax return. If the federal credit was transferred to you, the owner who transferred it, not you, has to claim the Montana credit.

Please note: The credit previously allowed for creating a conservation easement, which was an alternative to the credit described above, expired on December 31, 2011. Therefore, no credit can be claimed for a conservation easement created after 2011. Unused amounts from a credit for an easement claimed prior to January 1, 2012 can be carried forward up to six years after the easement was created.

Line 18 – Infrastructure User Fee Credit

You can claim a credit against your income tax liability for the fees attributable to the use of the infrastructure. Your credit is the total of the interest and principal paid as reported in the letter from the Montana Board of Investments.

When you claim this credit, include a copy of the letter from the Montana Board of Investments detailing the principal and interest paid. You can carry back three years or carry forward seven years any of your unused infrastructure user fee credit.

For further instructions on the infrastructure user fee credit, and to calculate the credit, see Montana Form IUFC. When you claim this credit, include a copy of Form IUFC with your tax return.

Line 19 – Empowerment Zone Credit

You can claim a credit against your income tax liability if you are an employer who has a business in an empowerment zone. The credit is based on the number of qualifying new employees and is equal to \$500 for each qualifying employee in the first year of employment, \$1,000 for each qualifying employee in the second year of employment and \$1,500 for each qualifying employee in the third year of employment. To be eligible for this credit, you have to be certified by the Montana Department of Labor and Industry.

Your credit can be carried back three years and carried forward seven years. The entire amount of your credit that you do not use in the year that you earned it has to be carried first to the earliest tax year that the credit can be applied and then to each succeeding tax year.

Line 20 – Increasing Research Activities Credit

The Increasing Research and Development activities credit expired on December 31, 2010. Therefore, a current year credit cannot be claimed for periods beginning after that date. Any unused credit from a prior period can be carried forward for up to 15 tax years. If you are claiming unused credit carryforward, include a detailed schedule of the credit carryforward with your tax return.

Line 21 – Mineral and Coal Exploration Incentive Credit

You can claim a credit against your income tax liability for the certified expenditures for mining exploration activities involving mineral and coal deposits. In determining your credit, your qualified expenditures include those costs that you incurred for activities that directly support the exploration at a specific site. Your credit cannot exceed 50% of that portion of your tax liability that is related to the production from the mining operation for which the exploration activity occurred.

You need to apply for the certification of expenditures incurred by sending the Montana Form MINE-CERT to the department within 60 days after the close of the calendar year. The department will make a determination about the certification of the expenditures by September 30.

For further instructions on the mineral and coal exploration incentive credit, and to calculate this credit, see Montana Form MINE-CRED. When you claim this credit, include copies of Forms MINE-CRED and MINE-CERT with your tax return.

Line 22 – Adoption Credit

You can claim a credit against your income tax liability if you finalized the adoption of an eligible child in 2017. An eligible child is:

- any child under age 18, or
- any disabled person physically or mentally unable to take care of himself or herself.

The amount of the credit is \$1,000 per child. If the amount of the credit exceeds your tax liability for 2017, you can carry forward the unused credit to the next five tax years. For Montana purposes, this carryforward applies only to adoptions that were finalized on or after January 1, 2007. Also, the legal adoption of a stepchild does not qualify for the federal or Montana credit. Include a copy of federal Form 8839 for the year of the adoption with your tax return.

Refundable Credits (Lines 24-26)

Line 24 – Elderly Homeowner/Renter Credit

The Montana elderly homeowner/renter credit is a property tax relief program that provides you with a refundable credit of up to \$1,000 if you are age 62 or older, have resided in Montana for at least nine months during the year, occupied a Montana residence for at least six months during the year, and your gross household income is less than \$45,000.

For further instructions on the elderly homeowner/ renter credit, and to calculate this credit, see Form 2EC instructions at the back of this booklet.

Line 25 – Emergency Lodging Credit

A refundable tax credit is available for licensed establishments that provide short-term emergency lodging under the Emergency Lodging Program. The program helps provide lodging for individuals or families who have been displaced from their residence and have been referred to the establishment by a charitable organization approved by the Montana Department of Public Health and Human Services.Visit http://dphhs.mt.gov/publichealth/FCSS/ PublicAccommodations/emergency/odging for additional information regarding participation in this program.

The credit is \$30 for each night of lodging provided by the establishment with a maximum of five nights' lodging for each individual or family. An individual may claim the credit if they are the owner of the establishment or they have an ownership interest in the partnership or S corporation that owns the establishment.

For further instructions on the emergency lodging credit, and to calculate this credit, see Montana Form ELC. When you claim this credit, include a copy of Form ELC with your tax return.

Line 26 - Unlocking Public Lands Credit

The Unlocking Public Lands program allows a landowner to enter into a contractual agreement with the Montana Department of Fish, Wildlife and Parks to provide public recreational access where no legal public access currently exists. The landowner may receive an annual tax credit in the amount of \$750 per agreement (up to a maximum of \$3,000 tax credit per year) for allowing such access. For additional information, refer to *fwp.mt.gov*.

SCHEDULE VI – CREDIT FOR AN INCOME TAX LIABILITY PAID TO ANOTHER STATE OR COUNTRY

If you are filing as a full-year or part-year resident and paid income tax to another state or country, use Schedule VI to determine the amount of nonrefundable credit that you may be able to claim on your Montana tax return. Specific information that will help complete selected lines follows. If you receive wages for work performed in North Dakota, see instructions for Form 2, Schedule V, line 1 on page 32.

Important: You are not entitled to this credit if the other state or country in which you filed an income tax return has allowed you a credit against the taxes that they have imposed on your net income because you are also subject to income tax on the same income in Montana.

Shareholders of an S corporation or partners in a Partnership: If you are a shareholder of an S corporation or a partner in a partnership and your S corporation or partnership pays an income tax to another state (including composite tax paid on your behalf) or country, you can claim a credit for your share of these income taxes paid by the entity. In order for you to claim this credit, the income tax paid by the S corporation or partnership has to be measured by and imposed on net income. This credit also applies to excise taxes or franchise taxes that are paid by the S corporation or partnership as long as they are imposed on and measured by net income. However, you are not allowed to use other taxes paid by your S corporation or partnership such as, but not limited to, franchise or license taxes or fees that are not imposed on or measured by net income, gross receipt taxes or gross sales taxes.

When you claim this credit for the taxes paid by your S corporation or partnership, in determining your Montana adjusted gross income, you have to add back your share of the S corporation's or partnership's federal tax deduction that is included in your total on Form 2, line 17, to your federal adjusted gross income on Form 2, Schedule I, line 13. This is required whether or not your S corporation or partnership separately or nonseparately stated the income tax deduction on your federal Schedule K-1.

Sourced and Taxable: in the following instructions, sourced and taxable means any income that must be reported to another state or foreign country in accordance with the other state or country's rules, and that is not subject to an exemption. If the income is partially exempt, only the part that is nonexempt can be used for the calculation of this credit. On a practical level, income that is sourced and taxable to another state is found on the line after state specific additions and subtractions to federal adjusted gross income, but before state deductions (standardized or itemized) and personal exemptions. In general, this line is labeled as the state specific adjusted gross income.

Taxes Paid to Another Country: Individuals are not entitled to a Montana tax credit for taxes paid to a foreign country unless they have unused federal foreign tax credit that is not eligible to be carried back or carried forward to another tax year under IRC 904(c). As a result, this credit can be claimed only when specific circumstances occur, e.g., when that year no foreign tax credit is claimed for federal tax purposes. You cannot claim this credit if you deduct the foreign tax on Schedule III, line 12 or anywhere else in determining Montana taxable income.

Line 1

Enter the total income sourced and taxable to the other state that is also included in your Montana taxable income. This amount may differ from what you calculated as your total taxable income on the other state's form. For example, you worked in both Utah and Montana during the year and your total wages were \$50,000, with \$10,000 earned in Utah. Enter \$10,000 on line 1.

Do not include income on this line that is not taxable in Montana. For example, if a portion of your total wages came from \$2,000 you earned in tips in Utah and you included that portion in the subtraction you claimed on Schedule II, line 14 on your Montana return, then do not report that income on Schedule VI, line 1.

Line 2

Enter the total income sourced and taxable to the other state or country. See Sourced and Taxable above to find the appropriate amount of income on another state return.

Line 4

Enter the actual tax liability paid by you or on your behalf to the other state or country. This amount comes from either an individual income tax return you filed or a composite tax return filed on your behalf by a partnership or S corporation.

Important: Do not include any penalties and interest paid to the other state or country.

Line 7

When calculating the credit for taxes paid to another country, you must deduct the amount of credit claimed for federal tax purposes before foreign tax credit limitations if applicable, before reporting the result on this line.

SCHEDULE VIII – SPECIAL TRANSACTIONS, NOL ELECTION AND AMENDED RETURN INFORMATION

Part I. Reporting of Special Transactions

Complete this part only if you and or your spouse had to file one or more of the federal Form(s) 8824, 8865 or 8886.

If you answered yes to one or more of the statements, you need to include a copy of your federal tax return, Form 1040, with your Montana return.

Part II. Net Operating Loss (NOL) Carryback Election and Special Carryback Period

If you chose to forgo a carryback of the NOL you calculated on Schedule A of the Form NOL, you must make this election by the due date, including the extension for filing Form 2. Once you elect to forgo the carryback period, you cannot revoke it.

Part III. Amended Return. Check the appropriate box(es).

When amending a return, check the appropriate box(es) reflecting the reason(s) why you are amending your return. In the table, provide information about the lines you corrected that result in a change to your taxable income or to the credit(s) you are claiming

Federal and State E-Filing Options

- Montana Free File Visit *montanafreefile.org* for help with free filing options.
- Tax Preparer Professionals Your preparer can e-file your federal and state tax returns at the same time. Request direct deposit if you expect a refund.
- Retail or Online Software You can use retail or online software to prepare and file your returns on your own. Provide your bank information for direct deposit if you expect a refund.

FAQS-FREQUENTLY ASKED QUESTIONS

The answers to these questions are identified by number on pages 38-42.

Filing Requirements

- Do I have to file a Montana individual income tax return?
- I have to file a Montana individual income tax return. Which form is appropriate for my situation?
- How do I know whether I am a full-year resident, nonresident, or a part-year resident of Montana for individual income tax purposes?
- When do I have to file my Montana tax return?
- What does the checkbox that asks "Do you want to allow another person (such as a paid preparer) to discuss this return with us?" mean?
- If I choose to file a paper return, where do I mail it?

Electronic Filing and Payment Options

- What options do I have to file my Montana tax return electronically?
- If I file my return electronically, what information do I have to send in and what documents do I have to keep?
- What options do I have to pay my Montana taxes electronically?

Late Filed Returns

- What happens if I do not file my Montana tax return on time?
- What if I need more time to file my Montana tax return?

Amended Returns

- What do I do if I made an error on my income tax return and I now want to correct it?
- I filed an amended federal tax return with the Internal Revenue Service, or the Internal Revenue Service adjusted my federal tax return. Do I have to report this change to Montana? If so, how do I report this change?

Penalty and Interest

- What happens if my payment is late?
- What is the interest rate on unpaid taxes?

Refund Information

I How can I check on my refund?

Special Situations

I am on active duty in the regular armed forces and currently serving in an area designated as a "combat" zone" or "contingency operations." I am unable to file my 2017 Montana tax return by April 17, 2018. Can I (and my spouse) obtain an extension to file?

- My spouse has a past-due child support obligation and I don't want my refund to be applied to this debt. What can I do?
- A mental or physical disability prevents me from completing and filing a tax return. What can I do?
- I How do I file for a deceased person?
- I have heard that special rules apply to wages that Montana residents earn in North Dakota, or North Dakota residents earn in Montana. What are those rules?
 - I am a Montana resident. How do those rules apply to me?
 - I am a North Dakota resident. How do those rules apply to me?

Tax Records

- What should I do if I did not receive a Form W-2, wage and tax statement, from my employer or I misplaced it?
- B How long do I need to maintain my tax records after I file my state tax return?

Do I have to file a Montana individual income tax return?

If you are a resident, nonresident, or part-year resident, you have to file a Montana individual income tax return when you have Montana source income and your federal gross income, excluding unemployment compensation, is equal to or greater than the threshold for your filing status.

IF your filing status is…	AND at the end of 2017 you were	THEN you have to file a tax return if your federal gross income, excluding unemployment compensation was at least		
Single, or married	Under 65	\$4,510		
filing separately	65 or older	\$6,910		
Head	Under 65	\$9,020		
of household	65 or older	\$11,420		
	Both under 65	\$9,020		
Married filing jointly with	One spouse 65 or older	\$11,420		
your spouse	Both spouses 65 or older	\$13,820		

You are entitled to an additional exemption if you are blind or your spouse is blind. Increase your federal gross income by \$2,400 to determine if you must file.

I have to file a Montana individual income tax return. Which form is appropriate for my situation?

To use Montana Form 2EZ, you need to be able to answer yes to all of the following:

- I was a Montana resident for all of 2017.
- I am filing as a single person or as a married person filing a joint tax return.
- My spouse and I were under 65 and not blind at the end of 2017.
- I am claiming no dependents.
- My only income is from wages, interest, dividends or unemployment compensation.
- I am claiming the standard deduction rather than itemizing deductions.
- I am not claiming any credits.
- I did not have any military or tribal income that is exempt from income tax
- I am not claiming any tax withheld from mineral royalty payments or pass-through income from Montana Schedule K-1.
- I am not claiming any subtraction such as deposits in accounts regulated by the Montana Medical Care Savings Account Act, the Family Education Savings Act, the Montana First-Time Home Buyer Savings Account Act or the Achieving a Better Life Experience Act.

If you answer NO to at least one of these questions, you must file a Form 2.

How do I know whether I am a full-year resident, nonresident, or a part-year resident of Montana for individual income tax purposes?

You are a resident of Montana for individual income tax purposes if you live in Montana or if you maintain a permanent home in Montana. A permanent home in Montana means a dwelling place you habitually use as your home, whether or not you own it and whether or not you may someday leave. You do not lose your Montana residency if you leave the state temporarily with the intention of returning. Your Montana residency is lost when you move outside of Montana with no intention of returning. Unless there is a specific exception under Montana law, if you establish Montana residency for any other purpose, you are considered a Montana resident for income tax purposes.

You are a full-year nonresident of Montana if you were not a resident for whole tax year.

You are a part-year resident of Montana if you moved to or from Montana during the tax year with the intention of establishing a permanent residence in your new state.

A nonresident or part-year resident who must file a Montana tax return needs to use Form 2.

When do I have to file my Montana tax return?

You must file your 2017 Form 2 tax return by April 17, 2018. If filing after April 17, 2018, see FAQs 0 and 0.

What does the checkbox that asks "Do you want to allow another person (such as a paid preparer) to discuss this return with us?" mean?

If you mark the "Yes" box, we can discuss any concerns that we might have about your 2017 tax return—for example, a missing W-2—with a third party designee. If you mark the "No" box or do not mark a box, we cannot discuss your return with anyone but you or someone to whom you have given a power of attorney that allows us to discuss the return with them.

If you and your spouse are filing a joint return or separately on the same form, and the "Yes" box is marked, each of you is authorizing us to call the third party designee to answer any questions that arise while we are processing your 2017 tax return.

By marking "Yes," you are also authorizing us to:

- Request that the third party designee give us any information that is missing from your return.
- Respond to the third party designee's call to us for information about the processing of your return or the status of your refund or 2017 payment(s).
- Discuss certain notices from us about math errors, offsets and return preparation. Note: The department will only send notices directly to you, not to the third party designee.

You are not authorizing the third party designee to receive any refund check, bind you to anything (including any additional tax liability), receive any information about any other tax year or tax matter, or otherwise represent you before the department.

Please be aware that you cannot revoke this authorization. The authorization will, however, automatically end no later than the due date, without regard to extensions, for filing your next year's (2018) tax return. This is April 15, 2019, for most people.

If you want to expand or change the third party designee's authorization (for example, to verify any estimated payments you'll be making in the future), use Form POA, Power of Attorney, Authorization to Disclose Tax Information. Form POA is available at *revenue.mt.gov* or you can submit a POA through TransAction Portal (TAP) at *https://tap.dor.mt.gov*.

If I choose to file a paper return, where do I mail it?

We have two different mailing addresses for your paper return, if you choose not to file electronically. We do this so that if you are asking for a refund, we can get your refund processed and to you more quickly and efficiently.

If you are filing a tax return that includes no payment or if you are due a refund, mail your tax return to:



Montana Department of Revenue PO Box 6577 Helena, MT 59604-6577

If you are filing a tax return that includes a payment, mail your tax return and check to:

R

Montana Department of Revenue PO Box 6308 Helena, MT 59604-6308

- What options do I have to file my Montana tax return electronically?
- File by using the free electronic filing option available on *MontanaFreeFile.org* or *IRS.gov*.
- File both your Montana and federal tax returns at the same time through the federal/state electronic filing program either online or with software you download (options may be free or low-cost). You can find additional information at *www.irs.gov* or at *revenue. mt.gov*. You can also find a list of approved e-file software products for Montana filing on our website.
- File through a tax professional who is an Authorized IRS E-file Provider.

If I file my return electronically, what information do I have to send in and what documents do I have to keep?

If you file electronically, you don't have to mail a paper copy of your tax return, any accompanying federal Forms W-2 and 1099, or any other Montana supplemental forms. When you file your tax return electronically, you represent that you have kept all the documents required as your tax record and that you will provide copies of these if we ask for them. You also don't have to sign a copy of your tax return and submit it to us. The act of completing and filing your tax return electronically is considered your authorized signature.

What options do I have to pay my Montana taxes electronically?

You can pay your Montana taxes electronically by using any of the following methods:

- Electronic funds withdrawal when e-filing your joint federal/state tax return. You can schedule a withdrawal for a date later than when you file your return. (There is no fee for an electronic funds withdrawal.)
- E-checks (There is no fee for an e-check payment.)
- Credit/debit cards (There is a small fee for a credit card payment.)

To pay your Montana taxes electronically by e-check or using a credit/debit card, visit *revenue.mt.gov* and click on TransAction Portal (TAP) or Income Tax Express (ITE) e-payment services.

What happens if I do not file my Montana tax return on time?

Your return is considered late if you file after October 15. If you file your tax return late, you need to pay a late file

penalty of \$50, or 5% of the tax due for each month or partial month the return is late, not to exceed 25% of the tax due on the extended due date. There is a minimum penalty of \$50.

You do not owe a late file penalty if you file a late tax return for which you are receiving a refund before October 15. If you file a return claiming a refund after October 15, your refund will be reduced by the amount of late file penalty you owe.

1 What if I need more time to file my Montana tax return?

You are granted an automatic extension of time of up to six months for filing your Montana income tax return if you pay any tax, penalties and interest due on or before the date the return is filed.

What do I do if I made an error on my tax return and I now want to correct it?

If you discover that your tax return was incorrect, you have three years from the due date of the original tax return to file an amended Montana tax return to correct the mistake. Mark the "Amended Return" box found in the upper lefthand corner of the Montana tax return.

Important Include copies of any schedules submitted with the original filing, even if none of the amounts previously reported have changed. Do not forget to check your reason(s) for amending your return, and to provide an explanation of the changes on Schedule VIII.

If you file an amended tax return that reflects an increased tax liability, you may have the late payment penalty waived. To receive the waiver, simply mark the "Amended Return" box on the top left-hand corner of the tax return and pay the tax and applicable interest in full when you file the amended return. By marking this box and paying all tax and interest, you are treated as having requested a waiver of the late payment penalty.

I have filed an amended federal tax return with the Internal Revenue Service, or the Internal Revenue Service has adjusted my federal tax return. Do I have to report this change to Montana? If so, how do I report this change?

Yes, you have to report the change to Montana. Within 90 days after you receive notification that the Internal Revenue Service changed or corrected your federal taxable income, or 90 days after you change your federal taxable income by filing an amended federal return, you have to file an amended Montana tax return. If you do not file an amended Montana return within that 90 days, we have three years to adjust your Montana tax return to reflect the changes made on your federal tax return or make any other assessments of additional tax.

What happens if my payment is late?

If you do not pay all of your tax on or before April 17, 2018, you need to pay a late payment penalty. This penalty is 0.5% per month or fraction of a calendar month on the unpaid tax. This penalty cannot exceed 12% of the tax due.

If you do not pay your taxes by April 17, 2018, we will charge you interest at a rate of 4% per year, accrued daily. If you can't pay your tax in full, file your tax return by the due date and pay as much as you can with your tax return. If you wish to set up a payment plan, call us at (406) 444-6900 as soon as possible to discuss payment options and make arrangements to pay.

When you file as married filing separately on the same form or on separate forms and both spouses owe tax, penalties and interest need to be calculated separately for each spouse.

Whether you just pay your tax late or are making a payment as part of a payment plan you established with us, be sure to include your name, social security number and the tax year for which the payment is to be applied clearly on your payment. If you intend to have one payment applied to more than one social security number or tax year, include a statement with your payment that tells us how you want us to apply your payment.

What is the interest rate on unpaid taxes?

The current interest rate is 4%, and it will continue to be in effect through December 31, 2018. Under Montana law, the interest rate for all unpaid individual income taxes depends on the rate set by the Internal Revenue Service and may fluctuate each year.

I How can I check on my refund?

You can check the status of a refund you are expecting by visiting *revenue.mt.gov* and going to the "Where's My Refund?" link. You can also check the status of your refund by calling us at (406) 444-6900. We will be able to tell you the status of your refund once it is processed and in our computer system.

Whether you are checking the status of your refund online or by phone, you need to provide the following information:

- The social security number of the first taxpayer's name on your tax return, and
- The amount of the refund requested as shown on your tax return.
- I am on active duty in the regular armed forces and currently serving in an area designated as a "combat zone" or "contingency operations." I am unable to file my 2017 Montana tax return by April 17, 2018. Can I (and my spouse) obtain an extension to file?

Yes, you can. Montana law follows federal law with respect to the time allowed for filing a return. Therefore, the extension of time to file your Montana tax return is the same for filing your federal tax return. If you are serving in a combat zone or in a contingency operation, you (and/ or your spouse) can extend the filing of your Montana tax return for up to 180 days after your last day in a combat zone.

If you are filing your tax return under this provision, clearly write on the top of Montana Form 2, using red ink, "combat zone or contingency operations extension," and file your tax return within 180 days after your last day in a combat zone. If you file within the 180 days, you are not assessed any penalties or interest.

My spouse has a past-due child support obligation and I don't want my refund to be applied to this debt. What can I do?

If you do not want your refund to be applied toward your spouse's child support obligation, you can file your Montana tax return using Form 2 and filing status 3b, which is "married filing separate tax returns on separate forms." When using this filing status, each spouse claims his or her own income, losses, deductions, expenses, exemptions and credits, and your Montana refund would not be offset by your spouse's child support debt.

If you filed a joint return with your spouse and your refund was applied to your spouse's child support debt, you may be considered an "injured spouse" and we can help you resolve the matter. You need to contact us within 30 days after receiving notice that your refund was applied to your spouse's child support debt. If necessary, we can help you file the correct tax returns.

A mental or physical disability prevents me from completing and filing a tax return. What can I do?

If you have a filing obligation but are unable to complete and file a tax return because of a mental or physical disability, your authorized agent, guardian or person responsible for your care and property can prepare your tax return.

I How do I file for a deceased person?

If you are responsible for the financial affairs of a deceased person, you have to file a tax return for that person if his or her income exceeds the minimum filing requirements found in FAQ **1**. If you and the deceased person were married, you can file a joint tax return. If you are filing a joint return and you are the surviving spouse, that is all that is required. All other filers requesting the deceased taxpayer's refund must file the return and include a federal Form 1310 as well as any court documents appointing you as the personal representative.

This tax return has to include the income of that deceased spouse from the beginning of the year to the date of death in addition to the income of the surviving spouse for the entire year. Income of the deceased person received after the date of death should not be included on an individual tax return. Post-death income is reported on a fiduciary income tax return for a trust or estate, Montana Form FID-3.

I have heard that special rules apply to wages that Montana residents earn in North Dakota, or North Dakota residents earn in Montana. What are those rules?

Montana and North Dakota have a reciprocal agreement. If a Montana resident performs personal or professional services for an employer in North Dakota, the wages are treated as being earned in Montana and the Montana resident does not have to file a North Dakota income tax return reporting those wages. If a North Dakota resident performed personal or professional services for an employer in Montana, the wages are treated as being earned in North Dakota and the North Dakota resident does not have to file a Montana income tax return reporting those wages. The agreement also covers withholding taxes. Withholding is not required on wages treated as earned in the other state. The Montana-North Dakota agreement applies only to wages; other types of income, such as the self-employment income of an independent contractor or mineral royalties, are not included.

• I am a Montana resident. How do those rules apply to me?

Report all of your wages on your Montana return—you are not required to file a North Dakota income tax return (unless your employer withheld North Dakota taxes on wages covered by the agreement and you need to file a North Dakota return to get a refund of those taxes). You can also claim an exemption from future North Dakota withholding by completing North Dakota Form NDW-R and giving it to your North Dakota employer. You can get this form from your employer, by visiting *www.nd.gov/tax* or by writing to Office of State Tax Commissioner, State Capitol, Bismarck, ND 58505.

• I am a North Dakota resident. How do those rules apply to me?

Report all of your wages on your North Dakota return you are not required to file a Montana income tax return (unless your employer withheld Montana taxes on wages covered by the agreement and you need to file a Montana return to get a refund of those taxes). If you have to file a Montana return to get a refund, complete Form 2, following the instructions for filing under the reciprocal agreement, and file by April 17, 2018. File as a nonresident and do not report the wages that you earned in Montana as "Montana source income."

You can also claim an exemption from future Montana withholding by completing Montana Form MT-R annually. File a copy with your employer by February 28 of the calendar year for which you want it to apply, or within 30 days after you begin working or change your permanent residence. You can get this form from your employer, by visiting *revenue.mt.gov*, or by writing to Montana Department of Revenue, PO Box 5805, Helena, MT 59604-5805.

What should I do if I did not receive a Form W-2, wage and tax statement, from my employer or I misplaced it?

Your employer must issue a Form W-2 by January 31 if you earned wages during the previous calendar year. If you haven't received your Form W-2 by that date or you misplaced it, ask your employer to reissue it. You may also obtain this information by completing a Request for Copies of Tax Information (Form RTI) and submitting it to us in person, by fax or by mail. This form is available at *revenue.mt.gov* or call us at (406) 444-6900.

You still must file your tax return on time even if you do not receive your Form W-2. If you do not receive the missing information in time to file, you may complete federal Form 4852, Substitute for Form W-2, Wage and Tax Statement. Include Form 4852 with the return, estimating income and withholding taxes as accurately as possible. There may be a delay in any refund due while the information is verified. Keep a copy of the completed Form 4852 for your records.

If you receive a Form W-2 or W-2C (corrected form) after you filed your return using Form 4852 and the information differs from what you reported on your return, you must amend your Montana individual income tax return.

B How long do I need to maintain my tax records after I file my state tax return?

Depending on the tax year, keep all tax records for at least three or five years from the date that you filed your Montana tax return. The Montana statute of limitations for individuals is five years for tax periods beginning before January 1, 2015 and three years for periods beginning on or after that date. Keep property records and carryover information even longer.

Federal and State E-Filing Options

- Montana Free File Visit montanafreefile.org for help with free filing options.
- **Tax Preparer Professionals** Your preparer can e-file your federal and state tax returns at the same time. Request direct deposit if you expect a refund.
- Retail or Online Software You can use retail or online software to prepare and file your returns on your own. Provide your bank information for direct deposit if you expect a refund.

Worksheet II – Tax Benefit Rule for Federal Income Tax Refund (Do not complete this worksheet if you claimed the Montana standard deduction on your 2016 Montana return.)

A tax benefit recovery occurs when an amount you claimed as a deduction or credit in an earlier tax year is returned to you. Recoveries are taxable to the extent that you received a tax benefit from the deduction or credit.

The most common recovery in Montana is when you receive a federal tax refund during the current tax year for the paid federal taxes you included as an itemized deduction on the previous year's Montana return. A simple way to check if your federal refund is taxable is to subtract the refund you received in 2017 from the total federal income taxes you reported on Schedule III, lines 7a through 7d on your 2016 Montana return. If the result is larger than the \$5,000 (or \$10,000 if filing a joint return) you were allowed to deduct on line 7e on Schedule III of your 2016 Montana return, none of the refund is taxable.

This worksheet will help you determine how much, if any, of your federal tax refund you received in 2017 is taxable to Montana. You may use this worksheet only if all three of the following conditions exist:

- You received a federal tax refund in 2017;
- You claimed itemized deductions on your 2016 Montana return; and
- Your only tax benefit recovery in 2017 was a refund of federal taxes you claimed as a deduction on your 2016 Montana return.

If all three conditions do not exist, you need to use Worksheet IX, Tax Benefit Rule Recovery of Itemized Deductions. You also need to use Worksheet IX if you received a federal refund for taxes you reported in a year other than 2016 or you recovered any other item that you claimed as a deduction on your Montana return in 2016 or any other year (for instance, your insurance company reimbursed you for a medical expense you claimed as an itemized deduction).

You can get Worksheet IX by visiting *revenue.mt.gov* or by calling us at (406) 444-6900.

Befor	e you begin, see the instructions above and on page 14 for Schedule I, line 3 to determine if you		mn A (for single, joint, separate, or head		Column B (for spouse when filing separately		
	to complete Worksheet II.		of household)	using filing status			
1	Enter your total federal taxes paid in 2016 as reported on Form 2, Schedule III, lines 7a through 7d	1			1		
2	Enter the federal income tax refund you received in 2017	2			2		
3	Enter any refundable credits claimed on your 2016 federal Form 1040, lines 66a, 67, 68, 69, 72 and 73. If in 2016 you filed 1040A or 1040EZ, enter the amounts from Form 1040A lines 42a, 43, 44 and 45; or Form 1040EZ line 8a. These items are not attributable to taxes you paid	3			3		
4	Is line 3 greater than or equal to line 2? If yes, stop; your federal refund is not taxable. If no, subtract line 3 from line 2, and enter the result here. This is the portion of your federal refund that is a result of taxes you paid	4			4		
5	Subtract line 4 from line 1 and enter the result here, but not less than zero. This amount is your federal income taxes paid that were not refunded to you	5			5		
6	Enter the federal income taxes you deducted for 2016 as reported on Form 2, Schedule III, line 7e	6			6		
7	Is line 5 larger than line 6? If yes, stop; your federal refund is not taxable. If no, subtract line 5 from line 6, and enter the result here. This is the amount of taxes you deducted that were refunded to you	7			7		
8	Enter the itemized deduction you claimed on your 2016 Montana Form 2, Schedule III, line 30. If you took the standard deduction, stop; your federal income tax refund is not taxable	8		8			
9	Enter your 2016 Montana adjusted gross income from Form 2, line 41	9			9		
10	 2016 standard deduction. Enter the amount below that corresponds to your 2016 Montana individual income tax filing status. If your filing status was single or married filing separately, enter 20% (0.20) of line 9, but not less than \$1,980 or more than \$4,460. 						
	 If your filing status was married filing jointly or head of household, enter 20% (0.20) of line 9, but not less than \$3,960 or more than \$8,920 	10			10		
11	Subtract line 10 from line 8, and enter the result here. If the result is less than zero, stop; your federal refund is not taxable because you didn't receive a benefit from deducting federal income taxes	11			11		
12	Enter the smaller of line 7 or line 11 here. This is the portion of your federal tax deduction that reduced your taxable income and was refunded in 2017	12			12		
13	Enter here your 2016 Montana taxable income from Form 2, line 45. If your amount is less than zero, enter this amount as a negative amount	13			13		
14	If line 13 is zero or more, enter the amount from line 12 here and on Form 2, Schedule I, line 3. This is your taxable federal income tax refund.						
	If line 13 is less than zero (a negative amount), add lines 12 and 13.						
	 If your result remains less than zero (a negative amount), enter zero and stop here. None of your federal refund is taxable to Montana. 						
	 If your result is greater than zero (a positive amount), enter that amount here and on Form 2, Schedule I, line 3. This is your taxable federal income tax refund. 	14			14		

Worksheet III – Qualified Capital Gain Exclusion

If you sold a capital asset before January 1,1987, and are using the installment sale method to report the capital gain, you may be eligible for a 40% capital gain exclusion. If the amount on line 16 of federal Schedule D is a loss, you are not allowed a capital gains exclusion. If the amount on line 16 of Schedule D is a gain, complete Worksheet III to determine the amount of your capital gain exclusion. See the instructions on page 22 for more information.

If your net losses exceed your net gains, do not complete this worksheet. You do not qualify for this exclusion.

		Column A (for single, joint, separate, or head of household)	Column B (for spouse when filing separately using filing status 3a)
1	Enter the amount from your federal Form 6252, Installment Sale Income, line 26, for the pre-1987 installment sale that you transferred to your federal Schedule D, line 11 or 12.	1	1
2	Enter your total short-term and long-term capital gains reported on federal Schedule D. (Do not include capital losses.)	2	2
3	Divide line 1 by line 2 and enter the percentage here as a decimal	3	3
4	Enter the amount from federal Schedule D, line 16, but not less than zero	4	4
5	Multiply the amount on line 4 by the percentage (%) on line 3	5	5
6	Multiply the amount on line 5 by 40% (0.40). Enter the result here and on Form 2, Schedule II, line 29. This is your Montana capital gain exclusion.	6	6

Worksheet IV – Partial Pension and Annuity Income Exemption

If your federal adjusted gross income from Form 2, line 38 is \$36,315 (\$38,370 if filing a joint return) or more, stop here. You do not qualify for this exemption. If your federal adjusted gross income is less than this amount, you may qualify for an exemption on all or part of the first \$4,110 of your reported taxable pension and annuity income (Form 2, line 16b) or IRA distributions not considered premature for federal income tax purposes (Form 2, line 15b). Complete Worksheet IV to determine the exemption amount. See the instructions on page 18 for more information.

Early distributions that required payment of the federal 5% or 10% additional tax do not qualify. Also, distributions considered premature according to federal regulations do not qualify. Subtract any nonqualifying distribution(s) from Form 2, line 15b before reporting amounts on this worksheet.

If you receive Tier II Railroad Retirement benefits, see the instructions for Form 2, Schedule II, line 24, on page 21.

			blumn A (for single, t, separate, or head of household)	Column B (for sp when filing separ using filing status	rately
1	Enter your federal adjusted gross income from Form 2, line 38 here	1			1
2	Federal adjusted gross income limitation amount	2	\$34,260	\$34,260	2
	If line 1 is less than line 2, enter on Form 2, Schedule II, line 11 the smaller of your pension and annuity income, or \$4,110 for each person who has pension and annuity income. Stop here; do not complete the remainder of this worksheet.				
3	If line 1 is larger than line 2, subtract line 2 from line 1 and enter the result here	3			3
4	Fill out only one of the following. If your filing status is:				
4a	Single, head of household or joint and only one spouse has pension and annuity income. Enter the smaller of that spouse's taxable pension and annuity income or \$4,110	4a			
4b	Married filing separately. Enter the smaller of each spouse's taxable pension and annuity income or \$4,110 in columns A and B	4b			4b
4c	Joint and both spouses have pension and annuity income. Enter the smaller of each spouse's taxable pension and annuity income or \$4,110 in the following space: Spouse 1 ► Spouse 2 ► Add together Spouse 1 and Spouse 2; enter the total in Column A, line 4c	4c			
5	Multiply the amount on line 3 by 2 and enter the result here	5			5
6	Pension and annuity exemption. Subtract line 5 from line 4a, 4b or 4c, whichever applies. If the result is zero or negative, you are not eligible for the pension and annuity exemption. If the number is positive, enter the result here and on Form 2, Schedule II, line 11. This is your partial pension and annuity exemption.	6			6

ately on the same form," each spouse needs to complete his or her own column of the standard		· · · · ·	Column B (for spouse when filing separately using filing status 3a)							
Enter your Montana adjusted gross income from Form 2, line 41 here	1			1						
Multiply the amount on line 1 by 20% (0.20) and enter the result here	2			2						
Enter the amount below that corresponds to your filing status	3			3						
If your filing status is single or separate (Form 2 filing status 1, 3a, 3b or 3c), enter \$4,510. <i>This is your maximum standard deduction.</i>										
If your filing status is joint or head of household (Form 2 filing status 2 or 4), enter \$9,020. <i>This is your maximum standard deduction.</i>										
Enter the amount from line 2 or line 3, whichever is smaller	4			4						
Enter the amount below that corresponds to your filing status	5			5						
If your filing status is single or separate (Form 2 filing status 1, 3a, 3b or 3c), enter \$2,000. <i>This is your minimum standard deduction.</i>			<u> </u>							
If your filing status is joint or head of household (Form 2 filing status 2 or 4), enter \$4,000. <i>This is your minimum standard deduction.</i>										
Enter here and on Form 2, line 42, the amount from line 4 or line 5, whichever is larger. This is your standard deduction.	6			6						
	Multiply the amount on line 1 by 20% (0.20) and enter the result here Enter the amount below that corresponds to your filing status If your filing status is single or separate (Form 2 filing status 1, 3a, 3b or 3c), enter \$4,510. This is your maximum standard deduction. If your filing status is joint or head of household (Form 2 filing status 2 or 4), enter \$9,020. This is your maximum standard deduction. Enter the amount from line 2 or line 3, whichever is smaller Enter the amount below that corresponds to your filing status 1, 3a, 3b or 3c), enter \$2,000. This is your minimum standard deduction. If your filing status is single or separate (Form 2 filing status 1, 3a, 3b or 3c), enter \$2,000. This is your minimum standard deduction. If your filing status is single or separate (Form 2 filing status 1, 3a, 3b or 3c), enter \$2,000. This is your minimum standard deduction. If your filing status is joint or head of household (Form 2 filing status 2 or 4), enter \$4,000. This is your minimum standard deduction. If your filing status is joint or head of household (Form 2 filing status 2 or 4), enter \$4,000. This is your minimum standard deduction. Enter here and on Form 2, line 42, the amount from line 4 or line 5, whichever is larger. This is	rately on the same form," each spouse needs to complete his or her own column of the standard ction worksheet.1Enter your Montana adjusted gross income from Form 2, line 41 here	rately on the same form," each spouse needs to complete his or her own column of the standard ction worksheet.separate, or head of household)Enter your Montana adjusted gross income from Form 2, line 41 here	rately on the same form," each spouse needs to complete his or her own column of the standard ction worksheet.separate, or head of household)filing separately using status 3a)Enter your Montana adjusted gross income from Form 2, line 41 here.11Multiply the amount on line 1 by 20% (0.20) and enter the result here21Enter the amount below that corresponds to your filing status31If your filing status is single or separate (Form 2 filing status 1, 3a, 3b or 3c), enter \$4,510. This is your maximum standard deduction.31If your filing status is joint or head of household (Form 2 filing status 2 or 4), enter \$9,020. This is your maximum standard deduction.41Enter the amount from line 2 or line 3, whichever is smaller41Enter the amount below that corresponds to your filing status51If your filing status is single or separate (Form 2 filing status 2 or 4), enter \$9,020. This is your maximum standard deduction.5If your filing status is single or separate (Form 2 filing status 1, 3a, 3b or 3c), enter \$2,000. This is your minimum standard deduction.5If your filing status is single or separate (Form 2 filing status 1, 3a, 3b or 3c), enter \$2,000. This is your minimum standard deduction.5If your filing status is joint or head of household (Form 2 filing status 2 or 4), enter \$4,000. This is your minimum standard deduction.5If your filing status is joint or head of household (Form 2 filing status 2 or 4), enter \$4,000. This is your minimum standard deduction.5If your filing status is joint or head of household (Form 2 filing status 2 or 4), enter \$4,000. This						

Worksheet V – Standard Deduction

Worksheet VI-QMIP – Qualified Mortgage Insurance Premiums Deduction Caution - See instructions on page 25.

If you have completed the Qualified Mortgage Insurance Premiums Deduction Worksheet for your federal return, you do not need to complete this worksheet. You are allowed the same deduction. If you did not complete the federal worksheet, use this worksheet to calculate the amount you are allowed to deduct.

1	Enter the total premiums you paid in 2017 for qualified mortgage insurance for a contract issued after December 31, 2006	1	
2	Enter your federal adjusted gross income from Form 2, line 38a 2		
3	Enter \$100,000		
4	Is the amount on line 2 more than the amount on line 3?		
	No Your deduction is not limited. Enter the amount from line 1 above on Form 2, Schedule III, line 14.	_	
	Yes ► Subtract line 3 from line 2. If the result is not a multiple of \$1,000, increase it to the next multiple of \$1,000. For example, increase \$425 to \$1,000; increase \$2,025 to \$3,000. Enter the result here		
5	Divide line 4 by \$10,000. Enter the result as a decimal. If the result is 1.0 or more, enter 1.0	5	
6	Multiply line 1 by line 5 and enter the result here	6	
7	Subtract line 6 from line 1. Enter the result here and on Form 2, Schedule III, line 14. This is your qualified mortgage insurance premiums deduction.	7	

Worksheet VI-IDL – Itemized Deduction Limitation

			umn A (for single, joint, separate, or head of household)	Column B (for spouse filing separately using status 3a)	
1	From Form 2, Schedule III, add lines 4 through 6, 7e through 20, and 26 through 29 and enter the result here	1			1
2	From Form 2, Schedule III, add lines 4, 5, 6, 7e, 15, 20 and 29 and enter the result here	2			2
3	Subtract line 2 from line 1 and enter the result here. If the result is zero, stop here and enter the amount from line 1 on Form 2, line 42. You do not have to complete this worksheet	3			3
4	Multiply the amount on line 3 above by .80 (80%) and enter the result here	4			4
5	Enter your Montana adjusted gross income from Form 2, line 41 here	5			5
6	Enter here \$313,800 if filing jointly, \$287,650 if filing head of household, \$261,500 if filing single or \$156,900 if married filing separately	6			6
7	Subtract line 6 from line 5. If the result is zero or less, stop here and enter the amount from line 1 above on Form 2, line 42. You do not have to complete this worksheet	7			7
8	Multiply line 7 by 0.03 (3%) and enter the result here	8			8
9	Enter the smaller of the amounts on line 4 or line 8 here	9			9
10	Subtract line 9 from line 1. Enter the result here and on Form 2, Schedule III, line 30. This is your total itemized deductions.	10			10

Worksheet VII – Calculation of Interest on Underpayment of Estimated Taxes – Short Method

You usually have to pay your income taxes throughout the year. You can pay through employer withholding or by making installment payments of estimated taxes or through a combination of both. If you have to pay estimated taxes and you did not pay enough during the year by each of the four quarterly installment payment dates, you may owe interest on your underpayment of those estimated taxes even if you pay the full amount of tax you owe when you file your return.

You are not required to make estimated tax payments if one of the following conditions applies to you:

- Your tax liability (after withholding and estimated tax payments) is less than \$500.
- You did not have a 2016 income tax liability and you were a citizen or resident of the United States the entire year.
- Your underpayment was due to a casualty, disaster or other unusual circumstance.
- You retired in either 2016 or 2017 after reaching the age of 62.
- You become disabled in either 2016 or 2017.
- You are a farmer or rancher and 66 2/3% of your 2017 gross income is derived from your farming and ranching operation. Your 66 2/3% farming and ranching income is determined annually and is based on your 2016 gross income. Note that Montana does not use the same "look back" period that the Internal Revenue Service uses to determine the percentage of your farming and ranching income for federal income tax purposes.

If you did not pay in advance at least 90% of your 2017 income tax liability (after applying your tax credits) or 100% of your 2016 income tax liability (after applying your tax credits), you may have to pay interest on the underpayment of your estimated taxes.

If you are required to pay interest on your underpayment, you can use this short method to determine your interest, but only if one of the following conditions applies to you:

- · You made no estimated tax payments (in other words, your only payments were Montana withholding); or
- You made four equal estimated payments by the required due dates; or
- · Your taxable year on your federal return was 12 full months.

If you are not eligible to use this short method to calculate your interest on your underpayment, use Montana Form EST-I, Interest on Underpayment of Estimated Tax Payments. You can get this form by visiting *revenue.mt.gov* or by calling us at (406) 444-6900.

If you are "married filing separately on the same form," enter the sum of columns A and B for each item.

1	Enter your 2017 combined total tax due reported on Form 2, line 54 here	1	
2	Multiply line 1 by 90% (0.90) and enter the result here	2	
3	Combine the amounts on Form 2, lines 55, 56 and 57, the portion of line 58 that includes amounts credited from prior year's tax refunds, and line 60. Enter the result here	3	
4	Subtract line 3 from line 1 and enter the result here. If your result is \$500 or less, stop here; you do not owe interest on your underpayment	4	
5	Enter the income tax liability that you reported on your 2016 Form 2, line 54 or 2016 Form 2EZ, line 15 here	5	
6	Enter the smaller of line 2 or line 5 here	6	
7	Combine the amount on line 3 above with the estimated tax payments that you reported on your 2017 Form 2, line 58. Enter the result here	7	
8	Subtract line 7 from line 6. If the result is zero or less, stop here; you do not owe interest on your underpayment. This is your total underpayment for 2017.	8	
9	Multiply line 8 by 0.02663 and enter the result here	9	
10	If you paid the amount on line 8 on or after April 17, 2018, enter zero. If you paid the amount on line 8 before April 17, multiply the amount on line 8 by the number of days you paid before April 17 and then by 0.0001096 and enter the amount here	10	
11	Subtract line 10 from line 9. Enter the result here and on Form 2, line 66. This is your interest on the underpayment of estimated taxes.	11	

Worksheet VIII – Taxable Social Security Benefits for Form 2

The taxable amount of your social security benefits for Montana and federal purposes may be different. Complete this worksheet to figure out how much, if any, of your social security benefits are taxable in Montana.

Montana does not tax Tier I Railroad Retirement benefits. If you reported any portion of these benefits on your Form 2, line 20b as taxable benefits, enter that amount as a Montana subtraction on Form 2, Schedule II, line 23.

		Column A (for single, joint, separate, or head of household)	Column B (for spouse when filing separately using filing status 3a)
1	Enter the total amount from box 5 of all 1 your federal Form SSA-1099s 1		
2	Multiply line 1 by 50% (0.50) and enter result here	2	2
3	Add the amounts on Form 2, lines 7, 8a, 9, 10 through 14, 15b, 16b, 17 through 19 and 21. Enter the result here	3	3
4	Add the amounts on Form 2, Schedule I, lines 1 through 4, and 6 through 15, along with tax-exempt interest that you reported on Form 2, line 8b, which is not included on Form 2, Schedule I, line 1	4	4
5	Add lines 2, 3 and 4 and enter the result here	5	5
6	Add the amounts on Form 2, lines 24 through 33 plus any write-in adjustments on line 37 with the amounts on Form 2, Schedule II, lines 2 through 22, and 24 through 35. Enter the result here	6	6
7	Is the amount on line 6 less than the amount on line 5?		
	No None of your social security benefits are taxable. Enter zero on line 18 and go to line 19.		
	Yes ► Subtract line 6 from line 5 and enter the result here	7	7
8	 Enter the amount that corresponds to your filing status. If your filing status is: married filing jointly, enter \$32,000 in column A; single or head of household, enter \$25,000 in column A; married filing separately, enter \$16,000 in columns A and B 	8	8
9	Is the amount on line 8 less than the amount on line 7?		
	No None of your social security benefits are taxable. Enter zero on line 18 and go to line 19.		
	Yes ► Subtract line 8 from line 7 and enter the result here	9	9
10	 Enter the amount that corresponds to your filing status. If your filing status is: married filing jointly, enter \$12,000 in column A; single or head of household, enter \$9,000 in column A; married filing separately, enter \$6,000 in columns A and B 	10	10
11	Subtract line 10 from line 9 and enter the result here. If less than zero, enter zero	11	11
12	Enter here the smaller of line 9 or line 10	12	12
13	Multiply line 12 by 50% (0.50) and enter the result here	13	13
14	Enter here the smaller of line 2 or line 13	14	14
15	Multiply line 11 by 85% (0.85) and enter result here. If line 11 is zero, enter zero	15	15
16	Add lines 14 and 15; enter the result here	16	16
17	Multiply line 1 by 85% (0.85) and enter result here	17	17
18	Enter the smaller of line 16 or 17. This is your Montana taxable social security benefits	18	18
19	Enter the federal taxable amount of social security benefits that you reported on Form 2, line 20b	19	19
20a	If line 19 equals line 18, the amount of the federal taxable social security benefits that you reported on Form 2, line 20b is the same amount that is taxed by Montana. No adjustment is necessary.		
20b	If line 19 is less than line 18, enter the difference here and as a Montana addition on Form 2, Schedule I, line 5. This is the additional amount of your social security benefits that is taxed by Montana.	20b	20b
20c	If line 19 is greater than line 18, enter the difference here and as a Montana subtraction on Form 2, Schedule II, line 23. This is the amount of your social security benefits that is taxed by the federal government but not by Montana.	20c	20c

	Vo ples			201	7 Montana Indi	vidual	Income Tax	k Retu	rn		F	orm 2
	For t	he year Ja	n 1 – Dec 31	, 2017 or the tax y	vear beginning	D D 2	0 1 7 and	ending	MI	VI D D 2 0 Y	Y Y	
	If this is an	First	Name and I	nitial	Last Name			Social S	ecurity	Number	Dece	ased? Date of Death
amended return, check		ck									M	
	this box.	Spo	use's First Na	ame and Initial	Last Name			Spouse'	s Socia	al Security Number		ased? Date of Death
							0.1					1 D D 2 0 Y Y
		Mail	ing Address				City			State Zip	+4	
			1 Single)						NONTANA P		
			2 Marrie	ed filing jointly						Mon		File online at
	Filing Sta		3a Marrie	ed filing separate	ely on the same form						e	revenue.mt.gov
	Mark only box.	one	3b Marrie	ed filing separate	ely on separate forms							I
			3c Marrie	ed filing separate	ely and spouse not filing							
			4 Head	of household			Spouse's SSN (for lines 3	3b and 3c)				
	Residenc Status	У	5a Resid	ent full-year	Resident Part	-Year Req	uired Information					.,
	Mark only	one	5b Nonre	sident full-year	Date of char	nge M	MDDYY	YY		North Dakota (see instructi		
	box.		5c Resid	ent part-year	State moved to	S	State moved from			(
	F	First Nam	е		Last Name		Social Security Nur	mber		Relationship		Mark if Disabled
S												
Dependents												
ben												
ă												
										Column A (for single joint, separate, or he		Column B (for spouse
	6a X Y	′ourself	E e	5 or older	Blind	Enf	ter number marked.		6a	of household)		when filing separately
Exemptions		Spouse		5 or older	Blind		ter number marked.		6b			using filing status 3a)
mpt		•			more than 4 dependents				6c			
Exe				•	xemptions here				6d		_	
	ou /luu		•							deller If no onter		blauk
	7 14/				ough 38 corresponding	-				dollar. If no entry,		
	-		-		Form(s) W-2				7		00	00
					e B if required				8a		00	00
				not include on lir		00	· · ·		0		0.0	0.0
		•			dule B if required				9		00	00
					e and local income taxe				10		00	00
		•							11		00	00
me						NAICS:			12		00	00
lnco		-	. ,		edule D if required				13		00	00
eral					chedule 4797				14		00	00
Federal Income		distributio		15a	00	00	Taxable amount		5b		00	00
			annuities.	16a	00	00	Taxable amount		6b		00	00
			-		, S corporations, trusts.				17		00	00
			. ,		hedule F				18		00	00
									19		00	00
		-	/ benefits.	20a	00	00	Taxable amount		0b		00	00
		er income					Amount		21		00	00
	22 Add	the amou	nts in colum	nns A and B for	lines 7 thru 21. This is y	our total	income		22		00	00



	I	Form 2, Page 2 – 2017 Social Security Number:					Column A (for single, joint, separate, or head of household)	Column B (for spouse when filing separately using filing status 3a)
	23	Your total income from line 22				23	00	00
	24	Educator expenses (Caution – see instructions on page 6)				24	00	00
	25	Certain business expenses of reservist, etc. Include federal Form	12106 or 2	106-EZ		25	00	00
	26	Health savings account deduction. Include federal Form 8889				26	00	00
	27	Moving expenses. Include federal Form 3903				27	00	00
e	28	Deductible part of self-employment tax. Attach federal Schedule S	SE			28	00	00
Com	29	Self-employed SEP, SIMPLE, and qualified plans				29	00	00
ũ s	30	Self-employed health insurance deduction				30	0 0	00
Gross Income	31	Penalty on early withdrawal of savings				31	0 0	00
	32a	Alimony paid				32a	0 0	0 0
Federal Adjusted	32b	Recipient's SSN 32b						
al A	33	IRA deduction	33	0 0	0 0			
edel	34	Student loan interest deduction				34	0 0	00
-	35	Tuition and fees (Caution – see instructions on page 6)				35	0 0	00
	36	Domestic production activities deduction. Include federal Form 89	903			36	0 0	00
	37	Add lines 24 through 36 and enter the result here.	Federa	l write-ins		37	0 0	00
	38	Subtract line 37 from line 23 and enter the result here				38	00	00
	38a	Combine amounts on line 38 columns A and B and enter here. This	s is your f	ederal ad	justed gross i	ncome.	38a	00
a AG	39	Enter Montana additions to federal adjusted gross income from F line 16	39	00	00			
Montana AGI	40	Enter Montana subtractions from federal adjusted gross income f Schedule II, line 36	40	00	00			
<	41	Add lines 38 and 39; subtract line 40. This is your Montana adjus	ted gross i	ncome		41	0 0	00
Ые	42	Deductions Must mark one box. Standard Deduction (see Worksh	ieet V on p	age 46)				
ncor		Itemized Deductions (from Form	2, Schedu	le III, line	30)	42	00	00
axable income	43	Subtract line 42 from line 41 and enter the result here	43	00	00			
аха	44	Exemptions (All individuals are entitled to at least one exemption number of exemptions on line 6d and enter the result here	44	00	00			
	45	Subtract line 44 from line 43 and enter the result here. This is yo	our taxable	e income		45	00	00
ė	46	Tax from the tax table on page 7 or from Form 2, page 4. If line 4 enter zero	46	00	0.0			
ptur	47	2% capital gains tax credit				47	00	00
nd Keca	48	Subtract line 47 from line 46; enter the result here, but not less th This is your resident tax after capital gains tax credit	00	0.0				
lax, Nonretundable Credits and Recapture	48a	Nonresident, part-year resident tax after capital gains tax credit. Form 2, Schedule IV, line 25, but not less than zero				48a	00	0.0
	49	Tax on lump-sum distributions. Include federal Form 4972				49	00	00
ndat	50	Add lines 48 or 48a and 49 and enter the result here. This is you	50	00	00			
onretui	51	Enter the amount from Form 2, Schedule V, line 23, but do not er amount on line 50. This is your total nonrefundable credits				51	00	0.0
X, Z	52	Recapture taxes (see instructions on page 7)	Code		Code	52	00	00
	53	Add lines 50 and 52, then subtract the amount on line 51 and ent This is your 2017 tax liability.				53	00	0.0

Questions? Call us at (406) 444-6900 or TDD (406) 444-2830 for hearing impaired.

ē

1

ł



	Fo	m 2, Page 3 – 2017 Social Security Number:						
				Column A (for single, separate, or hea of household)		Column B (for spouse when filing separately using filing status 3a)		
	54	Your 2017 tax liability from line 53	54		00	00		
lits	55	Montana income tax withheld. Include federal Forms W-2 and 1099	55		00	00		
Crec	56	Montana mineral royalty tax withheld. Include federal Forms 1099-MISC and Montana Schedules K-1	56		00	00		
ble	57	Montana pass through entity withholding. Include Montana Schedules K-1	57		00	00 00		
epur	58	2017 estimated tax payments and amount applied from your 2016 return	58		00	00		
Refi	59	2017 extension payments	59		00	00		
and	60	Refundable credits from Form 2, Schedule V, line 27	60		00	00		
Payments and Refundable Credits	61	If filing an amended return: Payments made with original return	61		00	00		
ayme	62	If filing an amended return: Previous overpayment (see instructions on page 9)	62		00	00		
ä	63	Add lines 55 through 61. Subtract line 62, enter the result here. This is your total payments	63		00	00		
	64	If line 54 is greater than line 63, subtract line 63 from line 54. This is your tax due.			00	00		
	65	If line 63 is greater than line 54, subtract line 54 from line 63. This is your tax overpaid			00	00		
us	66	Interest on underpayment of estimated taxes (see instructions on page 10)			66	00		
Penalties, Interest and Contributions				were made using t				
ntrik		Late file penalty, late payment penalty and interest (see instructions on page 10)			67	00		
о q С		Other penalties (see instructions on page 11)			68	00		
it an	69	Total voluntary check-off contribution programs from lines 69a through 69d			69	00		
eres		69a Nongame Wildlife Program \$5 \$10 00		r amount				
s, Int		69b Child Abuse Prevention \$5 \$10 00		r amount				
altie		69c Agriculture Literacy in Montana Schools \$5 \$10 00 69d Montana Military Family Relief Fund \$5 \$10 00		r amount				
Pen		69d Montana Military Family Relief Fund \$5 \$10 00 Add lines 66 through 69 and enter the result. This is the sum of your total penalties, interest ar		r amount	70	0.0		
		If you have tax due (amount on line 64), add lines 64 and 70 OR, if you have a tax overpayment (a		10	00			
	11	and it is less than line 70, subtract line 65 from line 70. Enter the result here. If married filing separ						
Owe		amounts on lines 64 and 65, see instructions on page 12 This is the	e amo	unt you owe. ►	71	00		
You (Refu		Pay online at revenue.mt.gov. Or make checks payable to MONTANA DE	PARTI	MENT OF REVENU	IE.			
Amount You Owe or Your Refund	72	If you have a tax overpayment (amount on line 65) and it is greater than line 70, subtract line 70 from the result here. This is your overpayment .			72	00		
A o	73	Enter the amount from line 72 that you want applied to your 2018 estimated taxes			73	00		
	74	Subtract line 73 from line 72 and enter the result here	his is	your refund. ►	74	00		
	Υοι	ct Deposit 1. RTN# 2. ACCT# ur Refund 2. Kuring direct descriptions 0. Chr	-1					
		te 1, 2, 3 and 4 3. If using direct deposit, you are required to mark one box. Che ctions on page 12). 4. Is this refund going to an account that is located outside of the United State	cking	Savings		Yes No		
l Inder nei	naltios	of false swearing, I declare that I have examined this return, including accompanying schedules and statements, and to			haliaf it			
		aure is Required Date Daytime Telephone Number Spouse's			ociici, it	Date		
Х		X						
Paid P	repar	er's Signature Paid Preparer's PTIN/SSN	Fir	rm's FEIN	F	or Department Use Only		
Third F	Party	Designee Third Party Designee's Printed Name						
		to allow another person (such as a paid preparer) to eturn with us (see page 13)? Third Party Designee's Phone Number Yes No						



	Form 2, Page 4 – 2017 Social Security Number:			
	Schedule I – Montana Additions to Federal Adjusted Gross Income Enter your additions to federal adjusted gross income on the corresponding line. File Schedule I with your Montana Form 2.		Column A (for single, joint, separate, or head of household)	Column B (for spouse when filing separately using filing status 3a)
1	Interest and mutual fund dividends from state, county or municipal bonds from other states	1	00	00
2	Dividends not included in federal adjusted gross income	2	00	00
3	Recovery of federal income tax paid in 2016. Complete Worksheet II on page 44	3	00	00
4	Other recoveries of amounts deducted in earlier years that reduced Montana taxable income. Complete Worksheet IX (available at <i>revenue.mt.gov</i>)	4	00	00
5	Addition to federal taxable social security benefits. Complete Worksheet VIII on page 48	5	00	00
6	Sole proprietor's allocation of compensation to spouse	6	00	00
7	Medical care savings account nonqualified withdrawals	7	00	00
8	First-time home buyer savings account nonqualified withdrawals	8	00	00
9	Farm and ranch risk management account taxable distributions	9	0 0	00
10	Addition for dependent care assistance credit adjustment	10	00	00
11	Addition for smaller federal estate and trust taxable distributions	11	00	00
12	Federal net operating loss carryover reported on Form 2, line 21	12	00	00
13	Share of federal income taxes paid by your S corporation	13	00	00
14	Title plant depreciation and amortization	14	0 0	00
15	Other additions. Specify:	15	00	00
16	Add lines 1 through 15. Enter the total here and on Form 2, line 39. This is your total Montana additions to federal adjusted gross income.	16	00	00

	2017 Montana Individual Income Tax Table											
If Your Taxable Income Is More Than	But Not More Than	Multiply Your Taxable Income By	And Subtract	This Is Your Tax	If Your Taxable Income Is More Than	But Not More Than	Multiply Your Taxable Income By	And Subtract	This Is Your Tax			
\$0	\$2,900	1% (0.010)	\$0		\$10,600	\$13,600	5% (0.050)	\$266				
\$2,900	\$5,200	2% (0.020)	\$29		\$13,600	\$17,600	6% (0.060)	\$402				
\$5,200	\$7,900	3% (0.030)	\$81		More Than \$17,600		6.9% (0.069)	\$560				
\$7,900	\$10,600	4% (0.040)	\$160									

Taxable income \$6,800 X 3% (0.030) = \$204. For example:

\$204 minus \$81 = \$123 tax



	Form 2, Page 5 – 2017 Social Security Number:			
	Schedule II – Montana Subtractions from Federal Adjusted Gross Income Enter your subtractions from federal adjusted gross income on the corresponding line. File Schedule II with your Montana Form 2.		Column A (for single, joint, separate, or head of household)	Column B (for spouse when filing separately using filing status 3a)
1	Exempt interest and mutual fund dividends from federal bonds, notes and obligations	1	00	00
2	Exempt tribal income. Include Form ETM	2	00	00
3	Exempt unemployment compensation	3	00	00
4	Exempt workers' compensation benefits	4	00	00
5	Exempt capital gains and dividends from small business investment companies	5	00	00
6	State income tax refunds included on Form 2, line 10	6	00	00
7	Recoveries of amounts deducted in earlier years that did not reduce Montana income tax	7	00	00
8	Exempt military salary of residents on active duty	8	00	00
9	Exempt income of nonresident military servicepersons	9	00	00
10	Exempt life insurance premiums reimbursement for National Guard and Reservist	10	00	00
11	Partial pension and annuity income exemption. Report Tier II Railroad Retirement on line 24 below. Complete Worksheet IV on page 45	11	00	00
12	Partial interest exemption for taxpayers 65 and older	12	00	00
13	Partial retirement disability income exemption for taxpayers under age 65 (see instructions)	13	00	00
14	Exemption for certain taxed tips and gratuities	14	00	00
15	Exemption for certain income of child taxed to parent	15	00	00
16	Exemption for certain health insurance premiums taxed to employee	16	00	00
17	Exemption for student loan repayments taxed to health care professional	17	00	00
18	Exempt medical care savings account deposits and earnings. Include Form MSA	18	00	00
19	Exempt first-time home buyer savings account deposits and earnings. Include Form FTB	19	00	00
20	Exempt family education savings account deposits	20	00	00
21	Exempt Montana Achieving a Better Life Experience Act (ABLE) account deposits	21	00	00
22	Exempt farm and ranch risk management account deposits. Include Form FRM	22	00	00
23	Subtraction from federal taxable social security benefits/Tier I Railroad Retirement reported on Form 2, line 20b. Complete Worksheet VIII on page 48	23	00	0.0
24	Subtraction for federal taxable Tier II Railroad Retirement benefits reported on Form 2, line 16b	24	00	00
25	Passive loss adjustment	25	00	00
26	Capital loss adjustment	26	00	00
27	Subtraction of sole proprietor for allocation of compensation to spouse	27	00	00
28	Montana net operating loss carryover from Montana Form NOL (see instructions)	28	00	00
29	40% capital gain exclusion for pre-1987 installment sales. Complete Worksheet III on page 45	29	00	00
30	Subtraction for business-related expenses for purchasing recycled material. Include Form RCYL	30	00	00
31	Subtraction for sales of land to beginning farmers	31	00	00
32	Subtraction for larger federal estate and trust taxable distribution	32	00	00
33	Subtraction for wage deduction reduced by federal targeted jobs credit	33	00	00
34	Subtraction for certain gains recognized by liquidating corporation	34	00	00
35	Other subtractions. Specify:	35	00	00
36	Add lines 1 through 35. Enter the total here and on Form 2, line 40. This is your total Montana subtractions from federal adjusted gross income.	36	0.0	0.0



	Form 2, Page 6 – 2017 Social Security Nu	imber:					
	Schedule III – Montana I Enter your itemized deductions File Schedule III with you	on the corre	sponding line.		joint, s	nn A (for single, eparate, or head household)	Column B (for spouse when filing separately using filing status 3a)
1	Medical and dental expenses		00	00		·····,	, j j , , , , , , , , , , , , , , , , ,
2	Enter the amount from Form 2, line 41		00	00			
	Multiply line 2 by 7.5% (0.075). (see instructions on page 24)	3	00	00			
4	Subtract line 3 from line 1 and enter the result here, bu						
'	medical and dental expense subject to a percentag				4	00	00
5	Medical insurance premiums not deducted elsewhere	-	-		5	00	00
	Long-term care insurance premiums not deducted else	-				0.0	00
	nplete lines 7a through 7d reporting your total federal in					annot deduct vou	
	es paid on lines 7a through 7d.		,	g.			
	Federal income tax withheld in 2017	7a	00	00			
7b	Federal estimated tax payments paid in 2017	7b	00	00			
	2016 federal income taxes paid in 2017	7c	00	00			
	Other back year federal income taxes paid in 2017.						
	Include federal Form 1040 or 1040A	7d	00	00			
7e	Add lines 7a through 7d and enter the result here, but of household, or married filing separately; or \$10,000 i federal income tax deduction.	f filing a joint	return with your sp	oouse. This is your	7e	00	0.0
8	General state and local sales taxes paid in 2017 (Caut	tion – see ins	structions on page 2	25)	8	00	00
	Local income taxes paid in 2017 (see instructions on p					00	00
10	Real estate taxes paid in 2017				10	00	00
11	Personal property taxes paid in 2017 (see instructions	on page 25)			11	00	00
12	Other deductible taxes paid in 2017. List type and amo	ount:					
					12	00	00
13	Home mortgage interest and points. If paid to the pers name, social security number, and address.	on from who	m you bought the h	nouse, provide their			
					13	00	00
	Qualified mortgage insurance premiums (Caution - se		,		14	00	00
	Investment interest. Include federal Form 4952					00	00
	Charitable contributions made by cash or check during					00	00
	Charitable contributions made by other than cash or cl	•				00	00
	Charitable contribution carryover from the prior year					00	00
	Child and dependent care expenses. Include Montana				19	00	00
	Casualty or theft losses. Include federal Form 4684				20	00	00
	Unreimbursed employee business expenses. Include federal Form 2106 or 2106-EZ	21	00	00			
22	Other expenses. List type and amount:						
		22	00	00			
	Add lines 21 and 22	23	00	00			
	Enter the amount from Form 2, line 41	24	00	00			
	Multiply line 24 by 2% (0.02)	25	00	00			
	Subtract line 25 from line 23 and enter the result here,				26	00	00
	Political contributions (limited to \$100 per taxpayer)				27	00	00
28	Other miscellaneous deductions not subject to 2% of N	viontana AGI	. List type and amo	ount:	00		
					28	00	00
	Gambling losses allowed under federal law				29	00	00
30	Is the amount on Form 2, line 41 more than \$313,800 \$261,500 if filing single or \$156,900 if married filing se Worksheet VI-IDL. Otherwise, add lines 4 through 6, 7	parately? If	es, mark this box	and complete			
	here and on Form 2, line 42. This is your total itemiz				30	0 0	00



Column A (for single joint

Column B (for shouse when filing

Form 2, Page 7 - 2017

Social Security Number: Schedule IV – Nonresident/Part-Year Resident Tax

On lines 1 through 15, enter your Montana source income that is included in Montana adjusted gross income on Form 2, lines 7 through 21. Also include Montana source additions and subtractions from Schedules I and II.

	File Schedule IV	with your Montana	a Form 2.			separate, or head of household)	separately using filing status 3a)	
1	Montana wages, salaries, tips, etc				1	00	00	0
2	Montana interest				2	00	00	0
3	Montana ordinary dividends				3	0.0	00	0
4	Montana refunds, credits, or offsets of lo	ocal income taxes	4	00	00	0		
5	Montana alimony received				5	00	00	0
6	Montana business income or (loss)				6	00	00	0
7	Montana capital gain or (loss)				7	00	00	0
8	Other Montana gains or (losses)				8	00	00	0
9	Montana IRA distribution				9	00	00	0
10	Montana pensions and annuities				10	00	00	0
11	Montana rental real estate, royalties, pa	rtnerships, S corpo	rations, trust, etc.		11	00	00	0
12	Montana farm income or (loss)				12	00	00	0
13	Montana social security benefits				13	00	00	С
14	Any other Montana income (see instruct	tions)			14	00	00	С
15	Montana source additions to income rep net operating losses reported on Sched				15	0.0	0.0	D
16	Add lines 1 through 15 and enter the res	sult here. This is yo	our Montana sou	Irce income.	16	00	00	0
17	Enter the total of your federal income fro	om Form 2, line 22.			17	00	00	О
18	Enter your Montana additions from Forn	n 2, Schedule I, line	9 16		18	00	00	D
19	Enter your Montana subtractions from Form 2, Schedule II, line 36	9	00	00				
20	Enter your net operating losses from Form 2, Schedule II, line 28 2	0	00	00				
21	Subtract line 20 from line 19				21	00	00	С
22	Add lines 17 and 18, and subtract line 2	1. This is your tota	al income from a	Ill sources	22	00	00	С
23	Divide the amount on line 16 by the amo 6 decimal places and do not enter more		23	· .	· .			
24	Enter your resident tax after capital gain	is tax credit from Fc	orm 2, line 48		24	00	00	0
25	Multiply the tax on line 24 by the percen Form 2, line 48a. This is your nonresid tax credit	dent, part-year resi	ident tax after ca	apital gains	25	00	00	0

How do I determine what qualifies as my Montana source income when I am a nonresident of Montana?

In general, as a nonresident of Montana, your Montana source income is all the income that you receive for work that you perform in Montana, income that you receive from real or personal property located in Montana, and income that you receive from business conducted in Montana.

How do I determine my Montana source income when I am a part-year resident of Montana?

As a part-year resident, you are considered a resident for part of the year and a nonresident for the other part of the year.

In general, for the part of the year that you are a nonresident, your Montana source income is all the income that you receive for work that you perform in Montana, income that you receive from real or personal property that is located in Montana, and income that you receive from business conducted in Montana.

For the part of the year that you are a resident, all of your income that you receive, no matter where you earn it, is Montana source income.

Where can I find additional information on what is included in my Montana source income?

For additional information and a line-by-line description of what Montana source income is, refer to Form 2, Schedule IV instructions beginning on page 27.



	Form 2, Page 8 – 2017 Social Security Number:			
	Schedule V – Montana Tax Credits Enter your Montana tax credits on the corresponding line. File Schedule V with your Montana Form 2.		Column A (for single, joint, separate, or head of household)	Column B (for spouse when filing separately using filing status 3a)
Non	refundable credits that are single-year credits and HAVE NO carryover provision			
1	Credit for an income tax liability paid to another state or country from Form 2, Schedule VI, line 10	1	00	00
2	College contribution credit. Include Form CC		00	00
3	Qualified endowment credit. Include Form QEC		00	00
4	Energy conservation installation credit. Include Form ENRG-C		00	00
5	Alternative fuel credit. Include Form AFCR		0.0	00
6	Health insurance for uninsured Montanans credit. Include Form HI		00	00
7	Elderly care credit. Include Form ECC	7	00	00
8	Recycle credit. Include Form RCYL	8	00	00
9	Innovative educational program credit		00	00
10	Student scholarship organization credit	10	00	00
NO	refundable credits that HAVE a carryover provision Biodiesel blending and storage credit. Include Form BBSC	11	00	0.0
			00	00
12	Contractor's gross receipts tax credit. If multiple CGR accounts, mark here.			
	CGR Account ID: – C G R	12	00	00
13	Geothermal systems credit. Include Form ENRG-A	13	00	00
14a	Alternative energy systems credit. Recognized nonfossil form of energy generation. Include Form ENRG-B	14a	00	00
14b	Alternative energy systems credit. Low emission wood or biomass combustion device. Include Form ENRG-B	14b	00	00
15	Alternative energy production credit. Include Form AEPC	15	00	00
16	Dependent care assistance credit. Include Form DCAC	16	00	00
17	Historic property preservation credit. Include federal Form 3468	17	00	00
18	Infrastructure users fee credit. Include Form IUFC	18	0 0	00
19	Empowerment zone credit	19	00	00
20	Increasing research activities credit. Include a detailed schedule of the credit carryforward	20	00	00
21	Mineral and coal exploration incentive credit. Include Form MINE-CRED	21	0 0	00
22	Adoption credit. Include federal Form 8839	22	00	00
23	Add lines 1 through 22 and enter the result here and on Form 2, line 51. This is your total nonrefundable credits.	23	00	00
Refu	Indable credits			
24	Elderly homeowner/renter credit. Include Form 2EC	24	00	00
25	Emergency lodging credit. Include Form ELC	25	00	00
26	Unlocking public lands credit	26	00	00
27	Add lines 24 through 26 and enter the result here and on Form 2, line 60. This is your total refundable credits.	27	00	00

Montana Tax Credits

We have listed the 25 Montana tax credits available to you under three categories. With the exception of the capital gains tax credit, which you must apply before any other credit, you are not required to apply any of these 25 tax credits against your income tax liability in any particular order. For more information about these tax credits, see the instructions on page 31.



 2 Enter all income sourced and taxable to the other state or country. Indicate state's abbreviation. 3 Enter your income sourced and taxable to Montana. If a full-year resident, enter the amount from Form 2, line 41. If a part-year resident, enter the amount from Schedule IV, line 16		Form 2, Page 9 – 2017 Social Security Number:			
Indicate residency status from Porm 2, file Schedule VI with your Montana Form 2. Pair-year Pair-year		Schedule VI – Credit for an Income Tax Liability Paid to Another State or Country			
Montana adjusted gross income. If a full-year resident, this is the amount included in the total on Form 2, line 41. If a part-year resident, this is the amount included in the total on Schedule IV, line 16				joint, separate, or head	when filing separately
3 Enter your income sourced and taxable to Montana. If a full-year resident, enter the amount from Form 2, line 41. If a part-year resident, enter the amount from Schedule IV, line 16	1	Montana adjusted gross income. If a full-year resident, this is the amount included in the total on Form 2,	1	0.0	00
3 Enter your income sourced and taxable to Montana. If a full-year resident, enter the amount from Form 2, line 41. If a part-year resident, enter the amount from Schedule IV, line 16	2	Enter all income sourced and taxable to the other state or country. Indicate state's abbreviation.			
line 41. If a part-year resident, enter the amount from Schedule IV, line 16			2	00	00
 5 Enter your Montana tax liability. If a full-year resident, enter the amount from Form 2, line 48. If a part-year resident, enter the amount from Form 2, line 48a	3		3	00	00
year resident, enter the amount from Form 2, line 48a	4	Enter your total income tax liability paid to the other state or country (see instructions on page 36)	4	00	00
 7 Multiply line 4 by line 6 and enter the result here (when calculating a credit for taxes paid to another country see instructions)	5		5	00	0 0
country see instructions) 7 00 00 8 Divide line 1 by line 3. Enter the percentage here, but not more than 100% 8 1 % 1 % 9 Multiply line 5 by line 8 and enter the result here 9 00 00 00 10 Enter here and on Form 2, Schedule V, line 1 the smaller of the amounts reported on lines 4, 7 or 9 1 1 1	6	Divide line 1 by line 2. Enter the percentage here, but not more than 100%	6	. %	. %
9 Multiply line 5 by line 8 and enter the result here 9 00 00 10 Enter here and on Form 2, Schedule V, line 1 the smaller of the amounts reported on lines 4, 7 or 9 0 0	7		7	00	0 0
10 Enter here and on Form 2, Schedule V, line 1 the smaller of the amounts reported on lines 4, 7 or 9	8	Divide line 1 by line 3. Enter the percentage here, but not more than 100%	8	. %	. %
	9	Multiply line 5 by line 8 and enter the result here	9	00	0 0
	10		10	00	0 0

 You are not entitled to a Montana tax credit for taxes paid to a foreign country to the extent you claimed these taxes as a foreign tax credit on your federal income tax return.

- If you claim this credit for an income tax paid by your S corporation or partnership, see the instructions for Form 2, Schedule VI, on page 36.
- · Your credit is limited to a tax liability paid on income that is also taxed by Montana.
- Your income tax paid includes your share of any excise or franchise taxes paid by your S corporation or partnership if they are imposed on the entity itself and measured by the entity's net income.
- This is a nonrefundable credit and cannot reduce your Montana tax liability below zero.
- This is a nonrefundable single-year credit. No unused credit amount can be carried forward.
- You need to complete a separate Schedule VI for each state or country to which you have paid an income tax liability. You cannot combine payments on one schedule.
- If you are a part-year resident, you need to allocate your income on Form 2, Schedule IV before completing Form 2, Schedule VI.



Form 2, Page 10 – 2017 Social Security Number:



Schedule VIII – Special Transactions, NOL Election and Amended Return Information File Schedule VIII with your Montana Form 2.

Part I. Reporting of Special Transactions

Com indic	plete this part only if you and/or your spouse filed any of the federal income tax forms described below. Mark the appropriate box ating which forms you filed with the Internal Revenue Service (IRS) for this tax year. If your answer is "Yes" to one or more of these s, you need to include a complete copy of your federal income tax return Form 1040.	Mark "Yes" if you filed any of the following forms with the Internal Revenue Service.
1	I filed federal Form 8824 – Like-Kind Exchanges with the IRS	1 Yes
	NOTE: Mark "Yes" if your like-kind exchange includes Montana property. Nonresidents do not have to report a like-kind exchange if the properties involved do not include Montana property. Use Form 8824 to report each exchange of business or investment property for property of a like kind.	
2	I filed federal Form 8865 – Return of U.S. Persons With Respect to Certain Foreign Partnerships with the IRS	2 Yes
	Use Form 8865 to report the information required under 26 USC 6038 (reporting with respect to controlled foreign partnerships), section 6038B (reporting of transfers to foreign partnerships), or section 6046A (reporting of acquisitions, dispositions and changes in foreign partnership interest).	
3	I filed federal Form 8886 - Reportable Transaction Disclosure Statement with the IRS	3 Yes
	Use Form 8886 to disclose information for each reportable transaction in which you participated.	
	Check here if you elect to forgo the carryback of a 2017 NOL. You have to make this election by the due date (including extension) income tax return. If you forgo the carryback of a 2017 NOL, report the amount from Montana Form NOL, Schedule A, line 25 on the 2018 Form 2, Schedule II	e appropriate line on
Par	t III. Amended Return. Check the appropriate box(es). a. NOL carryback	
	b. Federal audit	
	c. Amended federal return	
	d. Filing status	
	e. Other	

In the table below, indicate the line references for which you are reporting a change and explain in detail the reason(s) for the change.

Form or Schedule	Line or Box Number	Reason(s) for Change



enter the second	File online at revenue.mt.gov
* / /	

2017 Montana Elderly Homeowner/Renter Credit File alone or with your Form 2. You can file electronically for free at *revenue.mt.gov.*

Form 2EC

(and a	First Name and	l Initial	Last Name		Social Security Number	Dece	ased? Da	ite of D	eath	
						MN	DD	20	Y	Y
Mark t	his Spouse's First	Name and Initial	Last Name		Spouse's Social Security N	lumber Dece	ased? Da	ate of D	eath	
box if this is	an					MN		20	Y	Y
amen	Marilia a Astalaa a	S		City	Sta	te Zip+4				
form.										
Part I	- Qualifications (Yo	ou must answer "Yes	" to each of the f	ollowing four statemen	ts to qualify for this cr	edit.)				
	I was age 62 or old	er as of December 31	, 2017				Yes		No	
	I occupied a Monta	na residence as an ov	ner or renter for a	a total of six months or m	ore during 2017		Yes		No	
	I resided in Montan	a for nine months or n	nore during 2017				Yes		No	
	My gross househol	d income was less tha	n \$45,000 in 2017	(see instructions)			Yes		No	
Part II	- Net Household In	ncome								
1.	Enter your total gro	ss household income	(see worksheet or	n page 2EC-2 of the instr	uctions)	1.				00
2.	Your standard exclu	usion is entered here f	or you			2.		6	300	00
3.	Subtract line 2 from	line 1 and enter the r	esult here, but not	less than zero		3.				00
4.	Enter your multiplie	r rate from the Househ	old Income Reduct	tion Table on page 2EC-2	of the instructions	4.				
					me		•			00
			-							00
Part II		tion. Enter physical a	iddress of Monta	na residence (if differe	nt than mailing address	s) in the box	s belov	v.		
	Address				City					
		•	•	•	e acre in 2017	6.			_	00
7.				ence7.		00				
8.		. ,								00
9.	Add lines 6 and 8; e	enter the result				9.				00
10.										00
										00
12.				•	ons that corresponds to y]	
13.	Multiply line 11 by t	he percentage reporte	d on line 12. This	is your elderly homeov	wner/renter credit.	▶ 13.				00
16.6						Mail your co	•			
	•			le V, line 24. Include Forr ne for free at <i>revenue.mt.g</i>		Montana De PO Box 657 Helena, MT	7		eveni Seni	ue I
	Direct Deposit Your Refund plete 1, 2, 3 and 4.	1. RTN#		2. ACCT#	Chooking	Sovinc				
	e instructions on	3. If using direct dep			Checking	Saving				
	page 2EC-3.		-		e United States or its ter		Ye			١o
knowle	edge and belief, it is t	rue, correct and comple	ete.		nying schedules and state	ments, and to	the best			
Your S	ignature is Required		Date Daytir	ne Telephone Number	Spouse's Signature				Date	
X					X					
Paid P	reparer's Signature		Paid	Preparer's PTIN/SSN	Firm's FEIN		For Depa	rtment L	Jse Oi	nly
Third 5	Party Designee		Third Part	y Designee's Printed Name						
		er person (such as a paic								
	rer) to discuss this retu		Third Party Designee's Phone Number							
	Yes	No								



INSTRUCTIONS FOR ELDERLY HOMEOWNER/RENTER CREDIT FORM 2EC

The Montana Elderly Homeowner/Renter Credit is a property tax relief program that provides a refundable tax credit of up to \$1,000. To claim this credit, you must live in a household where the total income of **all household members** is less than \$45,000 for that year, be 62 or older, have lived in Montana for more than nine months during the tax year, and occupied a Montana residence as a renter, owner or lessee for a total of six months or more during the year.

The total amount of income from all household members used to determine your eligibility is called "gross household income." Gross household income does not always equal the taxable income that individuals report on their Montana income tax return. It also includes income that is normally not taxable. Part II of these instructions provides a list of the income that must be included in gross household income.

You can claim this credit directly on this return if you are not required to file a Montana individual income tax return (Form 2). If you are required to file Form 2, you must provide names, addresses and social security numbers on the Form 2EC that you include with Form 2.

If either spouse died during the claim year, enter the date of death in the appropriate box. If filing an individual tax return is not required and this claim is for either a deceased individual or a married couple who are both deceased, please include federal Form 1310.

PART I - QUALIFICATIONS

You need to answer "Yes" to all four statements before you apply. Any "No" answer means you are not eligible for the credit.

Even though you may be eligible for the credit after completing Parts II and III of this form, you still may not be entitled to receive any credit. Note that only one claim is allowed per household and that married taxpayers who are living apart may qualify for only one credit per year.

Age 62 Test. If you were 62 or older as of December 31, 2017, you can answer "Yes" to this statement. If you are married and both spouses own or rent your residence, only one of you has to meet the age requirement.

Six-Month Test. You can answer "Yes" to this question as long as you have occupied one or more residences as an owner and/or renter for six months or more during the year.

Nine-Month Test. You must have lived in Montana for nine months or more during the year to answer "Yes." If you are the personal representative of the estate of an eligible individual who died during the year, you cannot claim this credit if that individual died before October 1, 2017. If you are married filing this claim with your spouse and if your spouse, who would have been the only eligible individual, dies before October 1, 2017, you are not eligible for this credit. You are eligible only if, as a surviving spouse, you are

age 62 or older and you can continue to answer "Yes" to the other statements.

Gross Household Income. If your gross household income was less than \$45,000, you can answer "Yes." Your gross household income includes all income received by all individuals in the household. Use the worksheet on page 2EC-2 to calculate your Gross Household Income.

PART II - NET HOUSEHOLD INCOME

Enter your gross household income on line 1. This is all the income received, taxable and nontaxable, by all individuals who live in your household. This includes, but is not limited to, the income of adult children and unrelated individuals living in your household. In addition to federal adjusted gross income, the following are examples of items that **are included** in gross household income:

- Pension and annuity income (this includes railroad retirement)
- Disability benefits including, but not limited to, veteran's disability, SSI payments and workers' compensation
- Any capital gains that you excluded from your Montana adjusted gross income, such as the gain from the sale of your primary residence
- Alimony and support payments
- Nontaxable strike benefits
- Cash, public assistance and relief Do not include LIEAP (Low Income Energy Assistance Program) or SNAP (Supplemental Nutrition Assistance Program, formerly known as the Food Stamp Program)
- Interest on federal, state, county and municipal bonds
- All social security payments except those paid directly to a nursing home
- Elderly homeowner/renter credit allowed or other federal or state refundable credits
- · Long term care insurance benefits

You may have a basis (the amount you invested) in some items above. If applicable, you may reduce the amount received as an item of income by your basis in that item. For example, if you paid \$50,000 for the ownership of a primary residence, \$50,000 is your basis. If you sell that residence for \$80,000, your gross household income only includes the gain of \$30,000 (\$80,000 sales price minus \$50,000 basis).

If you received pension or annuity income or a distribution from a traditional IRA, include the federally taxable amount as shown on your Form 1099.

Do not reduce your gross household income by any losses that you included in your federal adjusted gross income.

The following Gross Household Income Worksheet can be used to help you calculate your gross household income.

	Gross Household Income Worksheet		
	Income Source (taxable and nontaxable)	Amount	
1.	Wages, salaries, bonuses, tips, etc.		
2.	Business, partnership, rent, royalties (do not include losses).		
3.	Dividends, interest (including interest from federal, state, county and municipal bonds) and capital gains (do not include capital losses).		
4.	Any federal or state refundable credits including the 2EC credit.		
5.	Alimony, cash public assistance, unemployment.		
6.	Pension, annuities, IRA distributions, benefits from railroad retirement, public employee's retirement, veteran's disability and social security (do not include social security income paid directly to a nursing home).		
7.	Income from any source or other household members not included above		
8.	Add lines 1 through 7; enter the total here and on Form 2EC, line 1. This is your gross household income.		

Line 4 – Household Income Reduction Table

If your household income on line 3 is:		
At least	But not more than	Your multiplier is
\$0	\$1,999	0.000
\$2,000	\$2,999	0.006
\$3,000	\$3,999	0.016
\$4,000	\$4,999	0.024
\$5,000	\$5,999	0.028
\$6,000	\$6,999	0.032
\$7,000	\$7,999	0.035
\$8,000	\$8,999	0.039
\$9,000	\$9,999	0.042
\$10,000	\$10,999	0.045
\$11,000	\$11,999	0.048
\$12,000 and g	0.050	

PART III – CREDIT COMPUTATION

Enter the physical address of the residence you are basing your claim on if it is different than the mailing address shown on this form or your Form 2. If you had multiple residences during the year, enter the address of the one you occupied the longest. You need to include a copy of your 2017 property tax bill and/or your signed rent receipts when you file Form 2EC. If you are unable to get signed rent receipts, a statement detailing the rent paid during the year signed by your landlord is an acceptable substitute. If you are filing electronically, you do not need to send us your property tax bill or rent receipts. When you file electronically, you represent that you have completed Form 2EC, retained the required documents in your tax records and will provide those documents to us upon request.

Line 6 – Property Tax Billed

Report the amount of taxes, special assessment and fees that were billed on the property tax statement. Do not report the amount of property tax you actually paid.

You are allowed only the property tax billed on your primary residence and up to one acre of land that is associated with this residence. If the one-acre farmstead or primary acre is not separately identified on your tax bill and if your ownership is less than 20 acres, your property tax to be used in the credit calculation is the larger of: total amount of property tax billed multiplied by 80%, or total amount of property tax billed divided by the total acreage.

If your property tax bill is on property that you held in a revocable trust and if you are the grantor(s) and trustee(s) of that property, you can qualify for this credit. If your property taxes are billed to your living trust or life estate, you can qualify for this credit. If the property occupied by you is in a name other than your own, the property taxes billed for that property can qualify as rent only.

Line 7 – Rent Equivalent Paid

Your rent is only the amount of money that you paid to occupy your home. If you live in a health care, long-term care, personal care or residential care facility, the rent allowed is the actual out-of-pocket rent that you paid, excluding services provided by staff, that is board expenses such as meals, housekeeping, transportation and medical or paramedical expenses such as nursing care, assisted living care and memory care. The out-of-pocket rent can be determined using a facility statement providing the breakdown between rent and these amenities, or by deducting from your total payments some proportional amount representing board and/or care as follows.

1.	Total payment to the facility	
2.	Multiply 1 by 20% if you received board services on a continuous basis (meal, housekeeping, laun- dry, transportation, entertainment)	
3.	Multiply line 1 by 30% if you received care on a continuous basis (nursing care, assisted living care, memory care)	
4.	Out-of-Pocket Rent, deduct lines 2 and 3 from line 1	

If you wish to claim the credit for a previous tax year still open and you were living in a long term care facility, you must use the rules that applied during these years. Refer to the instructions of each tax year.

Do not use rent you pay for an apartment or a facility that is exempt from property tax because the credit is not allowed in these situations. Verify with your landlord or facility that the property is subject to property taxes beyond assessments such as sewer and garbage fees. You may also contact us for assistance in determining if the property is exempt from property tax. Items that also should not be included as rent equivalent paid on line 7 are as follows (this list is not all inclusive):

Page 2EC-3

- · Mortgage payments, including mortgage interests
- Nursing home costs that are paid directly from social security to the facility
- Rent paid for you by a rental assistance program (this amount should also not be included in your gross household income)

Line 12 – Credit Multiplier Table

If the amount on line 1 is:	Enter this figure on line 12:	
Less than \$35,000	1.00 (100%)	
\$35,000 to \$37,500	0.40 (40%)	
\$37,501 to \$40,000	0.30 (30%)	
\$40,001 to \$42,500	0.20 (20%)	
\$42,501 to \$44,999	0.10 (10%)	
\$45,000 and greater	0.00 (0%)	

SIGN AND FILE YOUR RETURN

Direct Deposit

If you would like to use direct deposit, enter your financial institution's routing number (RTN#) and your account number (ACCT#) in the space provided. Your routing number will be nine digits and your account can be up to 17 characters, including numbers and letters. Mark whether your account is a checking or savings account and if your refund will go to a bank outside of the United States and its territories.

If your financial institution does not accept the direct deposit or if the direct deposit information that you provided is incomplete, we will mail you a refund check.

Sign Your Credit Claim

This form is not considered a valid claim unless you sign it. If you are filing a joint claim, your spouse must also sign. If you have someone prepare your Form 2EC, you are still responsible for the correctness of the claim.

Electronic Signatures

If you are filing your claim electronically, you are not required to actually sign your claim. The act of filing your claim electronically signifies your declaration, under the penalty of false swearing, that you are the taxpayer identified in the claim and that the information in the claim is true, correct and complete.

Filing electronically, with this declaration, is your signature.

Daytime Phone Number

Providing your daytime phone number may help speed the processing of your claim. We may have questions about items on this form. Your answer may allow processing your claim without mailing you a letter. If you are filing a joint claim, you can enter either your or your spouse's daytime phone number.

Paid Preparer

Anyone you pay to prepare your claim must sign it and include his or her Preparer Tax Identification Number (PTIN) in the space provided. Preparers should have a PTIN, but the preparer's Social Security Number (SSN) may be used when the paid preparer does not have a PTIN. The paid preparer must also include his or her firm's Federal Employer Identification Number (FEIN), if applicable. The preparer must give you a copy of this form for your records. Someone who prepares your claim but does not charge you should not sign your claim.

Third Party Designee

If you want to allow your preparer, a friend, a family member or any other person you choose to discuss your 2017 Form 2EC with the department, mark the "Yes" box in the bottom of the signature block. You must also enter the designee's printed name and phone number. If you do not complete this section in its entirety, we cannot discuss your claim with a third party.

If you mark the "Yes" box, you, and your spouse if filing a joint claim, are authorizing the department to call the designee to answer any questions that may come up during the processing of your claim. You are also authorizing the designee to:

- Give the department any information that is missing from your claim;
- Call the department for information about the processing of your claim or the status of your refund;
- Receive copies of notices or transcripts related to your claim, upon request; and
- Respond to notices from the department about math errors, offsets and claim preparation.

You are not authorizing the designee to discuss any other tax year, receive any refund check, bind you to anything or otherwise represent you before the department. If you want to expand the designee's authorization, please view information about granting someone power of attorney at *revenue.mt.gov*.

The authorization automatically ends no later than the due date (without regard to extensions) for filing your 2018 return. This is April 15, 2019, for most people.

File Your Form 2EC

File Form 2EC with your Form 2, or alone if you are not required to file a Montana tax return, through our website. For further information on filing Form 2EC electronically, visit our website at *revenue.mt.gov*.

If you choose not to file electronically and you are not required to file Montana Form 2, mail your Form 2EC to:

Montana Department of Revenue PO Box 6577 Helena, MT 59604-6577

How can I find out more about this credit or other tax matters, such as property tax relief?

Call us at (406) 444-6900 or visit our website at *revenue.mt.gov*.

Individual Income Tax Forms Available Upon Request

These forms are available on our website at *revenue.mt.gov*. You can also request forms by calling us at (406) 444-6900.

Form Name	Description	Form Name	Description
2EZ Booklet	2017 Individual Income Tax Form 2EZ with Instructions	ETM	-
2 Booklet	2017 Individual Income Tax Form 2 with Instructions	FRM	Farm and Ranch Risk Management Account
2EC	Montana Elderly Homeowner/Renter Credit	FTB	First-Time Home Buyer Savings Account
2441-M	Child and Dependent Care Expense Deduction	HI	Health Insurance for Uninsured Montanans Credit
AEPC	Alternative Energy Production Credit	IUFC	Infrastructure User Fee Credit
AFCR	Alternative Fuel Credit	MHPE	Mobile Home Park Exclusion
BBSC CC	Biodiesel Blending and Storage Credit College Contribution Credit	MINE-CRED	Mineral and Coal Exploration Incentive Credit
DCAC	Dependent Care Assistance Credit	MSA	Medical Care Savings Account
ECC	Elderly Care Credit Emergency Lodging Credit	MT-R	Reciprocity Exemption from Withholding (For North Dakota residents who work in Montana)
	Geothermal Systems Credit Alternative Energy Systems Credit Energy Conservation Installation	NOL	Montana Net Operating Loss Worksheet (1999 and subsequent years)
	Credit	QEC	Qualified Endowment Credit
ESA		RCYL	Recycle Credit
EST-I	Estimated Tax	VT	Deduction
ESW		Worksheet IX	Tax Benefit Rule for Recoveries of Itemized Deductions

Important Numbers

Tax Questions and Assistance(406) 444-6900
Forms Request(406) 444-6900
For the Hearing Impaired(406) 444-2830
Fax(406) 444-7723

No Return

Filing Checklist

If you e-file your return, be sure to:

- □ Receive confirmation that your return was accepted by the Montana Department of Revenue.
- □ If you have tax due, e-pay or mail a check by April 17, 2018.
- □ Keep a copy of your return with all schedules, worksheets, receipts and other supporting documents.

If you file your return by mail, be sure to:

- □ Sign the return. If you are married filing jointly or married filing separately on the same form, your spouse must also sign the return.
- Sign your check or money order if you have included a payment. Do not send cash.
- □ Include all W-2s and any 1099s reporting Montana withholding that you were issued for 2017.

- □ Include all schedules that support figures on your return. Do not include worksheets or blank schedules.
- □ If you are a nonresident or part-year resident, include your entire federal return.
- □ Keep a copy of your return with all schedules, worksheets, receipts and other supporting documents.
- □ Mail your return to the correct address.

If you have a refund or no payment due: Montana Department of Revenue PO Box 6577 Helena, MT 59604-6577

If you are sending a payment and voucher:

Montana Department of Revenue PO Box 6308 Helena, MT 59604-6308

Where's My Refund?



revenue.mt.gov

Click on the Where's My Refund link.

