

Providers-Common Metrc Errors:

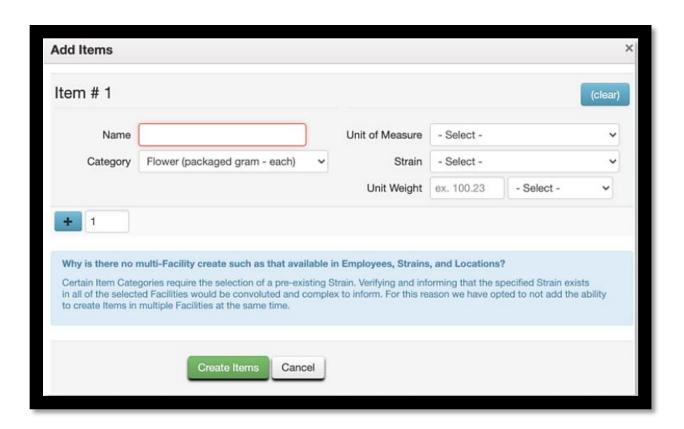


As a licensed provider, you can avoid these common Metrc mistakes.

This guide has been created by the Montana Cannabis Control Division (the Department) to address the commons issues/errors that providers are currently making with respect to their Metrc account.

Addressing these issues in a proactive manner can assist in with time, effort, and finances for providers with respect to these errors.

#1- Creating the wrong product item name or category:



- o There are certain **Item Categories** that require the provider to select a preexisting strain and enter relevant information.
- o It is strongly recommended to use proper naming conventions at the very beginning stages.
- Remain consistent with these naming conventions to avoid confusion and disruption of business operations.

Example of an Organized Naming Convention			
[BRAND NAME]	[ITEM CATEGORY]	[UNIT WEIGHT/VOLUME]	[STRAIN]
Smith Farms	Flower	3.5 g	Wedding Cake

#2- Forgetting to order Metrc tags:



o Every provider requires a certain type(s) of Metrc tag to operate. Providers should ensure they always have a sufficient supply of tags.

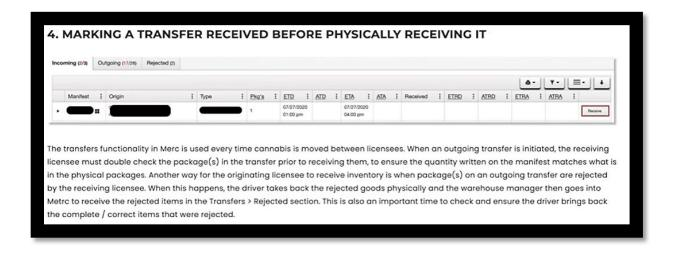
NOTE: When Metrc tags arrive, be sure to mark them as received in Metrc.

#3- Voiding an outgoing transfer after it has left its departure location:



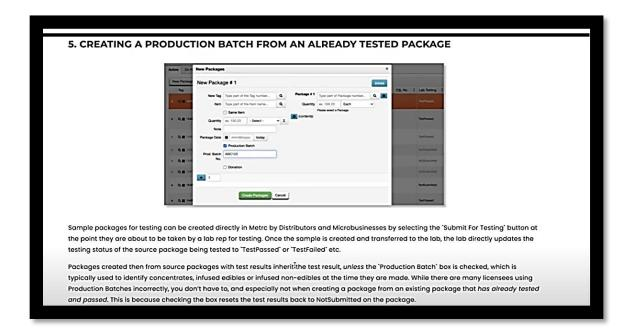
- o Providers may create transfers **up to 24 hours** before the time of actual departure.
- Voiding an outgoing transfer after it has left its departure location results in its cancellation. All the associated packages are then returned to the originating provider's inventory.
- Voiding an outgoing transfer after it has left its departure location may result in the provider being issued a deficiency. Per <u>Montana Administrative Rule</u> <u>42.39.413 (5):</u> the transport manifest may not be voided or changed after leaving the departure location.

#4- Marking that a transfer has been received before physically receiving it:



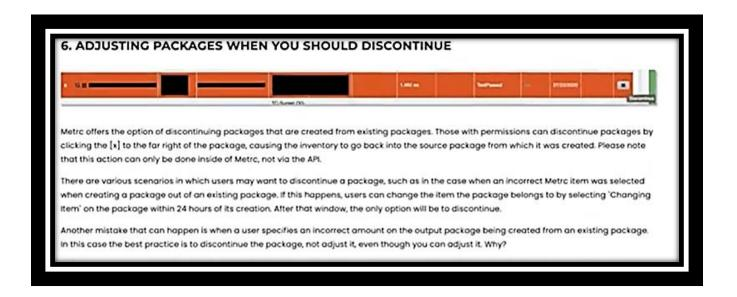
- o It is ill-advised to accept a transfer before ensuring the manifest matches what is in the physical packages as there could be missing and/or damaged product(s).
- Providers should confirm/account for all inventory in the transfer **before** accepting it and entering it into their Metrc.
- o If the inventory's contents do not match the manifest, the provider may **reject** all of the inventory contained in the manifest or a portion of the inventory.

#5- Creating a production batch from an already tested package:



- Sample packages are created directly in Metrc. Providers will select this by choosing the **Submit for Testing** button at the times the samples are going to be received by a licensed testing lab for testing.
- o Packages that are then created from the **Source Package** with test results inherit the test result unless the **Production Batch** box is checked.
- Checking the **Production Batch** box on an existing package that has already been tested and passed will reset the test results back to **Not Submitted** on the package.
- o If a provider makes this error: **Discontinue** the package, and then create it again.

#6- Adjusting packages when the package should be discontinued:



There are diverse scenarios where a provider may wish to discontinue a package.
Users can change the item the package belongs to by selecting **Changing Item** on the package within 24 hours of its creation.

NOTE: If a provider adjusts their packages too often, Metrc does note this on the account. The Department has access to these reports and may violate the provider accordingly.

By addressing these common mistakes, a provider can save time, effort, and money in the execution of their business operations.

Sources:

- o <u>ARM 42.39.314 (5): TRANSPORTATION OF MARIJUANA AND MARIJUANA PRODUCTS; MARIJUANA TRANSPORTER LICENSES</u>
- o METRC-7 COMMON MISTAKES TO AVOID